

Match No. 74

Pontevedra / Vigo (Spain)

Placement Match 17-18



Match Team Statistics

Japan 22 - 23 Bahrain

. (12 - 12) (10 - 11)

25.7.2019. 12:00 Attendance: 85 As Travesas Sports Hall

Referees: Davor Loncar (CRO) / Zoran Loncar (CRO)

Japan

Players					Goa	ls / sh	ots						ttacl				Def.			nal			TP
# Surname and name	S	Tot.	%	9m	6m	Wing	7m	FB	Brk.	LD	As.	PC	E7	E2	TF	St.	C7	Blk	YC	2m	R	В	IP
1 HIRAO Katsuki																							0:32
2 TAKANO Sota		0/1	0		0/1								1		1		4						55:54
3 SUEOKA Takumi	S	6/6	100	2/2					4/4		1				4								52:04
6 HATTORI Masanari		6/10	60	6/10											2					1			33:22
7 TOKUDA Rennesuke	S	4/7	57	3/5					1/2			2		1	3								50:30
11 FUJITA Ryuga		1/1	100			1/1									2								14:30
13 YANO Seito	S	1/2	50			0/1		1/1								1		1					59:27
15 SAKURAI Tomoya		0/1	0			0/1						1											42:37
16 NAKAMURA Hikaru	S																						51:17
21 NAKAMURA Tsubasa															1								1:24
22 TAKAHASHI Kai	S																						2:29
25 KAWASAKI Shun	S	3/4	75	3/4																			13:08
27 OSUGI Takumi																	2			2			34:58
29 ISODA Kenta																							7:41
31 AO Masatoshi																							
32 TSUYUKI Ryo	S	1/1	100				1/1																0:07
Team / bench																			1				
UKUPNO		22/33	67	14/21	0/1	1/3	1/1	1/1	5/6	0/0	1	3	1	1	13	1	6	1	1	3	0	0	

Goalkeepers				Sa	aves / s	hots			
#. Surname and name	Tot.	%	9m	6m	Wing	7m	FB	Brk.	LD
1 HIRAO Katsuki	0/1	0				0/1			
16 NAKAMURA Hikaru	9/27	33	5/11	1/1	3/6	0/1	0/1	0/6	0/1
22 TAKAHASHI Kai	0/4	0				0/4			
TOTAL	9/32	28	5/11	1/1	3/6	0/6	0/1	0/6	0/1
Coach Akira Yoshimura									

Coach: Akira Yoshimura

Number of attacks: 44, Efficiency: 50%, Average Duration: 38.6 seconds

Attack by type of defense

	Shots	9m	6m	Wing	TF	E7	E2
On def. 6-0	19/30	14/21	0/1	1/3	13	1	1
On def. 5-1	1/1	0/0	0/0	0/0	0	0	0
Fastbreak	1/1				0	0	0

Attack with goalkeeper out

		Atta	ick		R	eactio	n
	Att.	Eff.	Shots	TF	FB	LD	Tot.
GK out (7 on 6)	1	100%	1/1	0	0/0	0/0	0/0
GK in	43	49%	21/32	13	1/1	1/2	2/3

GK out attack is counted if one part or whole attack was GK out Attack with plaver superiority/minority

, and on man play		P	,		- ,		
		Atta	ack		R	eactio	n
	Att.	Eff.	Shots	TF	FB	LD	Tot.
Superiority +1	2	50%	1/2	0	0/0	0/0	0/0
Normal	32	41%	13/22	11	0/0	1/1	1/1
Minority -1	7	71%	5/6	2	1/1	0/1	1/2

Player superiority counted at the end of attack (in case it changes during attack)

Defense by type

	Total	9m	6m	Wing	Stl.	C7	2m
Def. 6-0	15/26	6/12	0/1	3/7	1	6	3
Fastbreak	1/1				0	0	0

Defense with opponent goalkeeper out

		Atta	ack		R	eactio	n
	Att.	Eff.	Shots	TF	FB	LD	Tot.
GK in	42	55%	23/36	7	1/1	0/0	1/1

Defense with player superiority/minority

		Atta	nck		R	eactio	n
	Att.	Eff.	Shots	TF	FB	LD	Tot.
Minority -1	8	63%	5/7	1	0/0	0/0	0/0
Normal	30	53%	16/25	6	1/1	0/0	1/1
Superiority +1	2	50%	1/2	0	0/0	0/0	0/0

#	Jersey number	Tot.	Total shooting	6m	6m (line) shooting	9m	9m shooting	Wng	Wing shooting	FB	Fastbreak sh.	7m	7m penalty sh.
Brk.	Breakthrough sh.	LD	Long distance sh.	As.	Assists	PC	Pass clear chance	E7	Eearned 7m pen.	TF	Technical faults	St.	Steals
2m	2m punishments	C7.	Commited 7m	E2	Eearned 2m pun.	YC.	Yellow cards	R/B	Red/Blue cards	Blk.	Blocks	S	Starting Line-up
				Handl	ball statistics and	lives	core by Toma-sof	t Itd (\	www.toma-soft.hr	·)			



2019 IHF Men's Junior (U21) World Championship

Pontevedra / Vigo (Spain)

Placement Match 17-18



Match Team Statistics Match No. 74

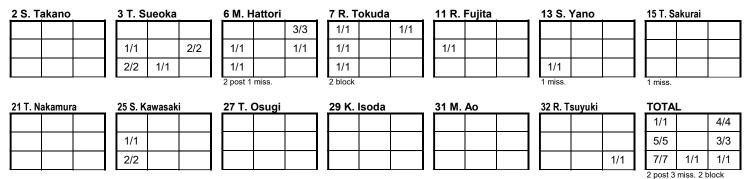
Japan 22 - 23 Bahrain

(12 - 12) (10 - 11)

25.7.2019. 12:00 Attendance: 85 As Travesas Sports Hall

Referees: Davor Loncar (CRO) / Zoran Loncar (CRO)

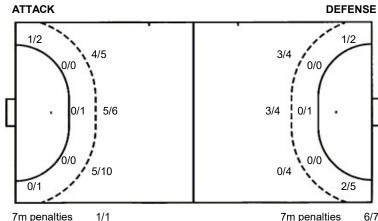
Shot distribution by player



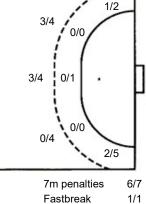
Saves distribution goalkeepers

<u>1 K. H</u>	irao	<u>16 H.</u>	Nakam	nura	 22 K.	Takaha	ashi	ΤΟΤΑ	L	
		0/4	0/1	0/1				0/4	0/1	0/1
	0/1	0/5		0/6	0/3	0/1		0/8	0/2	0/6

Shots by position



7m penalties	1/1
Fastbreak	1/1
Breakthrough	5/6
Long dist.	0/0



Breakthrough

Long dist.

Shooting statistics

Position	Goals	Sav.	Miss.	Post	Blk.	Total	%
Back (9m)	14	2	1	2	2	21	67
Line (6m)	0	1	0	0	0	1	0
Wing	1	0	2	0	0	3	33
7m penalties	1	0	0	0	0	1	100
Fastbreak	1	0	0	0	0	1	100
Breakthrough	5	1	0	0	0	6	83
Total	22	4	3	2	2	33	67

#	Jersey number	Tot.	Total shooting	6m	6m (line) shooting	9m	9m shooting	Wng	Wing shooting	FB	Fastbreak sh.	7m	7m penalty sh.
Brk.	Breakthrough sh.	LD	Long distance sh.	As.	Assists	PC	Pass clear chance	E7	Eearned 7m pen.	TF	Technical faults	St.	Steals
2m	2m punishments	C7.	Commited 7m	E2	Eearned 2m pun.	YC.	Yellow cards	R/B	Red/Blue cards	Blk.	Blocks	S	Starting Line-up
	Handball statistics and livescore by Toma-soft ltd (www.toma-soft.hr)												

6/6

1/2



Match No. 74

Pontevedra / Vigo (Spain)

Placement Match 17-18



Match Team Statistics

Japan 22 - 23 Bahrain

(12 - 12) (10 - 11)

25.7.2019. 12:00 Attendance: 85 As Travesas Sports Hall

Referees: Davor Loncar (CRO) / Zoran Loncar (CRO)

Bahrain

Players					Goa	ls / sh	ots						ttacl				Def.			enal		
# Surname and name	S	Tot.	%	9m	6m	Wing	7m	FB	Brk.	LD	As.	PC	E7	E2	TF	St.	C7	Blk	YC	2m	R	3 19
1 MAHFOOD Husain																						24:22
3 SHUAIB Moayed		1/1	100			1/1																28:53
7 ALI Ahmed	S	3/4	75	1/2				1/1	1/1		1	1	3	2	2			1	1			60:00
10 NASER Naser																						0:02
11 ALI Abdulla	S	5/6	83	4/5						1/1	1	1	1					1		1		48:44
13 ALQASIMI Yusuf	S																					15:41
14 QAMBAR Qasim																						
15 MOHAMED Mahmood	S	0/1	0			0/1																34:53
18 FADHUL Ahmed	S	8/13	62			2/5	6/7			0/1												59:53
19 ALNAJAR Hussain											1						1		1			43:22
25 ALSHUWAIHKH Qasim	S																					15:46
29 ALZAIMOOR Muitaba																						
44 EID Mohammed		0/1	0		0/1								2			1						20:56
88 ALI Hasan	S	3/5	60	0/2					3/3		2	1			3	1						39:26
89 ALZAIMOOR Abdulla		1/2	50	1/2											1							
99 MOHAMED Mohamed		2/3	67	0/1					2/2			1	1		1							28:02
Team / bench																			1			
UKUPNO		23/36	64	6/12	0/1	3/7	6/7	1/1	6/6	1/2	5	4	7	2	7	2	1	2	3	1	0	0

	Saves / shots											
Tot.	%	9m	6m	Wing	7m	FB	Brk.	LD				
3/10	30	1/7	1/1				1/2					
1/16	6	1/9		0/1	0/1	0/1	0/4					
4/26	15	2/16	1/1	0/1	0/1	0/1	1/6	0/0				
	3/10 1/16	3/10 30 1/16 6	3/10 30 1/7 1/16 6 1/9	Tot. % 9m 6m 3/10 30 1/7 1/1 1/16 6 1/9	Tot. % 9m 6m Wing 3/10 30 1/7 1/1 1/16 6 1/9 0/1	Tot. % 9m 6m Wing 7m 3/10 30 1/7 1/1	Tot. % 9m 6m Wing 7m FB 3/10 30 1/7 1/1 1/16 6 1/9 0/1 0/1 0/1	Tot. % 9m 6m Wing 7m FB Brk. 3/10 30 1/7 1/1 1/2 1/2 1/16 6 1/9 0/1 0/1 0/1 0/4				

Coach: Halldor Johann

Number of attacks: 42, Efficiency: 55%, Average Duration: 45.3 seconds

Attack by type of defense

	Shots	9m	6m	Wing	TF	E7	E2
On def. 6-0	15/26	6/12	0/1	3/7	7	7	2
Fastbreak	1/1				0	0	0

Attack with goalkeeper out

		Atta	ack	Reaction						
	Att.	Eff.	Shots	TF	FB	LD	Tot.			
GK in 42 55% 23/36 7 1/1 0/0 1/1										
GK out attack is counted if one part or whole attack was GK out										

Attack with player superiority/minority

		Atta	ick	Reaction						
	Att.	Eff.	Shots	TF	FB	LD	Tot.			
Superiority +1	8	63%	5/7	1	0/0	0/0	0/0			
Normal	30	53%	16/25	6	1/1	0/0	1/1			
Minority -1	2	50%	1/2	0	0/0	0/0	0/0			
Player superiority counted at the end of attack (in case it changes during attack)										

Player superiority counted at the end of attack (in case it changes during attack)

Defense by type

	Total	9m	6m	Wing	Stl.	C7	2m
Def. 6-0	19/30	14/21	0/1	1/3	2	1	1
Def. 5-1	1/1	0/0	0/0	0/0	0	0	0
Fastbreak	1/1				0	0	0

Defense with opponent goalkeeper out

		Atta	Reaction				
	Att.	Eff.	Shots	TF	FB	LD	Tot.
GK out (7 on 6)	1	100%	1/1	0	0/0	0/0	0/0
GK in	43	49%	21/32	13	1/1	1/2	2/3

Defense with player superiority/minority

		Atta	ack	Reaction			
	Att.	Eff.	Shots	FB	LD	Tot.	
Minority -1	2	50%	1/2	0	0/0	0/0	0/0
Normal	32	41%	13/22	11	0/0	1/1	1/1
Superiority +1	7	71%	5/6	2	1/1	0/1	1/2

#	Jersey number	Tot.	Total shooting	6m	6m (line) shooting	9m	9m shooting	Wng	Wing shooting	FB	Fastbreak sh.	7m	7m penalty sh.
Brk.	Breakthrough sh.	LD	Long distance sh.	As.	Assists	PC	Pass clear chance	E7	Eearned 7m pen.	TF	Technical faults	St.	Steals
2m	2m punishments	C7.	Commited 7m	E2	Eearned 2m pun.	YC.	Yellow cards	R/B	Red/Blue cards	Blk.	Blocks	S	Starting Line-up
				Hand	ball statistics and	lives	core by Toma-sof	t Itd (\	www.toma-soft.hr	.)			



2019 IHF Men's Junior (U21) World Championship

Pontevedra / Vigo (Spain)

Placement Match 17-18



Match Team Statistics Match No. 74

Japan 22 - 23 Bahrain

(12 - 12) (10 - 11)

25.7.2019. 12:00 Attendance: 85 As Travesas Sports Hall

Referees: Davor Loncar (CRO) / Zoran Loncar (CRO)

Shot distribution by player

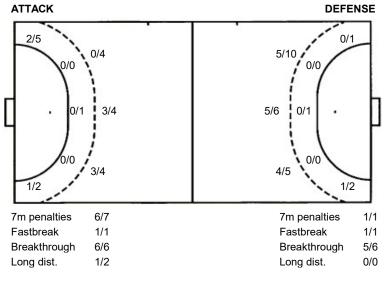
3 M. Shuaib	7 A. Ali	10 N. Naser	11 A. Ali	13 Y. AlQasimi	14 Q. Qambar	15 M. Mohamed
	1/1		1/1 1/1			
1/1	2/2		1/1 2/2			
						1 miss.
18 A. Fadhul	19 H. AlNajar	29 M. AlZaimoor	44 M. Eid	88 H. Ali	89 A. AlZaimoor	99 M. Mohamed
2/2						1/1
3/3 2/2				1/1 2/2	1/1	1/1
1 post 1 miss. 1/1 lob				1/1 2/2 1 block	1/ 1	"

ΤΟΤΑ	L	
4/4	1/1	1/1
8/8	2/2	6/6
1 post 2 lob	miss. 1 t	lock 1/1

Saves distribution goalkeepers

<u>1 H. N</u>	lahfoo	d	25 Q.			TOTAL			
		0/1		waihk			0/1		0/4
0/1		0/2	0/1		0/3		0/5		0/3
0/3			0/4		0/1		0/7	0/1	0/1
0/0			0/4	0/1	0/1		0,1	0,1	0,1

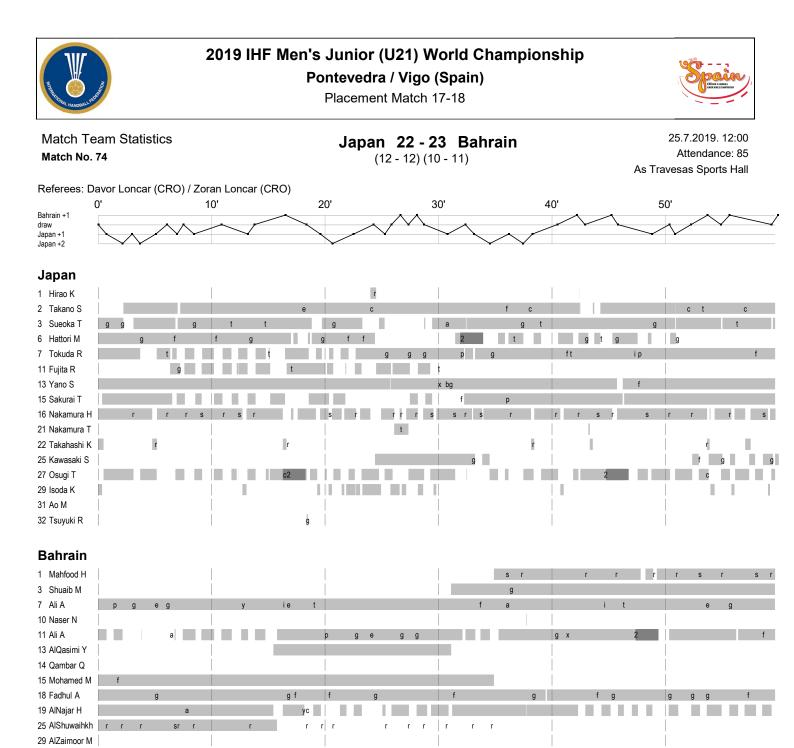
Shots by position



Shooting statistics

-							
Position	Goals	Sav.	Miss.	Post	Blk.	Total	%
Back (9m)	6	5	0	0	1	12	50
Line (6m)	0	1	0	0	0	1	0
Wing	3	3	1	0	0	7	43
7m penalties	6	0	0	1	0	7	86
Fastbreak	1	0	0	0	0	1	100
Breakthrough	6	0	0	0	0	6	100
Total	22	9	1	1	1	34	65

#	Jersey number	Tot.	Total shooting	6m	6m (line) shooting	9m	9m shooting	Wng	Wing shooting	FB	Fastbreak sh.	7m	7m penalty sh.
Brk.	Breakthrough sh.	LD	Long distance sh.	As.	Assists	PC	Pass clear chance	E7	Eearned 7m pen.	TF	Technical faults	St.	Steals
2m	2m punishments	C7.	Commited 7m	E2	Eearned 2m pun.	YC.	Yellow cards	R/B	Red/Blue cards	Blk.	Blocks	S	Starting Line-up
	Handball statistics and livescore by Toma-soft ltd (www.toma-soft.hr)												



	In game	g	Goal scored		f	Missed shot	а	Assist	t	Technical faults	b	Steal
2	2min suspension	е	Eearned 7m		С	Commited 7m	У	Yellow card	r	Red Card	k	Blue card
i	Eearned 2min.	х	Block		4	4min suspension	р	Pass for clear chance	s	Saved shot	r	Received goal
	Handball statistics and livescore by Toma-soft ltd (www.toma-soft.hr)											

f

t

g

t

g

f

bt

e

a

44 Eid M

88 Ali H

89 AlZaimoor A

99 Mohamed M