

2019 IHF Men's Junior (U21) World Championship

Pontevedra / Vigo (Spain)

Eighth final



Match Team Statistics

Slovenia 32 - 28 Korea

(17 - 17) (15 - 11)

24.7.2019. 16:30 Attendance: 75 As Travesas Sports Hall

Referees: Davor Loncar (CRO) / Zoran Loncar (CRO)

Slovenia

Match No. 70

Р	layers					Goa	ls / sh	ots					A	ttacl	(Def.		Pe	nal	ties	\$	TP
# Surname and	name	S	Tot.	%	9m	6m	Wing	7m	FB	Brk.	LD	As.	PC	E7	E2	TF	St.	C7	Blk	YC	2m	R	В	IP
1 FERJAN Mark	C																							7:15
3 ZABIC Stefan			2/3	67		2/2					0/1													18:04
5 HORZEN Kris		S	3/4	75	1/1	2/3												1			2			49:42
6 HORVAT Gaš	per		1/1	100						1/1						1								9:37
7 KAVCIC Miha		S																	3					27:05
9 OCVIRK Greg	or		11/16	69	2/7	1/1		4/4		4/4		3				3		1	1					43:48
10 PIRNAT Nik																								9:14
11 PIPP Matic		S	2/2	100			2/2																	17:01
14 KOTAR Marko)	S	1/3	33	0/1					1/2		6		2		1		1						40:26
15 MAZEJ Tadej			3/4	75	0/1	1/1	2/2								1	2								45:03
16 DOBAJ Gašpe	er	S										1												48:56
17 KOTAR Miha		S	5/6	83						5/6		3	1	2			1	1		1	1			43:54
18 GARTNER Tir	ne																				1			4:59
19 KOŠEC Matic																								
21 NOVAK Dome	en	S	4/6	67		1/2	1/1	0/1	2/2			1		1	2	2					1			54:56
Team / bench																								
UKUPNO			32/45	71	3/10	7/9	5/5	4/5	2/2	11/13	0/1	14	1	5	3	9	1	4	4	1	5	0	0	

	Goalkeepers	Saves / shots											
#.	Surname and name	Tot.	%	9m	6m	Wing	7m	FB	Brk.	LD			
1	FERJAN Mark	0/3	0	0/2			0/1						
16	DOBAJ Gašper	9/33	27	1/8	0/1	5/7	0/3	2/7	1/7				
	TOTAL	9/36	25	1/10	0/1	5/7	0/4	2/7	1/7	0/0			
	TOTAL	9/36	25	1/10	0/1	5/7	0/4	2/7	1/7	0/0			

Coach: Saša Prapotnik

Number of attacks: 50, Efficiency: 64%, Average Duration: 35.0 seconds

Attack by type of defense

	Shots	9m	6m	Wing	TF	E7	E2
On def. 6-0	2/2	0/0	0/0	1/1	0	0	0
On def. 5-1	1/1	1/1	0/0	0/0	0	0	0
On def. 4-2	2/4	0/2	1/1	0/0	1	0	0
On def. 3-3	21/30	2/7	6/8	4/4	8	5	3
Fastbreak	2/2				0	0	0

Attack with goalkeeper out

		Atta	Reaction				
	Att.	Eff.	Shots	TF	FB	LD	Tot.
GK out pl. minority	1	100%	1/1	0	0/0	0/0	0/0
GK in	49	63%	31/44	9	5/8	1/1	6/9

GK out attack is counted if one part or whole attack was GK out

Attack with player superiority/minority

		Atta	Reaction				
	Att.	Eff.	Shots	TF	FB	LD	Tot.
Superiority +1	5	60%	3/5	1	0/0	0/0	0/0
Normal	29	66%	19/26	6	4/7	0/0	4/7
Minority -1	7	43%	3/5	2	0/0	1/1	1/1
Minority -2	3	67%	2/3	0	1/1	0/0	1/1

Player superiority counted at the end of attack (in case it changes during attack)

Defense by type

	Total	9m	6m	Wing	Stl.	C7	2m
Def. 6-0	14/24	7/13	0/0	2/5	0	2	4
Def. 5-1	4/10	2/6	1/1	0/2	0	2	1
Def. 4-2	0/0	0/0	0/0	0/0	1	0	0
Fastbreak	5/8				0	0	0

Defense with opponent goalkeeper out

		Atta	Reaction				
	Att.	Eff.	FB	LD	Tot.		
GK in	50	56%	28/47	4	2/2	0/1	2/3

Defense with player superiority/minority

		Atta	Reaction				
	Att.	Eff.	FB	LD	Tot.		
Minority -2	3	67%	2/2	0	0/0	0/1	0/1
Minority -1	8	75%	6/8	1	0/0	0/0	0/0
Normal	29	55%	16/28	2	0/0	0/0	0/0
Superiority +1	4	50%	2/4	0	1/1	0/0	1/1

#	Jersey number	Tot.	Total shooting	6m	6m (line) shooting	9m	9m shooting	Wng	Wing shooting	FB	Fastbreak sh.	7m	7m penalty sh.
Brk.	Breakthrough sh.	LD	Long distance sh.	As.	Assists	PC	Pass clear chance	E7	Eearned 7m pen.	TF	Technical faults	St.	Steals
2m	2m punishments	C7.	Commited 7m	E2	Eearned 2m pun.	YC.	Yellow cards	R/B	Red/Blue cards	Blk.	Blocks	S	Starting Line-up
				Hand	ball statistics and	lives	core by Toma-sof	t Itd (\	www.toma-soft.hr	·)			



2019 IHF Men's Junior (U21) World Championship

Pontevedra / Vigo (Spain)

Eighth final



Match Team Statistics Match No. 70

Slovenia 32 - 28 Korea

(17 - 17) (15 - 11)

24.7.2019. 16:30 Attendance: 75 As Travesas Sports Hall

7/7

1/1

3 post 2 miss. 2 block

7/7

Referees: Davor Loncar (CRO) / Zoran Loncar (CRO)

Shot distribution by player

3 S. Zabic	_	5 K. Horzen	6 G. Horvat	7 M. Kavcic	9 G. Ocvirk	10 N. Pirnat	11 M. Pipp
		1/1			3/3 2/2		1/1
1/1		1/1			2/2		
	1/1	1/1	1/1		2/2 2/2		1/1
		1 post			2 post 2 miss. 1 block		
14 M. Kotar		15 T. Mazej	17 M. Kotar	18 T. Gartner	19 M. Košec	21 D. Novak	TOTAL
	1/1	1/1 1	/1 1/1			1/1 1/1	7/7 6/6
							2/2 2/2

Saves distribution goalkeepers

<u>1 M. F</u>	erjan	 <u>16 G.</u>	Dobaj		 TOTAL					
	0/1	0/1		0/2	0/1	0/1	0/2			
		0/2			0/2					
0/2		0/7	0/4	0/9	0/9	0/4	0/9			

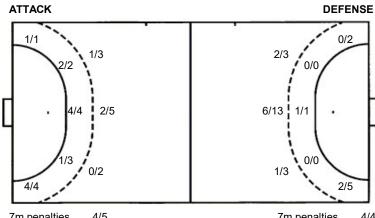
1/1

1/1

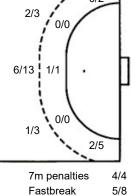
1/1

2/2

Shots by position



7m penalties	4/5
Fastbreak	2/2
Breakthrough	11/13
Long dist.	0/1



Breakthrough

Long dist.

Shooting statistics

Position	Goals	Sav.	Miss.	Post	Blk.	Total	%
Back (9m)	3	1	2	2	2	10	30
Line (6m)	7	1	0	1	0	9	78
Wing	5	0	0	0	0	5	100
7m penalties	4	1	0	0	0	5	80
Fastbreak	2	0	0	0	0	2	100
Breakthrough	11	2	0	0	0	13	85
Total	32	5	2	3	2	44	73

2/2

#	Jersey number	Tot.	Total shooting	6m	6m (line) shooting	9m	9m shooting	Wng	Wing shooting	FB	Fastbreak sh.	7m	7m penalty sh.
Brk.	Breakthrough sh.	LD	Long distance sh.	As.	Assists	PC	Pass clear chance	E7	Eearned 7m pen.	TF	Technical faults	St.	Steals
2m	2m punishments	C7.	Commited 7m	E2	Eearned 2m pun.	YC.	Yellow cards	R/B	Red/Blue cards	Blk.	Blocks	S	Starting Line-up
				Hand	ball statistics and	lives	core by Toma-soft	t Itd (\	www.toma-soft.hr	.)			

6/7

1/1



Match No. 70

2019 IHF Men's Junior (U21) World Championship

Pontevedra / Vigo (Spain)

Eighth final



Match Team Statistics

Slovenia 32 - 28 Korea

(17 - 17) (15 - 11)

24.7.2019. 16:30 Attendance: 75 As Travesas Sports Hall

Referees: Davor Loncar (CRO) / Zoran Loncar (CRO)

Korea

Players						ls / sh							tac				Def.				ties	
# Surname and name	S	Tot.	%	9m	6m	Wing	7m	FB	Brk.	LD	As.	PC	E7	E2	TF	St.	C7	Blk	YC	2m	R	3 19
11 JEONG Seonghyeon		1/2	50			1/1		0/1												1		11:2
12 KIM Minseok	S																					31:4
13 SHIN Jaeseop	S	3/6	50	1/3		1/2			1/1										1			21:2
20 JEON Jinsoo	S	1/2	50			0/1		1/1				1	1				1	1				47:5
22 JEON Youngje		1/3	33			0/1		1/2						3				1				36:4
23 KANG Tan	S	6/9	67	3/6			1/1	1/1		1/1	1	3			1	1						43:1
24 KO Bonghyun																						0:0
26 KIM Jinyoung	S	3/5	60	3/5							3	2	1		2	1						58:4
30 LEE Yoseb	S	3/6	50	0/2		0/1		2/2	1/1		3	1	1	1	1		2		1	1		51:2
31 BAEK Seunggeon																						0:2
33 KIM Jaesoon																						
34 KIM Byeongcheol		1/2	50			0/1	1/1										2					28:1
78 KIM Cheoljin		1/1	100		1/1																	18:0
90 KIM Rakchan	S	8/11	73	2/3			2/2	0/1	4/5				1	1						1		42:24
97 KIM Taeung																						
98 LEE Heejun																						28:1
Team / bench																						
UKUPNO		28/47	60	9/19	1/1	2/7	4/4	5/8	6/7	1/1	7	7	4	5	4	2	5	2	2	3	0	0

	Goalkeepers	Saves / shots											
#.	Surname and name	Tot.	%	9m	6m	Wing	7m	FB	Brk.	LD			
12	KIM Minseok	3/20	15	1/1	0/4	0/3	1/2	0/1	1/9				
98	LEE Heejun	3/18	17	0/3	1/4	0/2	0/3	0/1	1/4	1/1			
	TOTAL	6/38	16	1/4	1/8	0/5	1/5	2/2	2/13	1/1			
b	alas Massilas Klus												

Coach: Manho Kim

Number of attacks: 50, Efficiency: 56%, Average Duration: 37.0 seconds

Attack by type of defense

	Shots	9m	6m	Wing	TF	E7	E2
On def. 6-0	14/24	7/13	0/0	2/5	1	2	4
On def. 5-1	4/10	2/6	1/1	0/2	3	2	1
Fastbreak	5/8				0	0	0

Attack with goalkeeper out

		Atta	ack		Reaction					
	Att.	Eff.	Shots	TF	FB	LD	Tot.			
GK in	50	56%	28/47	4	2/2	0/1	2/3			
GK out attack is counted if o	ne part or	whole at	tack was G	K out						

Attack with player superiority/minority

		Atta	ack		R	eactio	n
	Att.	Eff.	Shots	TF	FB	LD	Tot.
Superiority +2	3	67%	2/2	0	0/0	0/1	0/1
Superiority +1	8	75%	6/8	1	0/0	0/0	0/0
Normal	29	55%	16/28	2	0/0	0/0	0/0
Minority -1	4	50%	2/4	0	1/1	0/0	1/1

Player superiority counted at the end of attack (in case it changes during attack)

Defense by type

	Total	9m	6m	Wing	Stl.	C7	2m
Def. 6-0	2/2	0/0	0/0	1/1	1	0	0
Def. 5-1	1/1	1/1	0/0	0/0	0	0	0
Def. 4-2	2/4	0/2	1/1	0/0	0	0	0
Def. 3-3	21/30	2/7	6/8	4/4	1	5	3
Fastbreak	2/2				0	0	0

Defense with opponent goalkeeper out

		Atta	Reaction				
	Att.	Eff.	Shots	TF	FB	LD	Tot.
GK out (7 on 6)	0	0%	0/0	0	0/0	0/0	0/0
GK in	49	63%	31/44	9	5/8	1/1	6/9

Defense with player superiority/minority

		Atta	ack		R	eactio	n
	Att.	Eff.	Shots	TF	FB	LD	Tot.
Minority -1	5	60%	3/5	1	0/0	0/0	0/0
Normal	29	66%	19/26	6	4/7	0/0	4/7
Superiority +1	7	43%	3/5	2	0/0	1/1	1/1
Superiority +2	3	67%	2/3	0	1/1	0/0	1/1

#	Jersey number	Tot.	Total shooting	6m	6m (line) shooting	9m	9m shooting	Wng	Wing shooting	FB	Fastbreak sh.	7m	7m penalty sh.
Brk.	Breakthrough sh.	LD	Long distance sh.	As.	Assists	PC	Pass clear chance	E7	Eearned 7m pen.	TF	Technical faults	St.	Steals
2m	2m punishments	C7.	Commited 7m	E2	Eearned 2m pun.	YC.	Yellow cards	R/B	Red/Blue cards	Blk.	Blocks	S	Starting Line-up
			ł	Hand	ball statistics and	lives	core by Toma-sof	t Itd (\	www.toma-soft.hr	.)			



2019 IHF Men's Junior (U21) World Championship

Pontevedra / Vigo (Spain)

Eighth final



Match Team Statistics Match No. 70

Slovenia 32 - 28 Korea

(17 - 17) (15 - 11)

24.7.2019. 16:30 Attendance: 75 As Travesas Sports Hall

Referees: Davor Loncar (CRO) / Zoran Loncar (CRO)

Shot distribution by player

11 S. Jeong	13 J. Shin	20 J. Jeon	22 Y. Jeon	23 T. Kang	24 B. Ko	26 J. Kim
	1/1			1/1		1/1
	1/1					1/1
1/1	1/1	1/1	1/1	3/3 1/1 1/1		1/1
• <u> </u>	1 post 1 block		• • • •	1 miss. 1 block		2 block
30 Y. Lee	31 S. Baek	33 J. Kim	34 B. Kim	78 C. Kim	90 R. Kim	97 T. Kim
30 Y. Lee	31 S. Baek	33 J. Kim	34 B. Kim	78 C. Kim	90 R. Kim	97 T. Kim
	31 S. Baek	33 J. Kim	34 B. Kim	78 C. Kim	90 R. Kim	97 T. Kim
	31 S. Baek	33 J. Kim	34 B. Kim	78 C. Kim	90 R. Kim 3/3 2/2 3/3	97 T. Kim

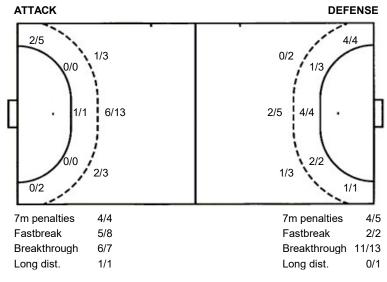
TOTAL							
1/1	1/1	2/2					
2/2							

9/9 4/4 9/9 2 post 4 miss. 4 block

Saves distribution goalkeepers

12 M.	Kim		<u>98 H.</u>	Lee TOTAL					98 H. Lee			
0/3		0/3	0/4		0/3		0/7		0/6			
0/2		0/1			0/1		0/2		0/2			
0/3	0/1	0/4	0/4		0/3		0/7	0/1	0/7			

Shots by position

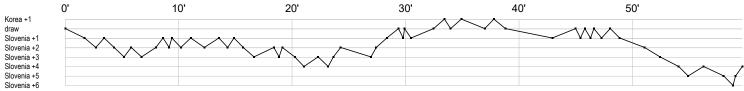


Shooting statistics

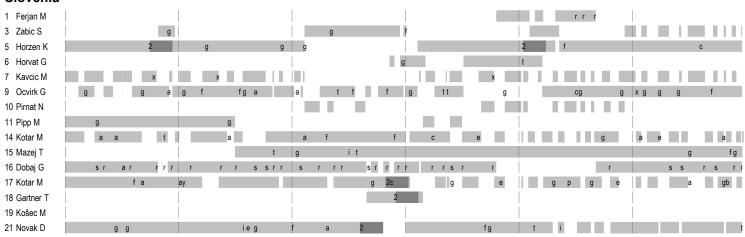
•							
Position	Goals	Sav.	Miss.	Post	Blk.	Total	%
Back (9m)	9	1	4	1	4	19	47
Line (6m)	1	0	0	0	0	1	100
Wing	2	5	0	0	0	7	29
7m penalties	4	0	0	0	0	4	100
Fastbreak	5	2	0	1	0	8	63
Breakthrough	6	1	0	0	0	7	86
Total	27	9	4	2	4	46	59

#	Jersey number	Tot.	Total shooting	6m	6m (line) shooting	9m	9m shooting	Wng	Wing shooting	FB	Fastbreak sh.	7m	7m penalty sh.
Brk.	Breakthrough sh.	LD	Long distance sh.	As.	Assists	PC	Pass clear chance	E7	Eearned 7m pen.	TF	Technical faults	St.	Steals
2m	2m punishments	C7.	Commited 7m	E2	Eearned 2m pun.	YC.	Yellow cards	R/B	Red/Blue cards	Blk.	Blocks	S	Starting Line-up
Handball statistics and livescore by Toma-soft ltd (www.toma-soft.hr)													






Slovenia



Korea



In game	g Goal scored	f Missed shot	a Assist	t Technical faults	b Steal		
2 2min suspension	e Eearned 7m	c Commited 7m	y Yellow card	r Red Card	k Blue card		
i Eearned 2min.	x Block	4 4min suspension	p Pass for clear chance	s Saved shot	r Received goal		
Handball statistics and livescore by Toma-soft ltd (www.toma-soft.hr)							