

Match No. 30

Group B



Match Team Statistics

Nigeria 30 - 42 Korea

(19 - 21) (11 - 21)

19.7.2019. 10:00 Attendance: 80 As Travesas Sports Hall

Referees: Hussain Almawt (BRN) / Sameer Marhoon (BRN)

Nigeria

| Players | | Goals / shots | | | | | | | Attack | | | | Def. | | Penalties | | \$ | ТР | | | | | |
|-----------------------------|---|---------------|----|-----|------|------|-----|-----|--------|-----|-----|----|------|----|-----------|-----|----|-----|----|----|---|---|-------|
| # Surname and name | S | Tot. | % | 9m | 6m | Wing | 7m | FB | Brk. | LD | As. | PC | E7 | E2 | TF | St. | C7 | Blk | YC | 2m | R | В | IP |
| 2 MOHAMMED D. Abdullahi | S | 5/6 | 83 | | | | | | 5/6 | | 3 | 6 | | | 5 | | 1 | | | | | | 52:20 |
| 4 OWOLABI Ibrahim Adio | S | 3/7 | 43 | 0/1 | 2/3 | 1/1 | | | 0/2 | | 1 | 1 | | | 4 | | | | 1 | | 1 | | 42:36 |
| 7 ANAS Mohammed | S | 8/9 | 89 | | 1/1 | 2/3 | 4/4 | 1/1 | | | 3 | 2 | 1 | | 4 | 1 | 1 | | | | | | 54:01 |
| 10 COLE Gbenga Tobi | | 0/2 | 0 | 0/1 | | | | | 0/1 | | | | | 1 | | | | | | | | | 24:23 |
| 11 ATABOH Abdullahi | S | 1/5 | 20 | | | | 1/1 | 0/3 | 0/1 | | 3 | 1 | | 1 | | | 1 | | | 1 | | | 30:33 |
| 12 SOLOMON Michael Agbaji | S | | | | | | | | | | | | | | | | | | | | | | 41:42 |
| 14 USMAN Suleiman | | 6/10 | 60 | | 5/8 | | | 1/2 | | | 1 | 1 | | 2 | 1 | | | | | | | | 21:11 |
| 17 IBRAHIM Jamilu | | 0/1 | 0 | | | | | 0/1 | | | | | 1 | 1 | | | | | | | | | 5:06 |
| 19 TERRUMUN Serumun Ezekiel | | | | | | | | | | | | | | | | | | | | | | | 16:05 |
| 21 ROTIBI Victor Gbenga | S | 4/5 | 80 | 1/1 | | 3/4 | | | | | 1 | 1 | | | 3 | 1 | 2 | 1 | 1 | | | | 60:00 |
| 25 HASSAN Nasiru | S | 3/6 | 50 | 2/4 | | | | 1/1 | 0/1 | | 2 | 3 | 3 | 1 | 3 | | | 1 | | | | | 53:03 |
| 30 AGADA Anthony Ngbede | | | | | | | | | | | | | | | | | 1 | | 1 | | 1 | | 19:00 |
| Team / bench | | | | | | | | | | | | | | | | | | | | | | | |
| UKUPNO | | 30/51 | 59 | 3/7 | 8/12 | 6/8 | 5/5 | 3/8 | 5/11 | 0/0 | 14 | 15 | 5 | 6 | 20 | 2 | 6 | 2 | 3 | 1 | 2 | 0 | |

| | Goalkeepers | Saves / shots | | | | | | | | | | |
|----|--------------------------|---------------|----|------|-----|------|-----|-----|------|-----|--|--|
| #. | Surname and name | Tot. | % | 9m | 6m | Wing | 7m | FB | Brk. | LD | | |
| 12 | SOLOMON Michael Agbaji | 5/38 | 13 | 4/12 | 0/4 | 1/6 | 0/5 | 0/6 | 0/5 | | | |
| 19 | TERRUMUN Serumun Ezekiel | 6/15 | 40 | 3/6 | 1/2 | 0/2 | 0/1 | 2/3 | 0/1 | | | |
| | TOTAL | 11/53 | 21 | 7/18 | 1/6 | 1/8 | 0/6 | 2/9 | 0/6 | 0/0 | | |

Coach: Shittu Adewunmi Olumide

Number of attacks: 62, Efficiency: 48%, Average Duration: 37.2 seconds

Attack by type of defense

| | Shots | 9m | 6m | Wing | TF | E7 | E2 |
|---------------|-------|-----|-----|------|----|----|----|
| On def. 6-0 | 3/8 | 0/2 | 1/2 | 1/1 | 4 | 1 | 2 |
| On def. 5-1 | 6/14 | 0/1 | 3/6 | 2/4 | 8 | 1 | 2 |
| On def. 3-2-1 | 7/7 | 1/1 | 3/3 | 1/1 | 4 | 2 | 0 |
| On def. 3-3 | 6/9 | 2/3 | 1/1 | 2/2 | 4 | 1 | 2 |
| Fastbreak | 3/8 | | | | 0 | 0 | 0 |

Attack with goalkeeper out

| | | Atta | Reaction | | | | | | |
|---|------|------|----------|----|------|-----|------|--|--|
| | Att. | Eff. | FB | LD | Tot. | | | | |
| GK in | 62 | 48% | 30/51 | 20 | 7/10 | 0/0 | 7/10 | | |
| GK out attack is counted if one part or whole attack was GK out | | | | | | | | | |

Attack with player superiority/minority

| | | Atta | Reaction | | | | |
|----------------|------|------|----------|----|-----|-----|------|
| | Att. | Eff. | Shots | TF | FB | LD | Tot. |
| Superiority +2 | 2 | 0% | 0/3 | 0 | 1/1 | 0/0 | 1/1 |
| Superiority +1 | 14 | 57% | 8/14 | 5 | 1/2 | 0/0 | 1/2 |
| Normal | 31 | 52% | 16/25 | 10 | 3/5 | 0/0 | 3/5 |
| Minority -1 | 7 | 43% | 3/4 | 2 | 2/2 | 0/0 | 2/2 |

Player superiority counted at the end of attack (in case it changes during attack)

Defense by type

| <i>, , , , , , , , , ,</i> | | | | | | | | | | | |
|----------------------------|-------|------|-----|------|------|----|----|--|--|--|--|
| | Total | 9m | 6m | Wing | Stl. | C7 | 2m | | | | |
| Def. 6-0 | 11/14 | 5/8 | 3/3 | 2/2 | 0 | 1 | 0 | | | | |
| Def. 5-1 | 15/23 | 5/12 | 2/3 | 4/4 | 0 | 5 | 1 | | | | |
| Def. 3-2-1 | 1/3 | 1/2 | 0/0 | 0/1 | 1 | 0 | 0 | | | | |
| Def. 3-3 | 2/4 | 0/2 | 0/0 | 1/1 | 1 | 0 | 0 | | | | |
| Fastbreak | 7/10 | | | | 0 | 0 | 0 | | | | |

Defense with opponent goalkeeper out

| | | Atta | Reaction | | | | |
|-------|------|------|----------|----|-----|------|-----|
| | Att. | Eff. | Shots | FB | LD | Tot. | |
| GK in | 61 | 69% | 42/60 | 11 | 3/8 | 0/0 | 3/8 |

Defense with player superiority/minority

| | | Atta | Reaction | | | | |
|----------------|------|------|----------|----|-----|-----|------|
| | Att. | Eff. | Shots | TF | FB | LD | Tot. |
| Minority -1 | 8 | 75% | 6/6 | 1 | 0/0 | 0/0 | 0/0 |
| Normal | 31 | 74% | 23/33 | 5 | 1/3 | 0/0 | 1/3 |
| Superiority +1 | 13 | 54% | 7/11 | 3 | 1/2 | 0/0 | 1/2 |
| Superiority +2 | 2 | 50% | 1/2 | 1 | 0/2 | 0/0 | 0/2 |

| # | Jersey number | Tot. | Total shooting | 6m | 6m (line) shooting | 9m | 9m shooting | Wng | Wing shooting | FB | Fastbreak sh. | 7m | 7m penalty sh. |
|------|---|------|-------------------|-----|--------------------|-----|-------------------|-----|-----------------|------|------------------|-----|------------------|
| Brk. | Breakthrough sh. | LD | Long distance sh. | As. | Assists | PC | Pass clear chance | E7 | Eearned 7m pen. | TF | Technical faults | St. | Steals |
| 2m | 2m punishments | C7. | Commited 7m | E2 | Eearned 2m pun. | YC. | Yellow cards | R/B | Red/Blue cards | Blk. | Blocks | S | Starting Line-up |
| | Handball statistics and livescore by Toma-soft ltd (www.toma-soft.hr) | | | | | | | | | | | | |



2019 IHF Men's Junior (U21) World Championship

Pontevedra / Vigo (Spain)

Group B



Match Team Statistics Match No. 30

Nigeria 30 - 42 Korea

(19 - 21) (11 - 21)

19.7.2019. 10:00 Attendance: 80 As Travesas Sports Hall

Referees: Hussain Almawt (BRN) / Sameer Marhoon (BRN)

Shot distribution by player

| 2 D. Mo | 2 D. Mohammed | | | | | | | |
|---------|---------------|-----|--|-----------|--|--|--|--|
| | | | | | | | | |
| | | | | 0/1 | | | | |
| 3/4 | 1/1 | 1/1 | | 1/1 | | | | |
| - | | | | 1 miss. 1 | | | | |

| l. Ov | /olabi | _ | 7 M. Ana | | | | | | |
|---------|----------|-------|----------|---------|--|--|--|--|--|
| | | 1/1 | | 1/1 | | | | | |
|)/1 | | | | | | | | | |
| /1 | | 1/1 | | 1/1 | | | | | |
| niss. 1 | block 0/ | 1 lob | | 2/2 lob | | | | | |

| 10 G. | Cole | 11 A. Ataboh | | | | | | | |
|-----------|------|------------------|------------|-----|--|--|--|--|--|
| | | | | | | | | | |
| | 0/1 | | | 0/1 | | | | | |
| | | | | | | | | | |
| 1 post | | | 1 post | | | | | | |
| | | | | | | | | | |

| 14 S. | Usmar | ı | - | 17 J. Ib |
|-------|-------|-----|---|----------|
| 0/1 | 0/1 | 1/1 | | |
| | | | | |

1/1

0/1

1/2

2/2

1/1

1 post 1 miss. 1/1 lob

| 17 J. Ib | rahim | |
|----------|-------|-----|
| | | |
| | | 0/1 |
| | | |

| 21 V. I | Rotibi | |
|---------|--------|-----|
| | | 1/1 |
| 1/1 | | |
| | | 2/2 |
| 1 miss. | | |

| 25 N. | Hassa | n | 30 A. | Agada |
|----------|-------|-----|-----------|-------|
| | | 1/1 | | |
| | | 0/1 | | |
| 1/1 | 1/1 | | | |
| 1 post 1 | miss. | | | |

| | ΤΟΤΑ | L | |
|--|-----------------|-----------|----------|
| | 1/2 | 0/1 | 4/5 |
| | 1/2 | 0/2 | 2/5 |
| | 8/9 | 3/3 | 8/9 |
| | 4 post 4 lob | miss. 1 b | lock 3/4 |

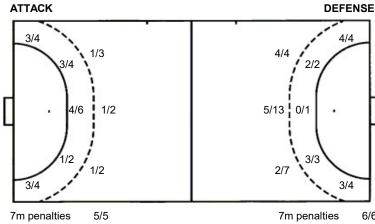
2/3

2/2

Saves distribution goalkeepers

| <u>12 M.</u> | Solom | ion | - | 19 S. ⁻ | Terrun | nun | TOTAL | | | | | |
|--------------|-------|------|---|--------------------|--------|-----|-------|-----|------|--|--|--|
| 0/8 | | 1/6 | | 0/1 | 1/1 | 0/3 | 0/9 | 1/1 | 1/9 | | | |
| 0/1 | 1/1 | | | 2/4 | | 2/2 | 2/5 | 1/1 | 2/2 | | | |
| 1/8 | | 2/14 | | 1/4 | | | 2/12 | | 2/14 | | | |

Shots by position



3/8 Fastbreak Breakthrough 5/11 Long dist. 0/0

| 2/7 3/3 | |
|--------------|------|
| 7m penalties | 6/6 |
| Fastbreak | 7/10 |
| Breakthrough | 6/6 |
| Long dist. | 0/0 |

Shooting statistics

| _ | | | | | | | |
|--------------|-------|------|-------|------|------|-------|-----|
| Position | Goals | Sav. | Miss. | Post | Blk. | Total | % |
| Back (9m) | 3 | 2 | 1 | 0 | 1 | 7 | 43 |
| Line (6m) | 8 | 3 | 1 | 0 | 0 | 12 | 67 |
| Wing | 6 | 1 | 1 | 0 | 0 | 8 | 75 |
| 7m penalties | 5 | 0 | 0 | 0 | 0 | 5 | 100 |
| Fastbreak | 3 | 3 | 0 | 2 | 0 | 8 | 38 |
| Breakthrough | 5 | 3 | 1 | 2 | 0 | 11 | 45 |
| Total | 30 | 12 | 4 | 4 | 1 | 51 | 59 |

| # | Jersey number | Tot. | Total shooting | 6m | 6m (line) shooting | 9m | 9m shooting | Wng | Wing shooting | FB | Fastbreak sh. | 7m | 7m penalty sh. |
|------|---|------|-------------------|-----|--------------------|-----|-------------------|-----|-----------------|------|------------------|-----|------------------|
| Brk. | Breakthrough sh. | LD | Long distance sh. | As. | Assists | PC | Pass clear chance | E7 | Eearned 7m pen. | TF | Technical faults | St. | Steals |
| 2m | 2m punishments | C7. | Commited 7m | E2 | Eearned 2m pun. | YC. | Yellow cards | R/B | Red/Blue cards | Blk. | Blocks | S | Starting Line-up |
| | Handball statistics and livescore by Toma-soft Itd (www.toma-soft.hr) | | | | | | | | | | | | |



Match No. 30

Group B



Match Team Statistics

Nigeria 30 - 42 Korea

(19 - 21) (11 - 21)

19.7.2019. 10:00 Attendance: 80 As Travesas Sports Hall

Referees: Hussain Almawt (BRN) / Sameer Marhoon (BRN)

Korea

| Players | | | | | Goa | ls / sh | ots | | | | | A | ttac | k | | | Def. | | Pe | nal | ties | ; | ТР |
|---------------------|---|-------|-----|-------|-----|---------|-----|------|------|-----|-----|----|------|----|----|-----|------|-----|----|-----|------|---|-------|
| # Surname and name | S | Tot. | % | 9m | 6m | Wing | 7m | FB | Brk. | LD | As. | PC | E7 | E2 | TF | St. | C7 | Blk | YC | 2m | R | В | IP |
| 11 JEONG Seonghyeon | | 2/3 | 67 | | | 1/1 | | 1/2 | | | 2 | | | | 1 | | | | | | | | 27:39 |
| 12 KIM Minseok | | | | | | | | | | | 1 | | | | 1 | | | | | | | | 15:39 |
| 13 SHIN Jaeseop | S | 3/5 | 60 | 0/2 | 2/2 | 1/1 | | | | | 1 | 1 | | | | 1 | 1 | | 1 | 1 | | | 18:32 |
| 20 JEON Jinsoo | | 3/3 | 100 | | 1/1 | 1/1 | | 1/1 | | | 1 | 1 | | | | 2 | | | | | | | 18:04 |
| 22 JEON Youngje | S | 2/3 | 67 | 1/2 | | | | 1/1 | | | 3 | 1 | 1 | | | 1 | | | | 1 | | | 32:59 |
| 23 KANG Tan | S | 9/15 | 60 | 6/11 | | | 1/1 | 1/2 | 1/1 | | 5 | | | | 4 | 1 | 1 | | 1 | 1 | | | 59:40 |
| 24 KO Bonghyun | | 1/1 | 100 | | | 1/1 | | | | | 1 | | | | 1 | | | | | 1 | | | 10:09 |
| 26 KIM Jinyoung | | 3/6 | 50 | 1/4 | | | | | 2/2 | | 4 | 1 | | | 1 | | 1 | | | 1 | | | 42:30 |
| 30 LEE Yoseb | | | | | | | | | | | | | | | | | | | | | | | |
| 31 BAEK Seunggeon | S | 0/2 | 0 | | | 0/1 | | 0/1 | | | | | | | | | 2 | | | | | | 23:40 |
| 33 KIM Jaesoon | | 1/1 | 100 | 1/1 | | | | | | | | | | | | | | | | | | | 10:10 |
| 34 KIM Byeongcheol | S | 5/6 | 83 | 0/1 | | 3/3 | | 2/2 | | | 3 | | | | 1 | 1 | | | | | | | 47:58 |
| 78 KIM Cheoljin | | | | | | | | | | | | | 3 | | | | | | | | | | 12:53 |
| 90 KIM Rakchan | S | 12/13 | 92 | 2/3 | 2/2 | | 5/5 | | 3/3 | | 4 | | 1 | 1 | 1 | 2 | | | | 1 | | | 39:38 |
| 97 KIM Taeung | | 1/2 | 50 | | 0/1 | | | 1/1 | | | | | 1 | | | | | 1 | | | | | 16:08 |
| 98 LEE Heejun | S | | | | | | | | | | | | | | 1 | | | | | | | | 44:21 |
| Team / bench | | | | | | | | | | | | | | | | | | | | | | | |
| UKUPNO | | 42/60 | 70 | 11/24 | 5/6 | 7/8 | 6/6 | 7/10 | 6/6 | 0/0 | 25 | 4 | 6 | 1 | 11 | 8 | 5 | 1 | 2 | 6 | 0 | 0 | |

| | Goalkeepers | | | | Sa | ives / s | hots | | | |
|----|------------------|-------|----|-----|------|----------|------|-----|------|-----|
| #. | Surname and name | Tot. | % | 9m | 6m | Wing | 7m | FB | Brk. | LD |
| 12 | KIM Minseok | 2/13 | 15 | 1/2 | 1/4 | 0/2 | 0/3 | 0/1 | 0/1 | |
| 98 | LEE Heejun | 10/29 | 34 | 1/3 | 2/7 | 1/5 | 0/2 | 3/5 | 3/7 | |
| | TOTAL | 12/42 | 29 | 2/5 | 3/11 | 1/7 | 0/5 | 5/6 | 3/8 | 0/0 |
| L | | 12/72 | 20 | 2/5 | 5/11 | 1/1 | 0/5 | 5/0 | 5/0 | 0/0 |

Coach: Manho Kim

Number of attacks: 61, Efficiency: 69%, Average Duration: 20.3 seconds

Attack by type of defense

| | Shots | 9m | 6m | Wing | TF | E7 | E2 |
|---------------|-------|------|-----|------|----|----|----|
| On def. 6-0 | 11/14 | 5/8 | 3/3 | 2/2 | 4 | 1 | 0 |
| On def. 5-1 | 15/23 | 5/12 | 2/3 | 4/4 | 6 | 5 | 1 |
| On def. 3-2-1 | 1/3 | 1/2 | 0/0 | 0/1 | 0 | 0 | 0 |
| On def. 3-3 | 2/4 | 0/2 | 0/0 | 1/1 | 1 | 0 | 0 |
| Fastbreak | 7/10 | | | | 0 | 0 | 0 |

Attack with goalkeeper out

| | | Atta | Reaction | | | | |
|-------|------|------|----------|----|-----|-----|------|
| | Att. | Eff. | Shots | TF | FB | LD | Tot. |
| GK in | 61 | 69% | 42/60 | 11 | 3/8 | 0/0 | 3/8 |

GK out attack is counted if one part or whole attack was GK out

Attack with player superiority/minority

| | | Atta | Reaction | | | | |
|----------------|------|------|----------|----|-----------|-----|-----|
| | Att. | Eff. | FB | LD | Tot. | | |
| Superiority +1 | 8 | 75% | 6/6 | 1 | 0/0 | 0/0 | 0/0 |
| Normal | 31 | 74% | 23/33 | 5 | 1/3 | 0/0 | 1/3 |
| Minority -1 | 13 | 54% | 7/11 | 3 | 1/2 | 0/0 | 1/2 |
| Minority -2 | 2 | 50% | 1/2 | 1 | 0/2 0/0 0 | | |

Player superiority counted at the end of attack (in case it changes during attack)

Defense by type

| | Total | 9m | 6m | Wing | Stl. | C7 | 2m |
|------------|-------|-----|-----|------|------|----|----|
| Def. 6-0 | 3/8 | 0/2 | 1/2 | 1/1 | 2 | 1 | 2 |
| Def. 5-1 | 6/14 | 0/1 | 3/6 | 2/4 | 2 | 1 | 2 |
| Def. 3-2-1 | 7/7 | 1/1 | 3/3 | 1/1 | 1 | 2 | 0 |
| Def. 3-3 | 6/9 | 2/3 | 1/1 | 2/2 | 3 | 1 | 2 |
| Fastbreak | 3/8 | | | | 0 | 0 | 0 |

Defense with opponent goalkeeper out

| | | Atta | Reaction | | | | |
|-------|------|------|----------|------|-----|------|------|
| | Att. | Eff. | Shots | TF | FB | LD | Tot. |
| GK in | 62 | 48% | 30/51 | 7/10 | 0/0 | 7/10 | |

Defense with player superiority/minority

| | | Atta | Reaction | | | | |
|----------------|------|------|----------|----|------|-----|-----|
| | Att. | Eff. | FB | LD | Tot. | | |
| Minority -2 | 2 | 0% | 0/3 | 0 | 1/1 | 0/0 | 1/1 |
| Minority -1 | 14 | 57% | 8/14 | 5 | 1/2 | 0/0 | 1/2 |
| Normal | 31 | 52% | 16/25 | 10 | 3/5 | 0/0 | 3/5 |
| Superiority +1 | 7 | 43% | 3/4 | 2 | 2/2 | 2/2 | |

| # | Jersey number | Tot. | Total shooting | 6m | 6m (line) shooting | 9m | 9m shooting | Wng | Wing shooting | FB | Fastbreak sh. | 7m | 7m penalty sh. |
|------|------------------|------|-------------------|-------|---------------------|-------|-------------------|----------|------------------|------|------------------|-----|------------------|
| Brk. | Breakthrough sh. | LD | Long distance sh. | As. | Assists | PC | Pass clear chance | E7 | Eearned 7m pen. | TF | Technical faults | St. | Steals |
| 2m | 2m punishments | C7. | Commited 7m | E2 | Eearned 2m pun. | YC. | Yellow cards | R/B | Red/Blue cards | Blk. | Blocks | S | Starting Line-up |
| | | | | Handl | ball statistics and | lives | core by Toma-soft | t Itd (\ | www.toma-soft.hr | ·) | | | |



2019 IHF Men's Junior (U21) World Championship

Pontevedra / Vigo (Spain)

Group B



Match Team Statistics Match No. 30

Nigeria 30 - 42 Korea

(19 - 21) (11 - 21)

19.7.2019. 10:00 Attendance: 80 As Travesas Sports Hall

Referees: Hussain Almawt (BRN) / Sameer Marhoon (BRN)

Shot distribution by player

| 11 S. Jeong | 13 J. Shin | 20 J. Jeon | 22 Y. Jeon | 23 T. Kang | 24 B. Ko | 26 J. Kim |
|-------------|------------|------------------|------------|------------|-----------------------------|----------------|
| 1/1 | 2/2 | 1/1 | 0/1 1/1 | 2/3 | 1/1 | 1/1 1/1 |
| 1/1 0/1 | | | | 2/3 0/1 | | |
| | 0/1 1/1 | 2/2 | 1/1 | 5/5 0/1 | | 0/1 1/1 |
| | 1 miss. | <u> </u> | | 2 block | | 1 post 1 miss. |
| | | | | | | |
| 30 Y. Lee | 31 S. Baek | 33 J. Kim | 34 B. Kim | 78 C. Kim | 90 R. Kim | 97 T. Kim |
| 30 Y. Lee | 31 S. Baek | 33 J. Kim | 34 B. Kim | 78 C. Kim | 90 R. Kim 4/4 2/2 | 97 T. Kim |
| 30 Y. Lee | 31 S. Baek | | 34 B. Kim | 78 C. Kim | | 97 T. Kim |
| 30 Y. Lee | | | 34 B. Kim | 78 C. Kim | | |

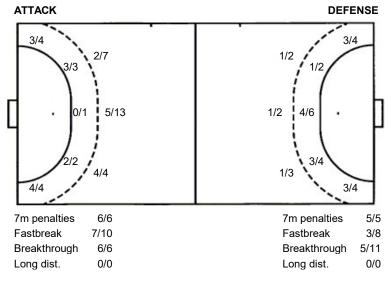
| _ | | | |
|---|----|----|---|
| T | 01 | ٢A | L |

| 9/9 | 0/1 | 8/9 | | | | | | | | | |
|----------|------------------------|-------|--|--|--|--|--|--|--|--|--|
| 3/5 | 0/1 | 0/2 | | | | | | | | | |
| 10/12 | | 12/14 | | | | | | | | | |
| 3 post 2 | 3 post 2 miss. 2 block | | | | | | | | | | |

Saves distribution goalkeepers

| 12 M. | Kim | | 98 H. Lee | | | | | | TOTAL | | | | |
|-------|-----|-----|-----------|-----|-----|-----|--|-----|-------|-----|--|--|--|
| 0/1 | 1/1 | 0/2 | | 1/1 | | 1/3 | | 1/2 | 1/1 | 1/5 | | | |
| | | 1/2 | | 1/2 | 2/2 | 2/3 | | 1/2 | 2/2 | 3/5 | | | |
| 0/3 | | 0/1 | | 1/6 | 0/3 | 1/8 | | 1/9 | 0/3 | 1/9 | | | |

Shots by position



Shooting statistics

| Position | Goals | Sav. | Miss. | Post | Blk. | Total | % |
|--------------|-------|------|-------|------|------|-------|-----|
| Back (9m) | 11 | 7 | 2 | 2 | 2 | 24 | 46 |
| Line (6m) | 5 | 1 | 0 | 0 | 0 | 6 | 83 |
| Wing | 7 | 1 | 0 | 0 | 0 | 8 | 88 |
| 7m penalties | 6 | 0 | 0 | 0 | 0 | 6 | 100 |
| Fastbreak | 7 | 2 | 0 | 1 | 0 | 10 | 70 |
| Breakthrough | 6 | 0 | 0 | 0 | 0 | 6 | 100 |
| Total | 42 | 11 | 2 | 3 | 2 | 60 | 70 |

| # | Jersey number | Tot. | Total shooting | 6m | 6m (line) shooting | 9m | 9m shooting | Wng | Wing shooting | FB | Fastbreak sh. | 7m | 7m penalty sh. |
|------|---|------|-------------------|-----|--------------------|-----|-------------------|-----|-----------------|------|------------------|-----|------------------|
| Brk. | Breakthrough sh. | LD | Long distance sh. | As. | Assists | PC | Pass clear chance | E7 | Eearned 7m pen. | TF | Technical faults | St. | Steals |
| 2m | 2m punishments | C7. | Commited 7m | E2 | Eearned 2m pun. | YC. | Yellow cards | R/B | Red/Blue cards | Blk. | Blocks | S | Starting Line-up |
| | Handball statistics and livescore by Toma-soft ltd (www.toma-soft.hr) | | | | | | | | | | | | |



2019 IHF Men's Junior (U21) World Championship

Pontevedra / Vigo (Spain)

Group B



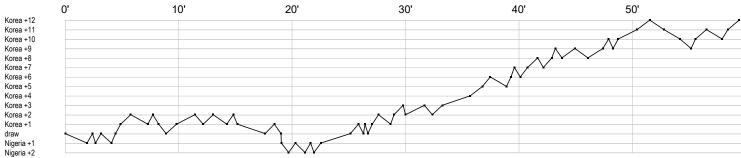
Match Team Statistics Match No. 30

Nigeria 30 - 42 Korea

(19 - 21) (11 - 21)

19.7.2019. 10:00 Attendance: 80 As Travesas Sports Hall

Referees: Hussain Almawt (BRN) / Sameer Marhoon (BRN)



Nigeria

| • | | | | | | | | | | | | | | | | | | | | | | |
|---------------|-----|-------|------|-----|---|-----|------|-------|------|-----|-----|-----|-----|-------|------|-------|-----|------|-----|-----|------|--------|
| 2 Mohammed D | t | ft | g | t | р | a g | С | g | t pp | g | | | р | | а | p | g | t | | | а | р |
| 4 Owolabi I | g | р | | у | t | g | | | | | | | | t | | fg | a t | | f f | | | ftr |
| 7 Anas M | | g f | gg | | g | t | g g | | | | | | | С | a t | а | | b pp | | t e | g g | а |
| 10 Cole G | | | | | | | | | | | | | | | f | | | i | f | | | |
| 11 Ataboh A | | C | : i | | | а | f | a a | f 2 | | g | р | | f | | f | | | | | | |
| 12 Solomon M | srı | r rrr | sr s | r r | r | r | r | r r | r r | rrr | r r | r | r | r r r | s rr | | r | sr | r r | r r | | |
| 14 Usman S | | | | | | | g | | f f | | | | | | g | | t | gi f | g p | | a g | igf |
| 17 Ibrahim J | | | | | | | | | | | ie | | | | | | | f | | | | |
| 19 Terrumun S | | | | | | | | r | | | | | | | r | sr rr | s | | | | SS I | rss rr |
| 21 Rotibi V | g | | X á | 1 | у | р | l | o c g | | t | | t g | f | | g | t | | | | С | | |
| 25 Hassan N | а | | t e | | е | | pa e | g | р | g | g f | f | i i | t pt | | | | | х | | | f |
| 30 Agada A | | | | | С | | | у | | | | | | | | | | | | r | | |
| | | | | | | | | | | | | | | | | | | | | | | |

Korea

| 11 Jeong S | | | | | | | | t | g g | а | a f |
|------------|---------|-------|-----|-------|---------|--------|----------------------|--------|--------|---------|--------------|
| 12 Kim M | | | r | r | rrr r r | s | | | | | r rrsart |
| 13 Shin J | g y | | | | | g l | ba g <mark>2c</mark> | | | | fp f |
| 20 Jeon J | | | | | | р | g | g | ba g | b | |
| 22 Jeon Y | a | е | | | | | | | а | f ba2 g | g p |
| 23 Kang T | fg | ff g | g y | a t | tt a | а | а | g | f ga | t2 f | g bg c g f g |
| 24 Ko B | | | | | | | | | gt | a | 2 |
| 26 Kim J | | р | a c | t f | | g ag | f g | 2 | f a a | | |
| 30 Lee Y | | | | | | | | | | | |
| 31 Baek S | | c f | | | С | f | | | | | |
| 33 Kim J | | | | | | | | | | I | g |
| 34 Kim B | g | а | g | | | g | a b | а | | g tfg | |
| 78 Kim C | | | е | | е | | | e | | | |
| 90 Kim R | gb | g 2 | a g | g e | g g g | b gi a | g a | a tgfg | g g | | |
| 97 Kim T | | | | | | | | | | g e | f x |
| 98 Lee H | rr tsrs | r r r | | r r s | | ss rr | r r | r | rrsrsr | rs srs | |

| In game | g Goal scored | f Missed shot | a Assist | t Technical faults | b Steal | | | | | |
|---|---------------|-------------------|-------------------------|--------------------|-----------------|--|--|--|--|--|
| 2 2min suspension | e Eearned 7m | c Commited 7m | y Yellow card | r Red Card | k Blue card | | | | | |
| i Eearned 2min. | x Block | 4 4min suspension | p Pass for clear chance | s Saved shot | r Received goal | | | | | |
| Handball statistics and livescore by Toma-soft ltd (www.toma-soft.hr) | | | | | | | | | | |