

Placement Match 5-6



Match Team Statistics Match No. 28

Martinique 26 - 27 Mexico

(10 - 15) (16 - 12)

14.4.2019. 16:00 Attendance: Pabellon de Balonmano

Referees: German Araujo (URU) / Nicolas Perdomo (URU)

Martinique

Players						ıls / sh						Atta				Def				Ities	ТР
# Surname and name	S	Tot.	%	9m	6m	Wing	7m	FB	Brk.	LD	As.	E7	E2	TF	St.	C7	Blk	YC	2m	RC B	C 'F
1 PAIN Mathieu	S	0/1	0							0/1	2										23:4
2 CHARLERY Jimmy																					3:0
3 TRAMMA Steeve		8/10	80		4/6			4/4					1	3	2				1		48:1
4 LOREDON Lyvan	S	0/1	0					0/1						1	1						14:2
5 ALIKER Florian																					
6 JOSEPHINE Yvann		2/5	40	0/1		2/4								4		1					22:1
7 JOSEPH MATHURIN Tayrick		2/7	29	1/1		0/5		1/1			2			5	1						40:2
8 ATHANASE Johann	S	4/7	57	2/5					2/2		1		2	1			2				60:0
9 SAUSSAY Marc Alexandre	S	3/4	75			0/1		1/1	2/2		1			1							40:0
10 SAMOT Steff	S	0/2	0	0/1	0/1						1			2		1			1		42:3
11 COLONETTE Kevin																					
12 THINE Tremalnaick																					36:2
13 MARSILLON Dylan	S	4/5	80	1/2				1/1	1/1	1/1	4			4			1				60:0
14 ARISTIL Nathan	S	3/5	60			1/3		2/2						2	1						29:0
Team / bench																					
UKUPNO		26/47	55	4/10	4/7	3/13	0/0	9/10	5/5	1/2	11	0	3	23	5	2	3	0	2	0	0

	Goalkeepers Saves / shots									
#.	Surname and name	Tot.	%	9m	6m	Wing	7m	FB	Brk.	LD
1	PAIN Mathieu	12/29	41	6/9	2/5	2/4	0/1	1/6	1/4	
12	THINE Tremalnaick	4/14	29	2/4	0/1	1/1	0/1	1/5	0/2	
	TOTAL	16/43	37	8/13	2/6	3/5	0/2	2/11	1/6	0/0

Coach: Mickael Borry

Number of attacks: 66, Efficiency: 39%, Average Duration: 20,8 seconds

Attack by type of defense

, ,,							
	Shots	9m	6m	Wing	TF	E 7	E2
On def. 6-0	8/24	1/6	3/5	3/12	21	0	3
On def. 5-1	6/8	2/3	0/0	0/1	0	0	0
On def. 4-2	2/3	1/1	1/2	0/0	2	0	0
On def. press.	0/0	0/0	0/0	0/0	0	0	0
Fastbreak	9/10				0	0	0

Attack with goalkeeper out

		Reaction					
	Att.	Eff.	Shots	TF	FB	LD	Tot.
GK in	66	39%	26/47	23	9/11	0/0	9/11

GK out attack is counted if one part or whole attack was GK out

Attack with player superiority/minority

		Atta	Reaction				
	Att.	Eff.	Shots	TF	FB	LD	Tot.
Superiority +1	10	50%	5/12	1	0/0	0/0	0/0
Normal	48	40%	19/29	20	9/11	0/0	9/11
Minority -1	6	17%	1/3	2	0/0	0/0	0/0

Player superiority counted at the end of attack (in case it changes during attack)

Defense by type

	Total	9m	6m	Wing	Stl.	C7	2m
Def. 6-0	12/26	4/13	3/4	1/5	4	1	1
Def. 5-1	4/10	1/6	1/2	1/1	0	1	1
Def. 4-2	0/3	0/1	0/0	0/0	0	0	0
Def. press.	0/0	0/0	0/0	0/0	1	0	0
Fastbreak	9/11				0	0	0

Defense with opponent goalkeeper out

		Reaction					
	Att.	Eff.	Shots	TF	FB	LD	Tot.
GK out (7 on 6)	0	0%	0/0	0	0/0	0/0	0/0
GK in	64	42%	27/51	21	9/10	1/2	10/12

Defense with player superiority/minority

		Atta	Reaction				
	Att.	Eff.	Shots	TF	FB	LD	Tot.
Minority -1	5	80%	4/4	2	0/1	0/0	0/1
Normal	49	45%	22/37	15	8/8	0/0	8/8
Superiority +1	9	0%	0/9	4	1/1	1/2	2/3



Placement Match 5-6



Match Team Statistics Match No. 28

Martinique 26 - 27 Mexico

(10 - 15) (16 - 12)


14.4.2019. 16:00 Attendance: Pabellon de Balonmano

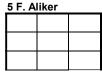
Referees: German Araujo (URU) / Nicolas Perdomo (URU)

Shot distribution by player

2 J. Ch	arlery	





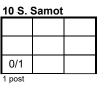


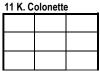
6 Y. Josephine					
1/1					
0/1		1/1			
1 miss. 1	block				

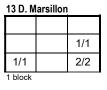
7 T. Jos	7 T. Joseph Mathurin						
0/1		1/1					
0/3							
		1/1					
1 post							



9 M. Saussay						
0/1						
		3/3				







14 N. A	ristil	
0/1		1/1
1/1		1/1
1 miss.		

TOTA	L	
0/2		3/3
1/6		5/6
7/11		10/10
2 nost /	mice 2 h	lock

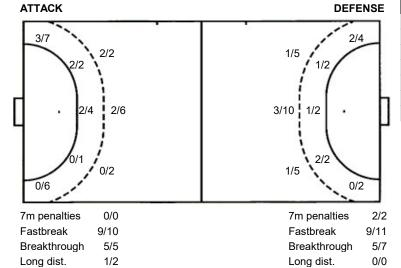
Saves distribution goalkeepers

1 M. P	ain	
2/3		0/2
4/4		1/2
4/9	0/1	0/4

12 T.	Thine	
1/1		0/4
0/1		
3/5		0/3

TOTAL											
3/4		0/6									
4/5		1/2									
7/14	0/1	0/7									

Shots by position



Shooting statistics

Position	Goals	Sav.	Miss.	Post	Blk.	Total	%
Back (9m)	4	2	1	1	2	10	40
Line (6m)	4	3	0	0	0	7	57
Wing	3	7	2	1	0	13	23
7m penalties	0	0	0	0	0	0	0
Fastbreak	9	0	1	0	0	10	90
Breakthrough	5	0	0	0	0	5	100
Total	25	12	4	2	2	45	56



Placement Match 5-6



Match Team Statistics Match No. 28

Martinique 26 - 27 Mexico

(10 - 15) (16 - 12)

14.4.2019. 16:00 Attendance: Pabellon de Balonmano

Referees: German Araujo (URU) / Nicolas Perdomo (URU)

Mexico

Players					Goa	ıls / sh	ots					Atta	ıck			Def.		P	ena	Ities		TP
# Surname and name	S	Tot.	%	9m	6m	Wing	7m	FB	Brk.	LD	As.	E7	E2	TF	St.	C7	Blk	YC	2m	RC E	3C	IF
1 ZARCO GOMEZ Ricardo Donovan																						10:29
2 MARTINEZ MARQUEZ Andres Sebastian		3/8	38	2/7					1/1		2	1		2	1				2			55:26
3 RIVAS ALEMAN Jose Roberto																						
4 HUERTA Carlos Alonso																						
6 GUERRERO OLVERA Sergio Enrique																						
7 GOMEZ RUIZ Joshep Jesus	S	3/4	75		1/1	0/1		1/1	1/1		1			3								56:05
8 AMEZCUA ALCARAZ Roberto Carlos		1/2	50	0/1					1/1					2								14:18
9 BAYARDO FERNANDEZ Israel Alejandro	S	0/3	0	0/3							1	1	1	6								39:36
10 MARQUEZ CANO Daniel Ubaldo		2/5	40	1/2	1/3									1					1			31:22
13 MORALES DIAZ Sayyed Ricardo	S	8/11	73	0/1	1/1	1/2	2/2	3/4	1/1		3			2	3				1			59:45
14 RAMIREZ CHAVEZ Jesus Alberto	S	0/1	0			0/1								1			1					28:31
16 ROCHA AGUILAR Israel de Marco	S													1								45:20
18 ORTIZ LEON Luis Fernando	S	5/9	56	0/1		1/2		3/4	1/2		1			2	1							32:29
23 RODRIGUEZ SOSA Fernando Ivan	S	5/9	56	2/5	1/1			2/2	0/1		4			1	2		1					46:39
Team / bench																						
UKUPNO		27/52	52	5/20	4/6	2/6	2/2	9/11	5/7	0/0	12	2	1	21	7	0	2	0	4	0	0	

	Goalkeepers		Saves / shots							
#.	Surname and name	Tot.	%	9m	6m	Wing	7m	FB	Brk.	LD
1	ZARCO GOMEZ Ricardo Donovan	3/13	23	1/1	0/3	2/2		0/6		0/1
16	ROCHA AGUILAR Israel de Marco	9/25	36	1/5	3/4	5/8		0/3	0/5	
	TOTAL	12/38	32	2/6	3/7	7/10	0/0	2/9	0/5	0/1

Coach: Angel Rojas Rodriguez

Number of attacks: 65, Efficiency: 42%, Average Duration: 34,3 seconds

Attack by type of defense

	Shots	9m	6m	Wing	TF	E7	E2
On def. 6-0	12/26	4/13	3/4	1/5	11	1	0
On def. 5-1	4/10	1/6	1/2	1/1	8	1	1
On def. 4-2	0/3	0/1	0/0	0/0	2	0	0
Fastbreak	9/11				0	0	0

Attack with goalkeeper out

		Atta	ick	Reaction			
	Att.	Eff.	Shots	TF	FB	LD	Tot.
GK out pl. minority	1	0%	0/1	0	0/0	0/0	0/0
GK in	64	42%	27/51	21	9/10	1/2	10/12

GK out attack is counted if one part or whole attack was GK out

Attack with player superiority/minority

	,														
		Atta	ack	Reaction											
	Att.	Eff.	Shots	TF	FB	LD	Tot.								
Superiority +1	5	80%	4/4	2	0/1	0/0	0/1								
Normal	49	45%	22/37	15	8/8	0/0	8/8								
Minority -1	9	0%	0/9	4	1/1	1/2	2/3								

Player superiority counted at the end of attack (in case it changes during attack)

Defense by type

	Total	9m	6m	Wing	Stl.	C7	2m
Def. 6-0	8/24	1/6	3/5	3/12	1	0	4
Def. 5-1	6/8	2/3	0/0	0/1	6	0	0
Def. 4-2	2/3	1/1	1/2	0/0	0	0	0
Def. press.	0/0	0/0	0/0	0/0	0	0	0
Fastbreak	9/10				0	0	0

Defense with opponent goalkeeper out

		Atta	ick		R	eactio	n
	Att.	Eff.	Shots	TF	FB	LD	Tot.
GK in	66	39%	26/47	23	9/11	0/0	9/11

Defense with player superiority/minority

		Atta	ick		R	eactio	n
	Att.	Eff.	Shots	TF	FB	LD	Tot.
Minority -1	10	50%	5/12	1	0/0	0/0	0/0
Normal	48	40%	19/29	20	9/11	0/0	9/11
Superiority +1	6	17%	1/3	2	0/0	0/0	0/0



Placement Match 5-6



Match Team Statistics Match No. 28

Martinique 26 - 27 Mexico

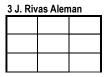
(10 - 15) (16 - 12)

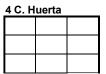
14.4.2019. 16:00 Attendance: Pabellon de Balonmano

Referees: German Araujo (URU) / Nicolas Perdomo (URU)

Shot distribution by player

2 A. Ma	rtinez N	larquez
0/1		
0/2		3/3
1 miss 1	1 block	





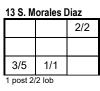


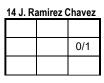
7 J. Go	mez Ru	iz
		1/1
1/1		
1/1		
1 post		

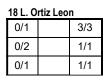
8 R. An	nezcua /	Alcaraz
0/1		
		1/1



0/1	
2/3	







23 F. R	odrigue	z Sosa
1/1		
1/2		2/2
2 miss.	1 block 1/	1 lob

TOTA	<u> </u>	
1/4		6/6
1/5		1/2
7/14	1/1	7/7
2 post 4	miss. 3 b	lock 3/4

lob

Saves distribution goalkeepers

1 R. Zarco Gomez

1/1 0/3	3
1/5 0/3	3

16 I. R Aguila	
1/1	0/3
4/5	1/3
3/6	0/7

TOTA	L	
2/2		0/3
5/6		1/6
4/11		0/10

Shots by position

ATTACK DEFENSE 0/2 0/6 0/2 1/5 0/1 1/2 **!** 3/10 2/6 2/4 2/2 3/7

7m penalties	2/2
Fastbreak	9/11
Breakthrough	5/7
Long dist.	0/0

Shooting statistics

9									
Position	Goals	Sav.	Miss.	Post	Blk.	Total	%		
Back (9m)	5	8	3	1	3	20	25		
Line (6m)	4	2	0	0	0	6	67		
Wing	2	3	0	1	0	6	33		
7m penalties	2	0	0	0	0	2	100		
Fastbreak	9	2	0	0	0	11	82		
Breakthrough	5	1	1	0	0	7	71		
Total	27	16	4	2	3	52	52		

#	Jersey number	Tot.	Total shooting	6m	6m (line) shooting	9m	9m shooting	Wng	. Wing shooting	FB	Fastbreak sh.	7m	7m penalty sh.
Brk.	Breakthrough sh.	LD	Long distance sh.	As.	Assists	E 7	Eearned 7m pen.	TF	Technical Faults	St.	Steals	2m	2m punishments
C7.	Commited 7m	E2	Eearned 2m pun.	YC.	Yellow cards	RC	Red cards	BC	Blue cards	Blk.	Blocks	S	Starting Line-up

7m penalties

Breakthrough

Fastbreak

Long dist.

0/0

9/10

5/5

1/2