

Placement Round P



Match Team Statistics
Match No. 25

# Dominica 22 - 17 Trinidad Tobago

(9 - 4) (13 - 13)

14.4.2019. 10:00 Attendance: Pabellon de Balonmano

Referees: Yeison Manuel Agramonte (DOM) / Luis Lauri De Jesus (DOM)

#### **Dominica**

Players					Goa	als / sh	ots					Atta	ck			Def.		F	ena	Ities	ТР
# Surname and name	S	Tot.	%	9m	6m	Wing	7m	FB	Brk.	LD	As.	E7	E2	TF	St.	C7	Blk	YC	2m	RC B	C 'F
1 DAILEY Shern	S																				53:55
2 TOUSSAINT Caleb																					6:02
9 BELLOT Cleve		0/1	0	0/1																	6:27
10 VIDAL Norton	S	1/4	25			0/1			1/3					5	1			1	1		54:31
11 JOHN Errolson	S													2							4:40
12 LEE Kimanie																					6:48
14 SEBASTIEN Nathan	S	7/14	50	2/2		3/7			2/4	0/1				6		1					60:00
15 BELLOT Jayvie		5/9	56		1/2				4/7			1	1	3	3				1	1	42:57
16 REGY Camille	S	5/12	42	2/7				1/1	2/4		2			5	1						56:22
17 REEFE Keaun		1/2	50			1/2															35:32
18 BOLAND Ethan	S	3/8	38	0/3		0/2	2/2		1/1			2		7	2	1					60:00
20 PAUL Lenny																					
21 DAISEY Jason																					
22 VIDAL Clevon	S	0/4	0	0/2			0/1		0/1					3							20:41
Team / bench				•		•															
UKUPNO		22/54	41	4/15	1/2	4/12	2/3	1/1	10/20	0/1	2	3	1	31	7	2	0	1	2	1	0

	Goalkeepers				Sa	ives / s	hots			
#.	Surname and name	Tot.	%	9m	6m	Wing	7m	FB	Brk.	LD
1	DAILEY Shern	15/26	58	2/2		6/10	1/1	2/3	4/9	0/1
2	TOUSSAINT Caleb	0/6	0		0/1		0/1	0/1	0/3	
	TOTAL	15/32	47	2/2	0/1	6/10	1/2	2/4	4/12	0/1

Coach: Felix Wilson

Number of attacks: 63, Efficiency: 35%, Average Duration: 32,0 seconds

## Attack by type of defense

	Shots	9m	6m	Wing	TF	<b>E</b> 7	E2
On def. 6-0	2/11	1/6	1/1	0/2	8	0	0
On def. 5-1	17/38	3/9	0/1	4/10	22	3	1
On def. press.	0/0	0/0	0/0	0/0	1	0	0
Fastbreak	1/1				0	0	0

#### Attack with goalkeeper out

		Atta	Reaction				
	Att.	Eff.	Shots	TF	FB	LD	Tot.
GK in	62	35%	22/54	30	2/5	1/1	3/6
GK in					/	/	0/0

GK out attack is counted if one part or whole attack was GK out

### Attack with player superiority/minority

		Atta	ack		Reaction			
	Att.	Eff.	Shots	TF	FB	LD	Tot.	
Superiority +1	3	0%	0/1	2	0/0	0/0	0/0	
Normal	25	40%	10/26	10	1/3	1/1	2/4	
Minority -1	4	50%	2/2	3	1/1	0/0	1/1	
Minority -2	2	50%	1/1	1	0/0	0/0	0/0	

Player superiority counted at the end of attack (in case it changes during attack)

## Defense by type

	Total	9m	6m	Wing	Stl.	<b>C7</b>	2m
Def. 6-0	2/5	0/0	0/0	1/2	4	0	0
Def. 5-1	11/30	0/7	1/1	3/11	3	2	2
Fastbreak	2/5				0	0	0

## Defense with opponent goalkeeper out

		Atta	ick		Reaction			
	Att.	Eff.	Shots	TF	FB	LD	Tot.	
GK in	62	27%	17/45	34	1/1	0/1	1/2	

### Defense with player superiority/minority

•	. •	•	•		. •		
		Atta	Reaction				
	Att.	Eff.	Shots	TF	FB	LD	Tot.
Minority -2	3	67%	2/3	1	0/0	0/0	0/0
Minority -1	3	33%	1/2	1	0/0	0/0	0/0
Normal	25	36%	9/20	12	0/0	0/1	0/1
Superiority +1	2	50%	1/2	0	0/0	0/0	0/0



Placement Round P



Match Team Statistics
Match No. 25

# Dominica 22 - 17 Trinidad Tobago

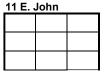
(9 - 4) (13 - 13)

14.4.2019. 10:00 Attendance: Pabellon de Balonmano

Referees: Yeison Manuel Agramonte (DOM) / Luis Lauri De Jesus (DOM)

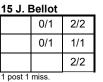
#### Shot distribution by player

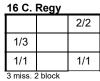
9 C. B	ellot		10 N. '	Vidal	
					1/1
				0/1	0/1
1 miss.			1 miss.		



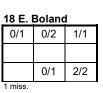


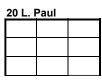
14 N. Sebastien						
		1/1				
2/2	0/4	4/5				
1 post 1 miss.						

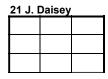




17 K. Reefe							
		1/1					
	0/1						







	22 C. Vidal							
	0/1	0/1						
•	2 miss.	•						

TOTA	L						
0/1	0/3	8/8					
1/3	0/1	1/1					
3/4 0/8 9/11							
2 nost 1	miss 2	hlock					

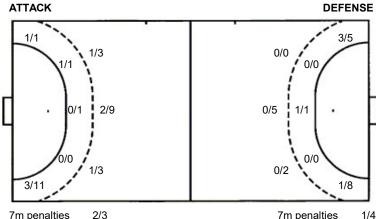
## Saves distribution goalkeepers

<u>1 S. D</u>	ailey	
5/6	2/2	2/8
	0/1	0/1
3/3	3/3	0/2

<u> 2 C. T</u>	oussai	int
		0/2
		0/4

TOTAL											
5/6	2/2	2/10									
	0/1	0/1									
3/3	3/3	0/6									

## Shots by position



7m penalties	2/3
Fastbreak	1/1
Breakthrough	10/20
Long dist.	0/1

7m penalties 1/4
Fastbreak 2/5
Breakthrough 8/14
Long dist. 1/1

## **Shooting statistics**

Position	Goals	Sav.	Miss.	Post	Blk.	Total	%
Back (9m)	4	3	6	0	2	15	27
Line (6m)	1	0	1	0	0	2	50
Wing	4	8	0	0	0	12	33
7m penalties	2	1	0	0	0	3	67
Fastbreak	1	0	0	0	0	1	100
Breakthrough	10	5	3	2	0	20	50
Total	22	17	10	2	2	53	42



Placement Round P



Match Team Statistics
Match No. 25

# Dominica 22 - 17 Trinidad Tobago

(9 - 4) (13 - 13)

14.4.2019. 10:00 Attendance: Pabellon de Balonmano

Referees: Yeison Manuel Agramonte (DOM) / Luis Lauri De Jesus (DOM)

# **Trinidad Tobago**

	Players						ls / sh						Atta	ck			Def.		P	ena	alties		TP
#	Surname and name	S	Tot.	%	9m	6m	Wing	7m	FB	Brk.	LD	As.	E7	E2	TF	St.	C7	Blk	YC	2m	RC E	C	IF
1	WALKER Mikail	S	1/3	33			1/3								3		1			1			41:27
3	PHILLIP Christoff		1/7	14	0/3		0/1	0/1		1/2					2	1							43:03
5	WYLIE Kareem														1		2						20:24
	KING Joshua	S	2/8	25	0/1		2/6			0/1			1		2	3			1				58:09
8	MARCANO Denzil																						
9	SCOTT Ronaldo		2/5	40	0/2			0/1		2/2			1	1	7	1							46:43
	BIGGART Derice	S	7/14	50	0/1			1/2	2/4	3/6	1/1		1	1	5	2		2					57:09
	TAITT Isaiah	S	0/1	0						0/1					3								15:22
	JACKSON Sherwin	S	3/5	60			1/3			2/2					9	1							45:16
22	GREENE Joshua	S														1							41:06
23	CUMMINGS Emmanuel											1											18:54
25	SOLOMON Stephawn	S	1/2	50		1/1			0/1						1	1							28:01
33	EASTMAN Kemuel											1			1	1							4:26
35	TIMOTHY Joel																						
	Team / bench					•																	
	UKUPNO		17/45	38	0/7	1/1	4/13	1/4	2/5	8/14	1/1	2	3	2	34	11	3	2	1	1	0	0	

	Goalkeepers		Saves / shots								
#.	Surname and name	Tot.	%	9m	6m	Wing	7m	FB	Brk.	TD	
22	GREENE Joshua	9/25	36	3/7	0/1	3/6	1/1	0/1	2/9		
23	CUMMINGS Emmanuel	9/15	60			5/6	0/2		3/6	1/1	
	TOTAL	18/40	45	3/7	0/1	8/12	1/3	2/1	5/15	1/1	

Coach: Kenwin Goden

Number of attacks: 62, Efficiency: 27%, Average Duration: 25,5 seconds

## Attack by type of defense

, , , ,							
	Shots	9m	6m	Wing	TF	E7	E2
On def. 6-0	2/5	0/0	0/0	1/2	13	0	0
On def. 5-1	11/30	0/7	1/1	3/11	19	3	2
On def. press.	0/0	0/0	0/0	0/0	2	0	0
Fastbreak	2/5				0	0	0

#### Attack with goalkeeper out

		Atta	Reaction				
	Att.	Eff.	Shots	TF	FB	LD	Tot.
GK in	62	27%	17/45	34	1/1	0/1	1/2

GK out attack is counted if one part or whole attack was GK out

### Attack with player superiority/minority

		•							
		Atta	ick		Reaction				
	Att.	Eff.	Shots	TF	FB	LD	Tot.		
Superiority +2	3	67%	2/3	1	0/0	0/0	0/0		
Superiority +1	3	33%	1/2	1	0/0	0/0	0/0		
Normal	25	36%	9/20	12	0/0	0/1	0/1		
Minority -1	2	50%	1/2	0	0/0	0/0	0/0		

Player superiority counted at the end of attack (in case it changes during attack)

## Defense by type

•	• •						
	Total	9m	6m	Wing	Stl.	<b>C</b> 7	2m
Def. 6-0	2/11	1/6	1/1	0/2	4	0	0
Def. 5-1	17/38	3/9	0/1	4/10	7	3	1
Def. press.	0/0	0/0	0/0	0/0	0	0	0
Fastbreak	1/1				0	0	0

## Defense with opponent goalkeeper out

		Attack				Reaction		
	Att.	Eff.	FB	LD	Tot.			
GK in	62	35%	22/54	30	2/5	1/1	3/6	
GK in					/	/	0/0	

#### Defense with player superiority/minority

		Attack				Reaction		
	Att.	Eff.	Shots	TF	FB	LD	Tot.	
Minority -1	3	0%	0/1	2	0/0	0/0	0/0	
Normal	25	40%	10/26	10	1/3	1/1	2/4	
Superiority +1	4	50%	2/2	3	1/1	0/0	1/1	
Superiority +2	2	50%	1/1	1	0/0	0/0	0/0	



Placement Round P



Match Team Statistics Match No. 25

# Dominica 22 - 17 Trinidad Tobago

(9 - 4) (13 - 13)

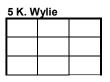
14.4.2019. 10:00 Attendance: Pabellon de Balonmano

Referees: Yeison Manuel Agramonte (DOM) / Luis Lauri De Jesus (DOM)

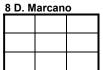
#### Shot distribution by player


1 M. V	Valker				
		1/1			
1 post 1 miss.					

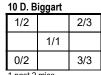
3 C. Phillip					
0/1		1/1			
0/1	0/1				
2 post 1	miss.				




6 J. K	ing		
0/2	0/1	1/2	
		1/1	
1 nost 1	miss		




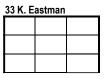




11 I. Taitt				
	0/1			





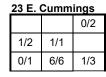


35 J. Timothy				

TOTAL					
1/6	0/2	8/10			
	1/1	1/1			
0/3	0/3	6/6			
7 post 6 miss.					

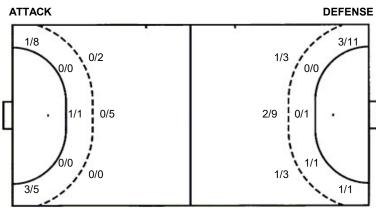
## Saves distribution goalkeepers

22 J. Greene					
1/1	3/3	0/6			
1/1		0/1			
1/3	2/2	1/8			



TOTAL					
1/1	3/3	0/8			
2/3	1/1	0/1			
1/4	8/8	2/11			

## Shots by position



7m penalties	1/4
Fastbreak	2/5
Breakthrough	8/14
Lona dist.	1/1

2/3 7m penalties Fastbreak 1/1 Breakthrough 10/20 Long dist. 0/1

## **Shooting statistics**

Position	Goals	Sav.	Miss.	Post	Blk.	Total	%
Back (9m)	0	2	4	1	0	7	0
Line (6m)	1	0	0	0	0	1	100
Wing	4	6	1	2	0	13	31
7m penalties	1	1	0	2	0	4	25
Fastbreak	2	2	0	1	0	5	40
Breakthrough	8	4	1	1	0	14	57
Total	16	15	6	7	0	44	36