

North American and Caribbean Emerging Nations

Dominican Republic (Santo Domingo)

Quarterfinal



Match Team Statistics Match No. 18

Mexico 25 - 35 United States of

America

11.4.2019. 20:00 Attendance: Pabellon de Balonmano

(7 - 14) (18 - 21)

Referees: Raymel Reyes (CUB) / Alexys Zuniga (CUB)

Mexico

	Players					Goa	als / sh	ots					Atta	ck			Def.		F	Pena	alties	ТР
#	Surname and name	S	Tot.	%	9m	6m	Wing	7m	FB	Brk.	LD	As.	E7	E2	TF	St.	C7	Blk	YC	2m	RC B	
1	ZARCO GOMEZ Ricardo Donovan																					12:40
2	MARTINEZ MARQUEZ Andres Sebastian	S	3/4	75	1/1					2/3			1	2	3							56:56
3	RIVAS ALEMAN Jose Roberto																					
4	HUERTA Carlos Alonso																					
6	GUERRERO OLVERA Sergio Enrique		1/1	100						1/1			1		1					1		13:2
	GOMEZ RUIZ Joshep Jesus		0/3	0			0/3								1							34:0
9	BAYARDO FERNANDEZ Israel Alejandro	S	2/9	22	2/7			0/1		0/1			3	1	6	1						50:12
10	MARQUEZ CANO Daniel Ubaldo	S	3/4	75	0/1	3/3									1		1					30:18
13	MORALES DIAZ Sayyed Ricardo		6/9	67			1/4	3/3			2/2	2			2				1			45:40
14	RAMIREZ CHAVEZ Jesus Alberto	S	2/4	50	0/1					2/3		2			2							31:52
16	ROCHA AGUILAR Israel de Marco	S																				42:15
	ORTIZ LEON Luis Fernando	S	1/3	33			1/3						1		2	1						42:4
23	RODRIGUEZ SOSA Fernando Ivan	S	4/5	80	2/3					2/2					1					1		29:27
25	AMEZCUA ALCARAZ Roberto Carlos		3/6	50	2/3			1/1		0/2				1						1		30:33
	Team / bench																					
	UKUPNO		25/48	52	7/16	3/3	2/10	4/5	0/0	7/12	2/2	4	6	4	19	2	1	0	1	3	0	ז

	Goalkeepers	Saves / shots								
#.	Surname and name	Tot.	%	9m	6m	Wing	7m	FB	Brk.	LD
1	ZARCO GOMEZ Ricardo Donovan	6/24	25	0/3	1/5	2/8	0/1	1/4	2/3	
16	ROCHA AGUILAR Israel de Marco	7/23	30	1/3	1/8	3/6		1/2	1/4	
	TOTAL	13/47	28	1/6	2/13	5/14	0/1	2/6	3/7	0/0

Coach: Angel Rojas Rodriguez

Number of attacks: 58, Efficiency: 43%, Average Duration: 35,2 seconds

Attack by type of defense

	Shots	9m	6m	Wing	TF	E7	E2
On def. 6-0	12/31	5/14	1/1	2/9	11	3	1
On def. 5-1	7/10	2/2	2/2	0/1	8	3	3
Fastbreak	0/0				0	0	0

Attack with goalkeeper out

		Atta	Reaction							
	Att.	Eff.	Shots	FB	LD	Tot.				
GK out (7 on 6)	6	83%	5/8	2	1/1	0/0	1/1			
GK in 52 38% 20/40 17 3/7 1/1 4/3										
GK out attack is counted if one part or whole attack was GK out										

Attack with player superiority/minority

		Atta	Reaction				
	Att.	Eff.	Shots	FB	LD	Tot.	
Superiority +1	16	44%	7/13	5	0/1	0/0	0/1
Normal	28	54%	15/25	8	3/5	1/1	4/6
Minority -1	4	25%	1/1	1	0/1	0/0	0/1

Player superiority counted at the end of attack (in case it changes during attack)

Defense by type

	Total	9m	6m	Wing	Stl.	C7	2m
Def. 6-0	18/30	4/8	7/9	5/9	2	1	2
Def. 5-1	11/14	1/1	4/4	4/6	0	0	1
Fastbreak	4/8				0	0	0

Defense with opponent goalkeeper out

		Atta	Reaction				
	Att.	Eff.	FB	LD	Tot.		
GK out (7 on 6)	6	83%	5/6	0	0/0	0/0	0/0
GK out pl. super.	5	40%	2/2	0	0/0	0/0	0/0
GK in	47	60%	28/47	13	0/0	2/2	2/2

Defense with player superiority/minority

		Atta	Reaction									
	Att.	Eff.	Shots	TF	FB	LD	Tot.					
Minority -1	4	100%	4/5	1	0/0	0/0	0/0					
Normal	27	67%	18/28	4	0/0	1/1	1/1					
Superiority +1	16	56%	9/14	3	0/0	1/1	1/1					

#	Jersey number	Tot.	Total shooting	6m	6m (line) shooting	9m	9m shooting	Wng	Wing shooting	FB	Fastbreak sh.	7m	7m penalty sh.
Brk.	Breakthrough sh.	LD	Long distance sh.	As.	Assists	E7	Eearned 7m pen.	TF	Technical Faults	St.	Steals	2m	2m punishments
C7.	Commited 7m	E2	Eearned 2m pun.	YC.	Yellow cards	RC	Red cards	BC	Blue cards	Blk.	Blocks	S	Starting Line-up
	Handball statistics and livescore by Toma-soft ltd (www.toma-soft.hr)												



North American and Caribbean Emerging Nations

Dominican Republic (Santo Domingo)

Quarterfinal



Match Team Statistics Match No. 18

Mexico 25 - 35 United States of

America

11.4.2019. 20:00 Attendance: Pabellon de Balonmano

(7 - 14) (18 - 21)

Referees: Raymel Reyes (CUB) / Alexys Zuniga (CUB)

Shot distribution by player

2 A. Ma	rtinez N	larquez	3 J. Rivas Aleman					
2/2		0/1						
		1/1						

uerta		6 S. G

4 C. H





2 miss

5		10 D. M	larquez	Cano
				2/3
	2/3			
		1/1		
1		1/1		

U. W	arquez	Callo
		2/3
1/1		

13 S. M	orales [Diaz
0/1		1/1
	2/2	
2/2	0/1	1/1
1 post		

14 J. Ramirez Chavez 0/1 1/2 1/1

18 L. O	rtiz Leo	n	23 F. Rodriguez							
0/1		1/2			3					
			1/1							
			1 miss.							

Sosa 3/3	25 R. A Alcaraz	mezcua z	1
	1/1		0/2
	0/1		2/2

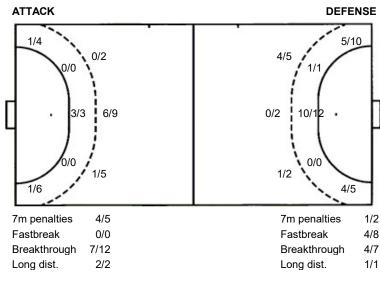
ΤΟΤΑ	L	-
3/9		10/17
1/2	2/2	
5/7	0/2	4/4
2 post 3	miss.	

Saves distribution goalkeepers

1 R. Z	arco G	iomez
0/3	0/1	1/5
		0/1
1/3	2/3	2/8

16 I. Rocha Aguilar 2/5 2/6 1/1 1/2 0/1					TOTAL							
				.	2/8	0/1	3/11					
	2/5	/5 2/6			1/1	1/2	0/2					
	1/1	1/2	0/1		1/6	2/4	2/12					
	0/3	0/1	0/4			-						

Shots by position



Shooting statistics

Position	Goals	Sav.	Miss.	Post	Blk.	Total	%
Back (9m)	7	7	2	0	0	16	44
Line (6m)	3	0	0	0	0	3	100
Wing	2	6	0	2	0	10	20
7m penalties	4	0	1	0	0	5	80
Fastbreak	0	0	0	0	0	0	0
Breakthrough	7	5	0	0	0	12	58
Total	23	18	3	2	0	46	50

#	Jersey number	Tot.	Total shooting	6m	6m (line) shooting	9m	9m shooting	Wng	Wing shooting	FB	Fastbreak sh.	7m	7m penalty sh.
Brk.	Breakthrough sh.	LD	Long distance sh.	As.	Assists	E7	Eearned 7m pen.	TF	Technical Faults	St.	Steals	2m	2m punishments
C7.	Commited 7m	E2	Eearned 2m pun.	YC.	Yellow cards	RC	Red cards	BC	Blue cards	Blk.	Blocks	S	Starting Line-up
				Hand	hall atotistics and	livoo	ooro by Tomo oo	Ft Ital (www.toma.coft.h	r)			



Dominican Republic (Santo Domingo)

Quarterfinal



Match Team Statistics Match No. 18

Mexico 25 - 35 United States of

America

11.4.2019. 20:00 Attendance: Pabellon de Balonmano

(7 - 14) (18 - 21)

Referees: Raymel Reyes (CUB) / Alexys Zuniga (CUB)

United States of America

	Players					Goa	als / sh	ots					Atta	ck					P	ena	lties	ТР
#	Surname and name	S	Tot.	%	9m	6m	Wing	7m	FB	Brk.	LD	As.	E7	E2	TF	St.	C7	Blk	YC	2m	RC BC	
2	MULLIGAN Patrick	S	3/5	60			2/3		1/2													26:10
3	BEN Liberty		1/3	33						1/3		2			1		1					21:5
4	COBA Javier	S	4/7	57			3/4		1/2	0/1		2			3	1						47:1
	LEE Michael		5/8	63			4/6		0/1	1/1		1		1		2						27:0
7	ZIMBER Sean		0/1	0	0/1							1										12:1
8	WHEATON Melvin		0/2	0			0/1		0/1						1		1			1		15:0
9	HINES Gary	S	1/2	50			0/1			1/1		2			3	1				1		39:32
	FOFANA Aboubakar	S	4/6	67	4/6							4								1		33:52
14	HUETER lan	S	2/3	67	1/2					1/1		5					1			1		46:24
16	FINCH Eric											1								1		13:19
17	BAUP Antoine		5/6	83		3/4			2/2				1	1	2	1	2		1			43:32
-	HUETER Patrick	S	4/5	80		3/4					1/1	1			2							40:10
	BINDERIS Alexander		6/7	86		5/5		1/2									1			2		19:5
20	SCHULTZE Hendrik	S										2			1							33:4
	Team / bench																					
	UKUPNO		35/55	64	5/9	11/13	9/15	1/2	4/8	4/7	1/1	21	1	2	13	5	6	0	1	7	0 0	

	Saves / shots												
Tot.	%	9m	6m	Wing	7m	FB	Brk.	LD					
6/15	40	3/5	0/2	2/2	0/2		1/3	0/1					
12/27	44	4/9	0/1	4/6	0/2		4/9						
18/42	43	7/14	0/3	6/8	0/4	2/0	5/12	0/1					
	6/15 12/27	6/15 40 12/27 44	6/15 40 3/5 12/27 44 4/9	Tot. % 9m 6m 6/15 40 3/5 0/2 12/27 44 4/9 0/1	Tot. % 9m 6m Wing 6/15 40 3/5 0/2 2/2 12/27 44 4/9 0/1 4/6	Tot. % 9m 6m Wing 7m 6/15 40 3/5 0/2 2/2 0/2 12/27 44 4/9 0/1 4/6 0/2	Tot. % 9m 6m Wing 7m FB 6/15 40 3/5 0/2 2/2 0/2 10/2 12/27 44 4/9 0/1 4/6 0/2 10/2	Tot. % 9m 6m Wing 7m FB Brk. 6/15 40 3/5 0/2 2/2 0/2 1/3 12/27 44 4/9 0/1 4/6 0/2 4/9					

Coach: Robert Hedin

Number of attacks: 58, Efficiency: 60%, Average Duration: 26,9 seconds

Attack by type of defense

	Shots	9m	6m	Wing	TF	E7	E2
On def. 6-0	18/30	4/8	7/9	5/9	11	1	2
On def. 5-1	11/14	1/1	4/4	4/6	2	0	0
Fastbreak	4/8				0	0	0

Attack with goalkeeper out

		Atta	Reaction				
	Att.	Eff.	Shots	FB	LD	Tot.	
GK out (7 on 6)	6	83%	5/6	0	0/0	0/0	0/0
GK out pl. minority	5	40%	2/2	0	0/0	0/0	0/0
GK in	47	60%	28/47	13	0/0	2/2	2/2

GK out attack is counted if one part or whole attack was GK out

Attack with player superiority/minority

		Atta	Reaction				
	Att.	Eff.	Shots	FB	LD	Tot.	
Superiority +1	4	100%	4/5	1	0/0	0/0	0/0
Normal	27	67%	18/28	4	0/0	1/1	1/1
Minority -1	16	56%	9/14	3	0/0	1/1	1/1

Player superiority counted at the end of attack (in case it changes during attack)

Defense by type

	Total	9m	6m	Wing	Stl.	C7	2m
Def. 6-0	12/31	5/14	1/1	2/9	2	3	3
Def. 5-1	7/10	2/2	2/2	0/1	3	3	4
Fastbreak	0/0				0	0	0

Defense with opponent goalkeeper out

		Atta	Reaction				
	Att.	Att. Eff. Shots TF				LD	Tot.
GK out (7 on 6)	6	83%	5/8	2	1/1	0/0	1/1
GK out pl. super.	0	0%	0/0	0	0/0	0/0	0/0
GK in	52	38%	20/40	17	3/7	1/1	4/8

Defense with player superiority/minority

		Atta	Reaction						
	Att.	Eff.	Shots	TF	FB	LD	Tot.		
Minority -1	16	44%	7/13	5	0/1	0/0	0/1		
Normal	28	54%	15/25	8	3/5	1/1	4/6		
Superiority +1	4	25%	1/1	1	0/1	0/0	0/1		

#	Jersey number	Tot.	Total shooting	6m	6m (line) shooting	9m	9m shooting	Wng	Wing shooting	FB	Fastbreak sh.	7m	7m penalty sh.
Brk.	Breakthrough sh.	LD	Long distance sh.	As.	Assists	E7	Eearned 7m pen.	TF	Technical Faults	St.	Steals	2m	2m punishments
C7.	Commited 7m	E2	Eearned 2m pun.	YC.	Yellow cards	RC	Red cards	BC	Blue cards	Blk.	Blocks	S	Starting Line-up
	Handball statistics and livescore by Toma-soft ltd (www.toma-soft.hr)												



North American and Caribbean Emerging Nations

Dominican Republic (Santo Domingo)

Quarterfinal



Match Team Statistics Match No. 18

Mexico 25 - 35 United States of

11.4.2019. 20:00 Attendance: Pabellon de Balonmano

America (7 - 14) (18 - 21)

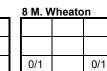
/1

Referees: Raymel Reyes (CUB) / Alexys Zuniga (CUB)

Shot distribution by player

2 P. Mulliga	n		<u>3 L. B</u>	en		 4 J. C	oba		<u>6 M.</u>	Lee		<u>7 S</u>
	C	0/1	1/1			1/2		2/2	1/1			
									0/1	0/1		
1/*	1 2	2/2		0/1	0/1	1/1	0/1		2/2		2/2	1
1 post						 1 miss.			1 post			1 mis
10 A. Fofa	na		14 I. H	lueter		17 A. I	Baup		18 P	. Huet	er	19 A

7 S. Z	imber	
1 mice		



9 G. H	lines	
		1/1
0/1 lob	-	

10 A.	Fofana	1	 14 I. H	lu
0/1				
		4/4		

miss

	17	A. Ba	aup		 18 P. I	Hue
1/1	1/	1	1/1	2/3	1/1	
				1/1		1

19 A. Binderis										
2/3	1	/1								
				1/1						
	2	2/2		2/2						
	1 n	niss.								

TOTAL										
6/8	1/1	8/11								
0/1	1/2	2/2								
5/6	2/4	10/12								
2 post 5 miss, 0/1 lob										

Saves distribution goalkeepers

1 miss

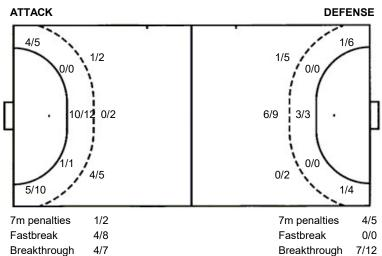
16 E. Finch					20 H. S	Schult	ze	TOTAL					
ſ	3/5		2/6		3/4		5/11	6/9		7/17			
ſ		0/1			1/2	0/1		1/2	0/2				
	0/1	1/1	0/1		2/6	1/1	0/3	2/7	2/2	0/4			

1/1

Shots by position

Long dist.

1/1



Shooting statistics

Position	Goals	Sav.	Miss.	Post	Blk.	Total	%
Back (9m)	5	1	3	0	0	9	56
Line (6m)	11	2	0	0	0	13	85
Wing	9	5	0	1	0	15	60
7m penalties	1	0	1	0	0	2	50
Fastbreak	4	2	1	1	0	8	50
Breakthrough	4	3	0	0	0	7	57
Total	34	13	5	2	0	54	63

#	Jersey number	Tot.	Total shooting	6m	6m (line) shooting	9m	9m shooting	Wng	Wing shooting	FB	Fastbreak sh.	7m	7m penalty sh.
Brk.	0		Long distance sh.				Eearned 7m pen.						2m punishments
C7.	Commited 7m	E2	Eearned 2m pun.	YC.	Yellow cards	RC	Red cards	вс	Blue cards	Blk.	Blocks	S	Starting Line-up
Handball statistics and livescore by Toma-soft ltd (www.toma-soft.hr)													

2/2

Long dist.