

Group B



Match Team Statistics
Match No. 6

Martinique 55 - 9 Trinidad Tobago

(26 - 6)(29 - 3)

9.4.2019. 16:00 Attendance: Pabellon de Balonmano

Referees: Charles Mainville (CAN) / Jeremy Deschamps (CAN)

Martinique

Players					Goa	ıls / sh	ots					Atta	ck			Def.		P	ena	alties	,	TP
# Surname and name	S	Tot.	%	9m	6m	Wing	7m	FB	Brk.	LD	As.	E7	E2	TF	St.	C7	Blk	YC	2m	RC	вс	15
1 PAIN Mathieu	S	0/1	0							0/1	3			1								30:00
2 CHARLERY Jimmy		4/5	80		1/2			3/3			1				1				1			20:43
3 TRAMMA Steeve	S	6/7	86	0/1	3/3				3/3		2	1	3	1	1							32:07
4 LOREDON Lyvan	S	6/8	75			3/5		3/3			1	1	1	2								23:37
5 ALIKER Florian		2/2	100	2/2							1	2	1		1							22:33
6 JOSEPHINE Yvann		3/5	60	0/1		1/2		2/2			3			2								29:29
7 JOSEPH MATHURIN Tayrick		9/11	82			5/7		4/4						2								36:23
8 ATHANASE Johann	S										3		1	1	2							35:58
9 SAUSSAY Marc Alexandre		5/5	100					1/1	4/4		1	2	2	2	1	1		1	2			31:33
10 SAMOT Steff	S	6/9	67	3/5				1/2	2/2		6			3	1				1			42:13
11 COLONETTE Kevin		1/1	100		1/1									1					1			15:22
12 THINE Tremalnaick		0/1	0	0/1							3			2								30:00
13 MARSILLON Dylan	S	8/12	67	1/2	1/1		6/7	0/1	0/1		3	1		3			1		1			39:47
14 ARISTIL Nathan	S	5/5	100		1/1			3/3	1/1		1											30:15
Team / bench																						
UKUPNO		55/72	76	6/12	7/8	9/14	6/7	17/19	10/11	0/1	28	7	8	20	7	1	1	1	6	0	0	

	Goalkeepers	Saves / shots								
#.	Surname and name	Tot.	%	9m	6m	Wing	7m	FB	Brk.	TD
1	PAIN Mathieu	6/12	50	4/4	1/3	1/1		0/1	0/3	
12	THINE Tremalnaick	10/13	77	8/8		1/1			1/4	
	TOTAL	16/25	64	12/12	1/3	2/2	0/0	0/1	1/7	0/0

Coach: Mickael Borry

Number of attacks: 93, Efficiency: 59%, Average Duration: 16,0 seconds

Attack by type of defense

	Shots	9m	6m	Wing	TF	E 7	E2
On def. 6-0	30/41	5/10	7/8	9/13	16	5	5
On def. 5-1	2/4	1/2	0/0	0/1	3	2	3
On def. press.	0/0	0/0	0/0	0/0	1	0	0
Fastbreak	17/19				0	0	0

Attack with goalkeeper out

		Atta	Reaction				
	Att.	Eff.	Shots	TF	FB	LD	Tot.
GK in	93	59%	55/72	20	1/1	0/0	1/1

GK out attack is counted if one part or whole attack was GK out

Attack with player superiority/minority

p	. ,		· · · · · · · · · · · · · · · · · · ·		-,		
		Atta	Reaction				
	Att.	Eff.	Shots	TF	FB	LD	Tot.
Superiority +2	3	67%	2/5	0	0/0	0/0	0/0
Superiority +1	22	59%	13/16	5	0/0	0/0	0/0
Normal	31	61%	19/24	6	0/0	0/0	0/0
Minority -1	11	55%	6/8	2	0/0	0/0	0/0

Player superiority counted at the end of attack (in case it changes during attack)

Defense by type

•	<i>.</i>						
	Total	9m	6m	Wing	Stl.	C7	2m
Def. 6-0	1/2	0/0	0/0	0/1	6	0	4
Def. 5-1	6/24	0/15	2/3	0/1	1	1	2
Def. press.	1/4	0/2	0/0	0/0	0	0	0
Fastbreak	1/1				0	0	0

Defense with opponent goalkeeper out

	•						
		Reaction					
	Att.	Eff.	Shots	TF	FB	LD	Tot.
GK in	94	10%	9/32	56	17/19	0/1	17/20

Defense with player superiority/minority

		Atta	R	Reaction			
	Att.	Eff.	Shots	TF	FB	LD	Tot.
Minority -1	11	9%	1/6	5	1/1	0/1	1/2
Normal	34	12%	4/11	20	10/11	0/0	10/11
Superiority +1	20	10%	2/7	11	1/1	0/0	1/1
Superiority +2	3	0%	0/1	1	1/1	0/0	1/1



Group B



Match Team Statistics
Match No. 6

Martinique 55 - 9 Trinidad Tobago

(26 - 6) (29 - 3)

9.4.2019. 16:00 Attendance: Pabellon de Balonmano

Referees: Charles Mainville (CAN) / Jeremy Deschamps (CAN)

Shot distribution by player

2 J. Charlery						
		1/1				
2/2	1/1					
1 miss.						

3 S. Tramma						
1/1		2/2				
2/2		1/1				
1 block						

4 L. Loredon					
1/1		4/4			
		1/1			
1 post 0/	1 lob				

5 F. A	5 F. Aliker					
	2/2					

6 Y. Josephine			
0/1	0/1	1/1	
		2/2	

7 T. Joseph Mathurin		
2/2		2/2
1/1		0/1
1/2		3/3

8 J. Athanase		

9 M. Saussay		
1/1		2/2
		1/1
		1/1

10 S. Samot		
1/1		2/2
		1/2
		2/3
1 post		

11 K. Colonette		
		1/1

13 D. Marsillon		
		2/2
2/2		3/4
3 miss. 1/1 lob		

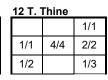
14 N. Aristil		
		1/1
		1/1
1/1	1/1	1/1
1/1	1/1	1/1

ΓΟΤΑ	L	
6/7	2/3	18/18
1/1		3/5
8/9	2/2	14/16
nost 4 miss 1 block 1/2		

2 post 4 miss. 1 block 1/2

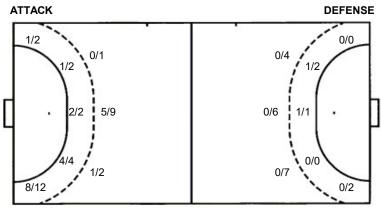
Saves distribution goalkeepers

1 M. Pain		
		1/1
	1/1	1/2
1/1		2/7



TOTAL		
		2/2
1/1	5/5	3/4
2/3		3/10

Shots by position



/m penaities	6/7
Fastbreak	17/19
Breakthrough	10/11
Long dist.	0/1

7m penalties 0/1
Fastbreak 1/1
Breakthrough 6/8
Long dist. 0/0

Shooting statistics

Position	Goals	Sav.	Miss.	Post	Blk.	Total	%
Back (9m)	6	2	2	1	1	12	50
Line (6m)	7	0	1	0	0	8	88
Wing	9	4	0	1	0	14	64
7m penalties	6	0	1	0	0	7	86
Fastbreak	17	1	1	0	0	19	89
Breakthrough	10	1	0	0	0	11	91
Total	55	8	5	2	1	71	77



Group B



Match Team Statistics
Match No. 6

Martinique 55 - 9 Trinidad Tobago

(26 - 6) (29 - 3)

9.4.2019. 16:00 Attendance: Pabellon de Balonmano

Referees: Charles Mainville (CAN) / Jeremy Deschamps (CAN)

Trinidad Tobago

Players						ıls / sh						Atta	ck			Def.		P	ena	Ities	;	TP
# Surname and name	S	Tot.	%	9m	6m	Wing	7m	FB	Brk.	LD	As.	E7	E2	TF	St.	C7	Blk	YC	2m	RC I	ВС	IF
1 WALKER Mikail																						
3 PHILLIP Christoff		0/5	0	0/5							1			3								41:21
5 WYLIE Kareem		0/1	0	0/1																		8:59
6 KING Joshua		0/1	0	0/1										2					2			21:44
8 MARCANO Denzil	S													5			1		1			22:35
9 SCOTT Ronaldo	S	0/1	0	0/1							2			11		2			3			48:31
10 BIGGART Derice	S	1/6	17	0/3			0/1		1/2				1	11		2			1			60:00
11 TAITT Isaiah	S	2/6	33	0/4					2/2			1	3	7		2						44:27
12 JACKSON Sherwin	S	3/5	60	0/2				1/1	2/2					7								45:40
22 GREENE Joshua														1								21:42
23 CUMMINGS Emmanuel	S														1							37:08
25 SOLOMON Stephawn	S	3/5	60		2/3				1/2				2	2					1			23:22
33 EASTMAN Kemuel																						1:51
35 TIMOTHY Joel		0/2	0			0/2								5		1			1			42:40
Team / bench														2								
UKUPNO		9/32	28	0/17	2/3	0/2	0/1	1/1	6/8	0/0	3	1	6	56	1	7	1	0	9	0	0	

	Goalkeepers	keepers Saves / shots								
#.	Surname and name	Tot.	%	9m	6m	Wing	7m	FB	Brk.	LD
22	GREENE Joshua	4/27	15	1/6	0/2	3/6	0/4	0/4	0/5	
23	CUMMINGS Emmanuel	4/35	11	1/2	0/5	1/7	0/2	1/13	1/6	
	TOTAL	8/62	13	2/8	0/7	4/13	0/6	1/17	1/11	0/0

Coach: Kenwin Goden

Number of attacks: 94, Efficiency: 10%, Average Duration: 22,5 seconds

Attack by type of defense

	Shots	9m	6m	Wing	TF	E 7	E2
On def. 6-0	1/2	0/0	0/0	0/1	6	0	4
On def. 5-1	6/24	0/15	2/3	0/1	41	1	2
On def. 3-2-1	0/0	0/0	0/0	0/0	3	0	0
On def. press.	1/4	0/2	0/0	0/0	6	0	0
Fastbreak	1/1				0	0	0

Attack with goalkeeper out

		Atta	ack		Reaction			
	Att.	Eff.	Shots	TF	FB	LD	Tot.	
GK in	94	10%	9/32	56	17/19	0/1	17/20	

GK out attack is counted if one part or whole attack was GK out

Attack with player superiority/minority

		Atta	Reaction				
	Att.	Eff.	Shots	TF	FB	LD	Tot.
Superiority +1	11	9%	1/6	5	1/1	0/1	1/2
Normal	34	12%	4/11	20	10/11	0/0	10/11
Minority -1	20	10%	2/7	11	1/1	0/0	1/1
Minority -2	3	0%	0/1	1	1/1	0/0	1/1

Player superiority counted at the end of attack (in case it changes during attack)

Defense by type

	Total	9m	6m	Wing	Stl.	C7	2m
Def. 6-0	30/41	5/10	7/8	9/13	0	5	5
Def. 5-1	2/4	1/2	0/0	0/1	1	2	4
Fastbreak	17/19				0	0	0

Defense with opponent goalkeeper out

		Atta	ack		Reaction			
	Att.	Eff.	Shots	TF	FB	LD	Tot.	
GK in	93	59%	55/72	20	1/1	0/0	1/1	

Defense with player superiority/minority

belefie with player superiority/illinority									
		Atta	Reaction						
	Att.	Eff.	Shots	TF	FB	LD	Tot.		
Minority -2	3	67%	2/5	0	0/0	0/0	0/0		
Minority -1	22	59%	13/16	5	0/0	0/0	0/0		
Normal	31	61%	19/24	6	0/0	0/0	0/0		
Superiority +1	11	55%	6/8	2	0/0	0/0	0/0		



Group B



Match Team Statistics
Match No. 6

Martinique 55 - 9 Trinidad Tobago

(26 - 6)(29 - 3)

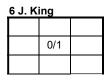
9.4.2019. 16:00 Attendance: Pabellon de Balonmano


Referees: Charles Mainville (CAN) / Jeremy Deschamps (CAN)

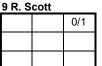
Shot distribution by player

1 M. V	Valker		3 C. P	hillip	
					Ī
			0/1	0/1	
			0/1		
			1 miss.		•

5 K. V	5 K. Wylie						
		0/1					







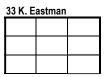




11 I. Taitt								
	0/1	0/1						
1/1		1/1						
2 mice								







35 J. Timothy				
	0/1			
0/1				

TOTAL			
		0/2	
0/1	0/5	1/4	
1/3		7/10	
1 nost 5 miss 1 block			

Saves distribution goalkeepers

22 J. Greene				
1/2	2 1/3 0/8			
0/1		0/2		
1/3		0/6		

23 E. Cummings				
0/5		0/10		
		2/3		
0/6	0/2	2/10		

TOTAL					
1/7	1/3 0/18				
0/1		2/5			
1/9	0/2	2/16			

Shots by position

0/2 0/7 1/2 8/12 1/1 0/6 5/9 2/2 1/2 0/4 0/1 1/2 1/2 1/2

7m penalties	0/1
Fastbreak	1/1
Breakthrough	6/8
Long dist.	0/0

7m penalties 6/7 Fastbreak 17/19 Breakthrough 10/11 Long dist. 0/1

Shooting statistics

Position	Goals	Sav.	Miss.	Post	Blk.	Total	%
Back (9m)	0	12	4	0	1	17	0
Line (6m)	2	1	0	0	0	3	67
Wing	0	2	0	0	0	2	0
7m penalties	0	0	1	0	0	1	0
Fastbreak	1	0	0	0	0	1	100
Breakthrough	6	1	0	1	0	8	75
Total	9	16	5	1	1	32	28