

Final Round, Finals



Match Team Statistics Match No. 20

Bulgaria 25 - 29 Great Britain

(13 - 15)(12 - 14)

16.3.2025. 20:15 Attendance: 1000

Palace of Culture and Sports

Referees: Yasmina Elsaied (EGY) / Michal Fabryczny (POL) / Khusan Ismoilov (UZB)

Bulgaria

	Players					Goa	ls / sh	ots					A	ttac	k			Def.		Pe	enal	ties	,	TP
# Su	irname and name	S	Tot.	%	9m	6m	Wing	7m	FB	Brk.	LD	As.	PC	E7	E2	TF	St.	C7	Blk	YC	2m	R	В	15
3 PC	OPOV Yordan															1	1		1		2			35:51
5 PE	TKOV Ivan	S	0/1	0			0/1																	43:02
6 EN	NCHEV Ivan																							
7 GE	ENOV Nikolay	S	6/10	60	2/4	0/1				4/5		1	1		1	1	1	2						59:21
	CHEV Emil																							
12 DII	MITROV Stefan																							
13 KC	DLEV Zlatomir																							
	TROV Nikolay	S	0/1	0							0/1					1								57:08
19 DII	MITROV Svetlin	S	0/2	0	0/1			0/1														1		19:17
22 BC	DZHANOV Daniel																							
23 AN	NGELOV Rumen		3/3	100			2/2		1/1								1	1			1			31:51
	MEONOV Bozhidar	S	3/7	43		3/6	0/1								1	1				1				54:14
	ANOV Mihael Krasimirov	S	6/17	35	4/14				1/1	1/2		2	2	1	1	3								59:56
99 VA	ASILEV Kristian	S	7/12	58	6/10					1/2		3	1		1	4					1			59:20
	am / bench				•		•													1				
TC	OTAL		25/53	47	12/29	3/7	2/4	0/1	2/2	6/9	0/1	6	4	1	4	11	3	3	1	2	4	1	0	

Goalkeepers		Saves / shots									
#. Surname and name	Tot.	%	9m	6m	Wing	7m	FB	Brk.	LD		
12 DIMITROV Stefan											
16 PETROV Nikolay	13/42	31	6/14	3/8	3/8	0/3	0/3	1/6			
TOTAL	13/42	31	6/14	3/8	3/8	0/3	0/3	1/6	0/0		

Coach: Iliyan Vasilev

Number of attacks: 58, Efficiency: 43%, Average Duration: 32.17 seconds

Attack by type of defense

	Shots	9m	6m	Wing	TF	E7	E2
On def. 6-0	18/36	10/21	2/5	0/2	6	1	2
On def. 5-1	4/12	2/8	1/2	1/1	5	0	2
Fastbreak	2/2				0	0	0

Attack with superiority / minority / goalkeeper out

		Atta	ıck	Reaction			
	Att.	Eff.	Shots	TF	FB	LD	Tot.
7 on 6 (GK out)	2	100%	2/2	0	0/0	0/0	0/0
6 on 6 (GK out)	2	50%	1/2	0	0/0	0/0	0/0
6 on 5 (GK out)	1	100%	1/1	0	0/0	0/0	0/0
5 on 5 (GK out)	2	0%	0/1	1	0/0	0/0	0/0
6 on 6	45	40%	18/36	9			
6 on 5	5	60%	3/4	1			
5 on 5	1	0%	0/1	0			

Player superiority / GK out counted at the end of attack (in case it changes during attack)

Defense by type

	Total	9m	6m	Wing	Stl.	C7	2m
Def. 6-0	17/34	7/16	3/6	4/8	2	3	3
Def. 5-1	2/2	1/1	0/0	1/1	0	0	0
Def. 4-2	2/2	0/0	2/2	0/0	1	0	0
Def. press.	0/0	0/0	0/0	0/0	0	0	1
Fastbreak	3/4				0	0	0

Defense with superiority / minority / goalkeeper out

	•	-		- '	_	•		
		Atta	ick		Reaction			
	Att.	Eff.	Shots	TF	FB	LD	Tot.	
7 on 6 (GK out)	1	100%	1/1	0	0/0	0/0	0/0	
6 on 6 (GK out)	4	50%	2/3	1	0/0	0/0	0/0	
6 on 6	44	52%	23/33	11				
7 on 5 (GK out)	1	100%	1/1	0	0/0	0/0	0/0	
6 on 5 (GK out)	2	50%	1/1	1	0/0	0/1	0/1	
6 on 5	4	25%	1/2	2				
6 on 4 (GK out)	1	0%	0/0	1	0/0	0/0	0/0	

Numbers show attacking numbers of oponnent. Lower efficiency of oponnent means better defense of this team



Final Round, Finals



Match Team Statistics Match No. 20

Bulgaria 25 - 29 Great Britain

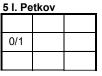
(13 - 15)(12 - 14)

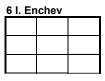
16.3.2025. 20:15 Attendance: 1000 Palace of Culture and Sports

Referees: Yasmina Elsaied (EGY) / Michal Fabryczny (POL) / Khusan Ismoilov (UZB)

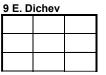
Shot distribution by player

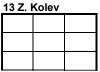
3 Y. Popov							






7 N. Genov						
		2/2				
		1/1				
2/2	0/1	0/1				
2 miss. 1/1 lob						





 19 S. Dimitrov								
	0/1							
	0/1							

22 D. Bozhanov							



44 B. Simeonov							
1/1							
0/1		0/1					
1/1	0/1	1/1					
1 miss.							

77 M. Ivanov							
2/2		1/1					
	0/2	2/3					
1/1							
2 post 4 miss. 2 block							

1/1		2/3					
1/2							
1/1		2/2					
1 post 2 miss.							

99 K. Vasilev

TOTAL											
4/4	0/1	5/6									
1/4	0/3	3/5									
6/6	0/2	5/6									

3 post 9 miss. 2 block 1/1 lob

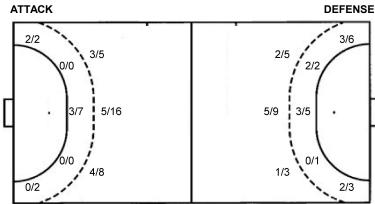
Saves distribution goalkeepers

12 S. Dimitrov									


16 N. Petrov										
2/5	0/2	0/2								
0/2	2/2	2/5								
0/8	3/8	4/8								

TOTAL											
2/5	0/2	0/2									
0/2	2/2	2/5									
0/8	3/8	4/8									

Shots by position



7m penalties	0/1
Fastbreak	2/2
Breakthrough	6/9
Long dist.	0/1



Shooting statistics

Position	Goals	Sav.	Miss.	Post	Blk.	Total	%
Back (9m)	12	5	7	3	2	29	41
Line (6m)	3	2	2	0	0	7	43
Wing	2	2	0	0	0	4	50
7m penalties	0	1	0	0	0	1	0
Fastbreak	2	0	0	0	0	2	100
Breakthrough	6	3	0	0	0	9	67
Total	25	13	9	3	2	52	48



Final Round, Finals



Match Team Statistics Match No. 20

Bulgaria 25 - 29 Great Britain

(13 - 15) (12 - 14)

16.3.2025. 20:15 Attendance: 1000 Palace of Culture and Sports

Referees: Yasmina Elsaied (EGY) / Michal Fabryczny (POL) / Khusan Ismoilov (UZB)

Great Britain

	Players			Goals / shots					Attack					Def.			Penalties			s	TP			
#	Surname and name	S	Tot.	%	9m	6m	Wing	7m	FB	Brk.	LD	As.	РС	E7	E2	TF	St.	C7	Blk	YC	2m	R	В	117
1	FERRIER Kylian	S										1												56:17
3	HIREL Jeremy		0/1	0			0/1														2			8:25
5	WARDLE Reuben	S	5/7	71	2/4					3/3				1	1	1								33:28
14	PEREIRA Francisco	S	7/9	78	3/5			3/3		1/1		7	5		1	5	1							59:33
17	TYLER Oliver	S	5/8	63		5/8								1	1	1			1	1	1			55:13
19	YONISH Ran																							6:07
23	ADAMSON James																							
34	VELLENOWETH Sebastian	S	5/11	45	3/8				1/1	1/2		2	1			6	2		1					59:53
71	CHRISTY Louis Daniel	S	4/7	57			3/5		1/2			1									1			55:22
73	LUDEVIG-VIEIRA Wendell																							
75	DAMIANOU Robert															1								0:27
	CHIGOZIE Emmanuel																							
	HOWES Remy	S	3/4	75			2/3		1/1							1		1						59:10
82	VELLENOWETH Theo											1	1	1		1								26:05
	Team / bench				•		•													1				
	TOTAL		29/47	62	8/17	5/8	5/9	3/3	3/4	5/6	0/0	12	7	3	3	16	3	1	2	2	4	0	0	

	Goalkeepers	Saves / shots									
#	. Surname and name	Tot.	%	9m	6m	Wing	7m	FB	Brk.	LD	
1	FERRIER Kylian	13/38	34	5/17	2/5	2/4	1/1	0/2	3/9		
23	ADAMSON James										
	TOTAL	13/38	34	5/17	2/5	2/4	1/1	0/2	3/9	0/0	

Coach: Ricardo Vasconcelos

Number of attacks: 57, Efficiency: 51%, Average Duration: 30.98 seconds

Attack by type of defense

	Shots	9m	6m	Wing	TF	E7	E2
On def. 6-0	17/34	7/16	3/6	4/8	13	3	2
On def. 5-1	2/2	1/1	0/0	1/1	2	0	0
On def. 4-2	2/2	0/0	2/2	0/0	1	0	0
On def. press.	0/0	0/0	0/0	0/0	0	0	1
Fastbreak	3/4				0	0	0

Attack with superiority / minority / goalkeeper out

•		•	•	_		•	
		Atta	Reaction				
	Att.	Eff.	Shots	TF	FB	LD	Tot.
7 on 6 (GK out)	1	100%	1/1	0	0/0	0/0	0/0
6 on 6 (GK out)	4	50%	2/3	1	0/0	0/0	0/0
6 on 6	44	52%	23/33	11			
7 on 5 (GK out)	1	100%	1/1	0	0/0	0/0	0/0
6 on 5 (GK out)	2	50%	1/1	1	0/0	0/1	0/1
6 on 5	4	25%	1/2	2			
6 on 4 (GK out)	1	0%	0/0	1	0/0	0/0	0/0
				-	-		

Player superiority / GK out counted at the end of attack (in case it changes during attack)

Defense by type

	Total	9m	6m	Wing	Stl.	C7	2m
Def. 6-0	18/36	10/21	2/5	0/2	0	1	2
Def. 5-1	4/12	2/8	1/2	1/1	3	0	2
Fastbreak	2/2				0	0	0

Defense with superiority / minority / goalkeeper out

		Atta	ick		R	eactio	n
	Att.	Eff.	Shots	TF	FB	LD	Tot.
7 on 6 (GK out)	2	100%	2/2	0	0/0	0/0	0/0
6 on 6 (GK out)	2	50%	1/2	0	0/0	0/0	0/0
6 on 5 (GK out)	1	100%	1/1	0	0/0	0/0	0/0
5 on 5 (GK out)	2	0%	0/1	1	0/0	0/0	0/0
6 on 6	45	40%	18/36	9			
6 on 5	5	60%	3/4	1			
5 on 5	1	0%	0/1	0			

Numbers show attacking numbers of oponnent. Lower efficiency of oponnent means better defense of this team



Final Round, Finals



Match Team Statistics Match No. 20

Bulgaria 25 - 29 Great Britain

(13 - 15) (12 - 14)

16.3.2025. 20:15 Attendance: 1000 Palace of Culture and Sports

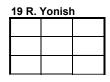
Referees: Yasmina Elsaied (EGY) / Michal Fabryczny (POL) / Khusan Ismoilov (UZB)

Shot distribution by player

3 J. Hi	irel	<u>5 R. Wardle</u>				
		0/1		2/2	1/1	2
				1 block		

. Wardle		 14 F. P	ereira		
			3/4		
			1/1		1/1
2	1/1	2/3	1/1	1/1	
ock			1 miss.		

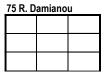
17 O.	17 O. Tyler			
0/1		1/1		
		1/1		
	2/3	1/2		



34 S. Vellenoweth					
		1/1			
1/1	0/2	0/1			
2/2	1/3				
1 miss.	1 miss.				

71 L. Christy				
	2/2			
		0/1		
2/2				
2 miss.				

73 W. Ludevig-Vieira					



78 E. Chigozie			
	higozie		

80 R. Howes			
		1/1	
1/1		1/2	

82 T. Vellenoweth				

TOTAL				
3/5	2/2	2/2		
2/2	0/2	3/5		
8/8	5/8	4/8		

4 miss. 1 block

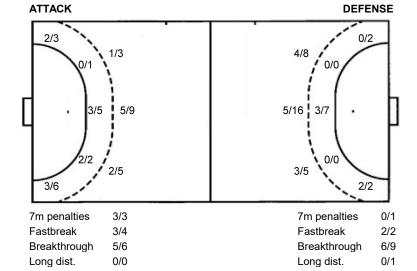
Saves distribution goalkeepers

1 K. Ferrier				
0/4	1/1	1/6		
3/4	3/3	2/5		
0/6	2/2	1/6		

23 J. Adamson							

TOTAL								
0/4	1/1	1/6						
3/4	3/3	2/5						
0/6	2/2	1/6						

Shots by position



Shooting statistics

Position	Goals	Sav.	Miss.	Post	Blk.	Total	%
Back (9m)	8	6	2	0	1	17	47
Line (6m)	5	3	0	0	0	8	63
Wing	5	3	1	0	0	9	56
7m penalties	3	0	0	0	0	3	100
Fastbreak	3	0	1	0	0	4	75
Breakthrough	5	1	0	0	0	6	83
Total	29	13	4	0	1	47	62



Final Round, Finals



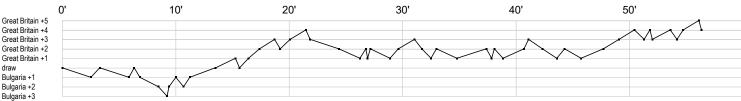
Match Team Statistics Match No. 20

Bulgaria 25 - 29 Great Britain


(13 - 15)(12 - 14)

16.3.2025. 20:15 Attendance: 1000 Palace of Culture and Sports


Referees: Yasmina Elsaied (EGY) / Michal Fabryczny (POL) / Khusan Ismoilov (UZB)



Bulgaria



Great Britain



- a Assist
- t Technical faults
- **b** Steal

- Eearned 2min. **x** Block
- c Committed 7m4 4min suspension
- y Yellow card r Red Card p Pass for clear chance s Saved shot
- k Blue cardr Received goal