

Final Round, Semifinals



29.4.2023. 18:15

Match Team Statistics Match No. 18

Cuba 36 - 29 Bulgaria

(17 - 16) (19 - 13) Attendance: 787

Palace of Culture and Sports

Referees: Ante Mikelic (CRO) / Petar Paradina (CRO)

Cuba

	Players					Goa	ls / sh	ots					A	ttac	k			Def.		Pe	nal	ties	TP
#	Surname and name	S	Tot.	%	9m	6m	Wing	7m	FB	Brk.	LD	As.	PC	E7	E2	TF	St.	C7	Blk	YC	2m	RE	₃ 'F
2	ALMEIDA DUQUEZNE Ronaldo Hiriam	S	6/11	55	5/10	1/1						2		1		3	1	1			2	П	58:54
3	TOLEDANO SALAZAR Omar	S	3/4	75	0/1		2/2			1/1							1						49:22
	MATOS HERNANDEZ Luis Angel																					i	
	DAWKING SANDOVAL Victor Manuel																						
7	CORDIES CASTILLO Frank Enrique	S	6/10	60	6/8					0/2		2			1	2				1	1	П	47:51
10	RODRIGUEZ RODRIGUEZ Hanser Michel	S	9/12	75	2/2		2/2	2/2	2/4	1/1	0/1	4		1		3	3						59:59
1	SELLES MARTINEZ Cristopher Jesus	S	3/9	33	2/6					1/3		2	1			2	1						59:31
15	PREN TORRIENTE Jorge Felix	S														1	1					i	29:57
	SUAREZ FIS Magnol	S											1			1						П	55:23
19	CORDIES CASTILLO Samuel Alejandro																						0:51
23	PEREZ RODRIGUEZ Mario Alfredo															1							2:32
44	GONZALES PEDRO Daril Lois		4/4	100			4/4									1							24:06
61	DÍAZ GONZALES Edmanuel																						
99	VERGARA MARTÍNEZ Lidier		5/7	71	1/1	3/5				1/1							1						31:34
	Team / bench																					L	
	UKUPNO		36/57	63	16/28	4/6	8/8	2/2	2/4	4/8	0/1	10	2	2	1	14	8	1	0	1	3	0)

	Goalkeepers	Saves / shots								
#.	Surname and name	Tot.	%	9m	6m	Wing	7m	FB	Brk.	LD
16	SUAREZ FIS Magnol	14/43	33	8/22	3/7	2/7	1/1	0/1	0/5	
61	DÍAZ GONZALES Edmanuel									
	TOTAL	14/43	33	8/22	3/7	2/7	1/1	0/1	0/5	0/0

Coach: Jover Jorge Hernandez Miranda

Number of attacks: 65, Efficiency: 55%, Average Duration: 28.15 seconds

Attack by type of defense

	Shots	9m	6m	Wing	TF	E7	E2
On def. 6-0	5/8	4/5	0/0	0/0	2	0	0
On def. 5-1	24/37	12/21	3/5	8/8	11	2	1
On def. 4-2	0/2	0/2	0/0	0/0	0	0	0
On def. 3-3	3/3	0/0	1/1	0/0	1	0	0
Fastbreak	2/4				0	0	0

Attack with superiority / minority / goalkeeper out

		Attack				Reaction			
	Att.	Eff.	Shots	TF	FB	LD	Tot.		
7 on 6 (GK out)	4	50%	2/3	1	0/0	0/0	0/0		
6 on 6 (GK out)	4	50%	2/2	2	0/0	0/1	0/1		
6 on 5 (GK out)	1	100%	1/1	0	0/0	0/0	0/0		
6 on 6	53	55%	29/43	10					
6 on 5	2	50%	1/1	1					
5 on 6	1	100%	1/1	0					

Player superiority / GK out counted at the end of attack (in case it changes during attack)

Defense by type

	Total	9m	6m	Wing	Stl.	C7	2m
Def. 6-0	20/37	9/20	3/6	4/7	6	1	2
Def. 4-2	8/15	5/9	1/1	1/3	2	0	1
Fastbreak	1/1				0	0	0

Defense with superiority / minority / goalkeeper out

	Attack				Reaction			
	Att.	Eff.	Shots	TF	FB	LD	Tot.	
6 on 6 (GK out)	1	0%	0/1	0	0/0	0/0	0/0	
6 on 6	55	49%	27/43	12				
6 on 5 (GK out)	1	0%	0/0	1	0/0	0/0	0/0	
6 on 5	7	29%	2/6	1				
5 on 5	1	0%	0/1	0				

Numbers show attacking numbers of oponnent. Lower efficiency of oponnent means better defense of this team



Final Round, Semifinals



29.4.2023. 18:15

Match Team Statistics Match No. 18

Cuba 36 - 29 Bulgaria

(17 - 16)(19 - 13)

Attendance: 787

Palace of Culture and Sports

Referees: Ante Mikelic (CRO) / Petar Paradina (CRO)

Shot distribution by player

2 R. Almeida Duquezne							
		1/2					
2/2	0/1	3/3					
2 miss. 1 block							

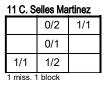
3 O. Toledano Salazar								
	0/1							
1/1								

4 L. Matos Hernandez							


5 V. Dawking Sandoval								

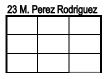
7 F. Cordies Castillo								
	2/2							
0/1								
0/2	2/2							
	0/1	0/1						

10 H. Rodriguez Rodriguez							
1/1	1/1	1/1					
3/3	1/2	2/2					
2 post							



15 J. Pren Torriente									





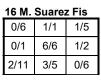
44 D. Gonzales Pedro								
	1/1							
		3/3						

99 L. Vergara Martínez									
1/1									
		0/1							
2/2	1/2	1/1							

TOTA	L	
2/2	2/4	4/4
0/1	0/2	1/4
12/12	4/10	11/11

2 post 3 miss. 2 block

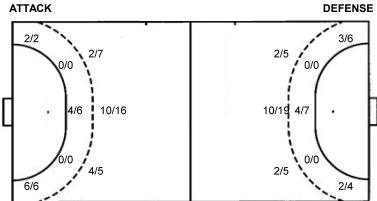
Saves distribution goalkeepers





TOTAL									
0/6	1/1	1/5							
0/1	6/6	1/2							
2/11	3/5	0/6							

Shots by position



7m penalties	2/2
Fastbreak	2/4
Breakthrough	4/8
Long dist	0/1

7m penalties	0/1
Fastbreak	1/1
Breakthrough	5/6
Long dist.	0/1

Shooting statistics

Position	Goals	Sav.	Miss.	Post	Blk.	Total	%
Back (9m)	16	7	3	0	2	28	57
Line (6m)	4	2	0	0	0	6	67
Wing	8	0	0	0	0	8	100
7m penalties	2	0	0	0	0	2	100
Fastbreak	2	1	0	1	0	4	50
Breakthrough	4	4	0	0	0	8	50
Total	36	14	3	1	2	56	64



Final Round, Semifinals



Match Team Statistics Match No. 18

Cuba 36 - 29 Bulgaria

(17 - 16)(19 - 13)

29.4.2023. 18:15 Attendance: 787

Palace of Culture and Sports

Referees: Ante Mikelic (CRO) / Petar Paradina (CRO)

Bulgaria

Players					Goa	ls / sh	ots					A	tacl	k			Def.		Pe	nal	ties	3	TP
# Surname and name	S	Tot.	%	9m	6m	Wing	7m	FB	Brk.	LD	As.	РС	E7	E2	TF	St.	C7	Blk	YC	2m	R	В	IF
3 POPOV Yordan																	1	1					29:25
4 YORGOV Vladislav		1/2	50			1/2																	17:56
7 PETKOV Ivo		1/1	100			1/1																	6:52
8 STANCHEV Preslav	S	2/6	33	0/1		1/4		1/1					1	1									52:41
10 PETKOV Petko		0/1	0	0/1							1					1							10:16
11 GENOV Nikolay	S	2/3	67	0/1					2/2		2	1			1								28:54
12 DIMITROV Stefan																							0:11
16 PETROV Nikolay	S														2								58:13
19 DIMITROV Svetlin	S	6/11	55	5/8		1/2	0/1				1	1			1	1							52:14
42 KALCHEV Todor																							5:57
44 SIMEONOV Bozhidar		2/5	40		2/5									1	1		1		1	1			31:34
77 IVANOV Mihael Krasimirov	S	8/12	67	5/9	2/2				1/1		4	1			3			1					52:34
87 YAKUBOV Dzhoshkun	S	0/2	0	0/1					0/1						1								13:47
99 VASILEV Kristian	S	7/12	58	4/8		1/1			2/2	0/1	3	2		1	5	1				1			59:26
Team / bench																			1				
UKUPNO		29/55	53	14/29	4/7	5/10	0/1	1/1	5/6	0/1	11	5	1	3	14	3	2	2	2	2	0	0	

Goalkeepers	Saves / shots								
#. Surname and name	Tot.	%	9m	6m	Wing	7m	FB	Brk.	LD
12 DIMITROV Stefan	0/1	0				0/1			
16 PETROV Nikolay	14/49	29	7/23	2/6	0/8	0/1	1/3	4/8	
TOTAL	14/50	28	7/23	2/6	0/8	0/2	1/3	4/8	0/0

Coach: Iliyan Vasilev

Number of attacks: 65, Efficiency: 45%, Average Duration: 27.06 seconds

Attack by type of defense

	Shots	9m	6m	Wing	TF	E 7	E2
On def. 6-0	20/37	9/20	3/6	4/7	9	1	2
On def. 4-2	8/15	5/9	1/1	1/3	5	0	1
Fastbreak	1/1				0	0	0

Attack with superiority / minority / goalkeeper out

-		-	-	_		-	
		Atta	Reaction				
	Att.	Eff.	Shots	TF	FB	LD	Tot.
6 on 6 (GK out)	1	0%	0/1	0	0/0	0/0	0/0
6 on 6	55	49%	27/43	12			
6 on 5 (GK out)	1	0%	0/0	1	0/0	0/0	0/0
6 on 5	7	29%	2/6	1			
5 on 5	1	0%	0/1	0			

Player superiority / GK out counted at the end of attack (in case it changes during attack)

Defense by type

	Total	9m	6m	Wing	Stl.	C7	2m
Def. 6-0	5/8	4/5	0/0	0/0	1	0	0
Def. 5-1	24/37	12/21	3/5	8/8	2	2	2
Def. 4-2	0/2	0/2	0/0	0/0	0	0	0
Def. 3-3	3/3	0/0	1/1	0/0	0	0	0
Fastbreak	2/4				0	0	0

Defense with superiority / minority / goalkeeper out

	-						
		Atta	ick	•	R	eactio	n
	Att.	Eff.	Shots	TF	FB	LD	Tot.
7 on 6 (GK out)	4	50%	2/3	1	0/0	0/0	0/0
6 on 6 (GK out)	4	50%	2/2	2	0/0	0/1	0/1
6 on 5 (GK out)	1	100%	1/1	0	0/0	0/0	0/0
6 on 6	53	55%	29/43	10			
6 on 5	2	50%	1/1	1			
5 on 6	1	100%	1/1	0			

Numbers show attacking numbers of oponnent. Lower efficiency of oponnent means better defense of this team



Final Round, Semifinals



Match Team Statistics Match No. 18

Cuba 36 - 29 Bulgaria

(17 - 16)(19 - 13)

29.4.2023. 18:15 Attendance: 787

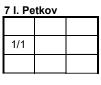
Palace of Culture and Sports

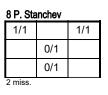
Referees: Ante Mikelic (CRO) / Petar Paradina (CRO)

Shot distribution by player

3 Y. Popov	4 V. Yorgov
	1/1
	1 miss

4 V. Yorgov			
1/1			
1 miss.			








	1
	l
	l
/1 1/1	1
	0/1 1/1

19 S. Dimitrov			
1/1		1/2	
	0/1	1/2	
1/2	1/2	1/1	

42 T. Kalchev			



77 M. Ivanov			
		1/1	
	0/1		
4/5		3/3	
1 post 1	1 post 1 miss.		

87 D. Yakubov		
1 post 1	miss.	

99 K. Vasilev		
1/1		1/1
	0/1	
3/3	1/1	1/1
2 post 2 miss.		

TOTAL			
6/6	0/1	4/5	
1/1	0/6	1/2	
9/11	2/5	6/6	

4 post 8 miss.

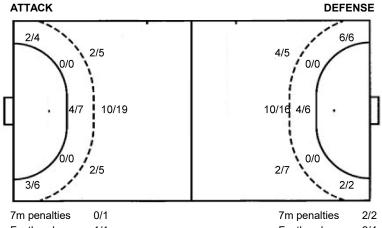
Saves distribution goalkeepers

12 S. Dimitrov			
		0/1	

16 N. Petrov					
0/2	2/4 0/3				
1/1	2/2	3/4			
0/12	6/10	0/11			

TOTA	L	
0/2	2/4	0/4
1/1	2/2	3/4
0/12	6/10	0/11

Shots by position



7m penalties	0/1		
Fastbreak	1/1		
Breakthrough	5/6		
Long dist.	0/1		

7m penalties	2/2
Fastbreak	2/4
Breakthrough	4/8
Long dist.	0/1
Long dist.	0/1

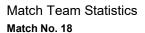
Shooting statistics

Position	Goals	Sav.	Miss.	Post	Blk.	Total	%
Back (9m)	14	8	4	3	0	29	48
Line (6m)	4	3	0	0	0	7	57
Wing	5	2	3	0	0	10	50
7m penalties	0	1	0	0	0	1	0
Fastbreak	1	0	0	0	0	1	100
Breakthrough	5	0	0	1	0	6	83
Total	29	14	7	4	0	54	54



29.4.2023. 18:15

Final Round, Semifinals

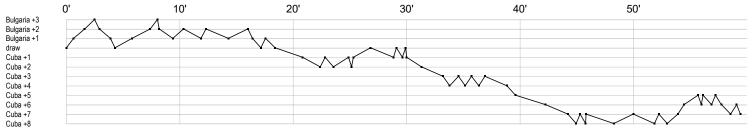


Cuba 36 - 29 Bulgaria


Attendance: 787 Palace of Culture and Sports

(17 - 16)(19 - 13)






Cuba



Bulgaria



f Missed shot

a Assist Yellow card

Technical faults Red Card