



Match Team Statistics Match No. 14

Guatemala 28 - 20 Azerbaijan

(14 - 11) (14 - 9)

29.4.2023. 11:30 Attendance: 50 Palace of Culture and Sports

Referees: Philippe Linster (LUX) / Alain Rauchs (LUX)

Guatemala

	Players					Goa	ls / sh	ots					A	ttacl	ĸ			Def.		Pe	nal	ties	;	ТР
#	Surname and name	S	Tot.	%	9m	6m	Wing	7m	FB	Brk.	LD	As.	РС	E7	E2	TF	St.	C7	Blk	YC	2m	R	В	IF
2	MARROQUIN AVILA Angel Omar															2								2:04
3	FLORES MANZO Alejandro José	S	1/2	50					1/1	0/1		1	2	1		2	3				1			45:09
5	HERRERA JUAREZ Ubaldo Antonio		0/1	0		0/1																		14:47
6	BALTAZAR NORALES Alex Arturo	S	1/3	33			0/1		1/2			2		1		1	1							16:30
9	ESTRADA COLOCHO Erick Ruben	S	8/11	73	0/1		3/5		5/5			1	1		1		3						1	55:59
10	MARTINEZ Edwin Josue	S	6/8	75	1/3			2/2	1/1	2/2		3	2			2	1				1			37:20
12	GARCIA HERNANDEZ Ronald De Jesus																						1	22:12
13	SOTO HERNANDEZ Carlos Manuel	S	4/7	57	1/3	1/1			1/1	1/2		2	2			1	2		1				1	52:45
17	CETINO CHEGÜÉN Jefferson Alejandro		4/6	67		1/1	2/3		1/2				1			4	2						4	43:26
	FLORES JIMENEZ Angel Anibal		3/5	60	0/1	0/1				3/3		4	1			1								35:48
19	GONZALEZ MARTINEZ Antony Estuardo																							4:01
24	BLANCO SARAVIA Julio Roberto	S	1/4	25	1/4							2	2		1	3	3	1			1			40:49
38	MOLINA MARTINEZ Juan Francisco	S																						37:48
45	GARCIA PANIAGUA Jose Andrés		0/1	0		0/1																		11:22
	Team / bench																							
	UKUPNO		28/48	58	3/12	2/5	5/9	2/2	10/12	6/8	0/0	15	11	2	2	16	15	1	1	0	3	0	0	

	Goalkeepers				Sa	aves / s	hots			
#.	Surname and name	Tot.	%	9m	6m	Wing	7m	FB	Brk.	LD
12	GARCIA HERNANDEZ Ronald De Jesus	2/10	20	1/4	0/1			1/1	0/4	
38	MOLINA MARTINEZ Juan Francisco	6/18	33	1/5	1/3	2/3	0/1	2/3	0/3	
	TOTAL	8/28	29	2/9	1/4	2/3	0/1	3/4	0/7	0/0

Coach: Carlos Jose Alvarez Moran

Number of attacks: 59, Efficiency: 47%, Average Duration: 31.64 seconds

Attack by type of defense

	Shots	9m	6m	Wing	TF	E7	E2
On def. 6-0	15/29	3/10	2/4	5/8	12	1	2
On def. 5-1	1/5	0/2	0/1	0/1	4	1	0
Fastbreak	10/12				0	0	0

Attack with superiority / minority / goalkeeper out

		Atta	nck		R	eactio	n
	Att.	Eff.	Shots	TF	FB	LD	Tot.
6 on 6	48	52%	25/35	13			
6 on 5	7	29%	2/6	1			
5 on 6	3	33%	1/2	1			
5 on 5	1	0%	0/0	1			

Player superiority / GK out counted at the end of attack (in case it changes during attack)

Defense by type

	Total	9m	6m	Wing	Stl.	C7	2m
Def. 6-0	2/3	0/1	1/1	0/0	1	0	0
Def. 5-1	7/11	4/5	1/1	0/1	9	0	0
Def. 4-2	4/5	2/2	1/2	0/0	0	0	0
Def. 3-2-1	5/10	1/3	0/1	1/3	5	1	3
Fastbreak	1/4				0	0	0

Defense with superiority / minority / goalkeeper out

		Atta	nck		R	eactio	n
	Att.	Eff.	Shots	TF	FB	LD	Tot.
7 on 6 (GK out)	2	50%	1/1	1	0/0	0/0	0/0
6 on 6	46	30%	14/23	23			
5 on 6	4	0%	0/2	2			
6 on 5 (GK out)	1	0%	0/0	1	0/0	0/0	0/0
6 on 5	5	100%	5/5	0			
6 on 4	1	0%	0/0	1			

Numbers show attacking numbers of oponnent. Lower efficiency of oponnent means better defense of this team

#	Jersey number	Tot.	Total shooting	6m	6m (line) shooting	9m	9m shooting	Wng	Wing shooting	FB	Fastbreak sh.	7m	7m penalty sh.
Brk.	Breakthrough sh.	LD	Long distance sh.	As.	Assists	PC	Pass clear chance	E7	Eearned 7m pen.	TF	Technical faults	St.	Steals
2m	2m punishments	C7.	Commited 7m	E2	Eearned 2m pun.	YC.	Yellow cards	R/B	Red/Blue cards	Blk.	Blocks	S	Starting Line-up
				Har	dball statistics an	id live	score by Toma-s	oft Itd	(www.toma-soft.	hr)			





Match Team Statistics Match No. 14

Guatemala 28 - 20 Azerbaijan

(14 - 11) (14 - 9)

29.4.2023. 11:30 Attendance: 50 Palace of Culture and Sports

Referees: Philippe Linster (LUX) / Alain Rauchs (LUX)

Shot distribution by player

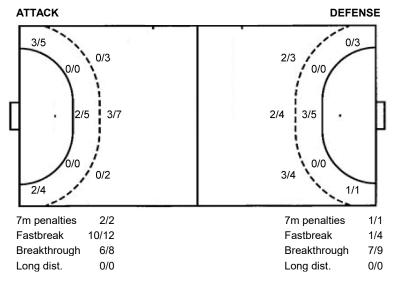
2 A. Mari	roquin /	Avila	3/	A. Floi	res Mar	IZO	<u>5 U. He</u>	errera Juarez		6 A. Ba	ltazar No	orales	<u>9 E. E</u>	strada	Colocho	<u>10 E</u>	Marti	nez		13 C. S	oto Hen	nandez
										1/1			4/4		1/1	1/*				2/2		
			1	1/2			0/1			0/1			1/3			1/*	1	/1	1/1	2/3	0/1	
													2/2			2/2						
										1 post			1 miss			1 pos	t 1 mis	s.		1 block		<u> </u>
17 J. Cet	tino Ch	egüén	18	A. Flo	ores Jir	nenez	19 A. G	ionzalez		24 J. B	lanco Sa	ravia	45 J.	Garcia	Paniagua	TOT	AL			_		
2/3		1/1	1	1/2			Martine	Z	_	1/1						12/1	4		2/2			
1/1	0/1			2/3						0/1			0/1			8/1	7 1	/3	1/1			

1 post 1 miss

Saves distribution goalkeepers

	Garcia			Molina		ΤΟΤΑ	L	
Herna	ndez	 	Martir	iez		1/10		
0/5			1/5			3/6	3/3	0/3
1/3	1/1		2/3	2/2	0/3	0/1	0/1	0/1
0/1				0/1	0/1	0/1	0/1	0/1

Shots by position



Shooting statistics

Position	Goals	Sav.	Miss.	Post	Blk.	Total	%
Back (9m)	3	4	2	2	1	12	25
Line (6m)	2	3	0	0	0	5	40
Wing	5	2	1	1	0	9	56
7m penalties	2	0	0	0	0	2	100
Fastbreak	10	2	0	0	0	12	83
Breakthrough	6	2	0	0	0	8	75
Total	28	13	3	3	1	48	58

4/4 3 post 3 miss. 1 bl

#	Jersey number	Tot.	Total shooting	6m	6m (line) shooting	9m	9m shooting	Wng	Wing shooting	FB	Fastbreak sh.	7m	7m penalty sh.
Brk.	Breakthrough sh.	LD	Long distance sh.	As.	Assists	PC	Pass clear chance	E7	Eearned 7m pen.	TF	Technical faults	St.	Steals
2m	2m punishments	C7.	Commited 7m	E2	Eearned 2m pun.	YC.	Yellow cards	R/B	Red/Blue cards	Blk.	Blocks	S	Starting Line-up
				Har	dball statistics an	id live	score by Toma-s	oft Itd	(www.toma-soft	.hr)			





Match Team Statistics

Guatemala 28 - 20 Azerbaijan

(14 - 11) (14 - 9)

29.4.2023. 11:30 Attendance: 50 Palace of Culture and Sports

Referees: Philippe Linster (LUX) / Alain Rauchs (LUX)

Azerbaijan

Match No. 14

	Players					Goa	ls / sh	ots					A	ttacl	k			Def.	i .	Pe	nal	ties	ТР
# S	Surname and name	S	Tot.	%	9m	6m	Wing	7m	FB	Brk.	LD	As.	PC	E7	E2	TF	St.	C7	Blk	YC	2m	RE	
1 N	AMMADYAROV Elshad	S														2							58:44
4 N	/USAYEV Vusal	S	1/2	50			1/1		0/1				1			2	1						51:26
7 5	SARKHANOV Emil		1/2	50	1/1				0/1				1	1	1	2		1					6:43
80	GULIYEV Elkin	S	3/6	50	1/2					2/4		2	2			6							55:54
11 N	AZARALIYEV Sabir	S	6/9	67	1/3	1/1			1/2	3/3		1	2		1	7	1						50:38
13 E	YYUBLU Emil																						15:56
18 N	IEHDIYEV Amin	S	1/3	33		1/3										1							31:51
19 1	SMAYILOV Ruslan		1/1	100						1/1		1	2						1		2		30:30
22 1	SMAYILOV Javid	S	4/5	80	2/3	1/1				1/1		3				2							56:54
24 N	/URADOV Raul																						
77 A	LIYEV Royal	S	1/4	25			0/3	1/1								1		1					55:19
99 A	RIKHOV Sadig		2/2	100	2/2											3					1		6:05
Т	eam / bench															2							
l	JKUPNO		20/34	59	7/11	3/5	1/4	1/1	1/4	7/9	0/0	7	8	1	2	28	2	2	1	0	3	0 ()

	Goalkeepers				Sa	ives / s	hots			
#.	Surname and name	Tot.	%	9m	6m	Wing	7m	FB	Brk.	LD
1	MAMMADYAROV Elshad	13/41	32	4/7	3/5	2/7	0/2	2/12	2/8	
24	MURADOV Raul									
	TOTAL	13/41	32	4/7	3/5	2/7	0/2	5/12	2/8	0/0

Coach: Nasser Salimi

Number of attacks: 59, Efficiency: 34%, Average Duration: 29.91 seconds

Attack by type of defense

	Shots	9m	6m	Wing	TF	E7	E2
On def. 6-0	2/3	0/1	1/1	0/0	1	0	0
On def. 5-1	7/11	4/5	1/1	0/1	18	0	0
On def. 4-2	4/5	2/2	1/2	0/0	0	0	0
On def. 3-2-1	5/10	1/3	0/1	1/3	9	1	2
Fastbreak	1/4				0	0	0

Attack with superiority / minority / goalkeeper out

	Atta	ick		Reaction					
Att.	Eff.	Shots	TF	FB	LD	Tot.			
2	50%	1/1	1	0/0	0/0	0/0			
46	30%	14/23	23						
4	0%	0/2	2						
1	0%	0/0	1	0/0	0/0	0/0			
5	100%	5/5	0						
1	0%	0/0	1						
	2 46 4 1	Att. Eff. 2 50% 46 30% 4 0% 1 0% 5 100%	2 50% 1/1 46 30% 14/23 4 0% 0/2 1 0% 0/0 5 100% 5/5	Att. Eff. Shots TF 2 50% 1/1 1 46 30% 14/23 23 4 0% 0/2 2 1 0% 0/0 1 5 100% 5/5 0	Att. Eff. Shots TF FB 2 50% 1/1 1 0/0 46 30% 14/23 23 4 0% 0/2 2 1 0% 0/0 1 0/0 5 100% 5/5 0 1	Att. Eff. Shots TF FB LD 2 50% 1/1 1 0/0 0/0 46 30% 14/23 23 4 0% 0/2 2 1 0% 0/0 1 0/0 0/0 5 100% 5/5 0			

Player superiority / GK out counted at the end of attack (in case it changes during attack)

Defense by type

						-	
	Total	9m	6m	Wing	Stl.	C7	2m
Def. 6-0	15/29	3/10	2/4	5/8	1	1	2
Def. 5-1	1/5	0/2	0/1	0/1	1	1	1
Fastbreak	10/12				0	0	0

Defense with superiority / minority / goalkeeper out

	I F													
		Atta	ack		R	n								
	Att.	Eff.	Shots	TF	FB	LD	Tot.							
6 on 6	48	52%	25/35	13										
6 on 5	7	29%	2/6	1										
5 on 6	3	33%	1/2	1										
5 on 5	1	0%	0/0	1										

Numbers show attacking numbers of oponnent. Lower efficiency of oponnent means better defense of this team

#	Jersey number	Tot.	Total shooting	6m	6m (line) shooting	9m	9m shooting	Wng	Wing shooting	FB	Fastbreak sh.	7m	7m penalty sh.
Brk.	Breakthrough sh.	LD	Long distance sh.	As.	Assists	PC	Pass clear chance	E7	Eearned 7m pen.	TF	Technical faults	St.	Steals
2m	2m punishments	C7.	Commited 7m	E2	Eearned 2m pun.	YC.	Yellow cards	R/B	Red/Blue cards	Blk.	Blocks	S	Starting Line-up
	Handball statistics and livescore by Toma-soft ltd (www.toma-soft.hr)												



Match No. 14

1/1

1 block

4th IHF Men's Emerging Nations Championship

Final Round, 9-12. place



Match Team Statistics

Guatemala 28 - 20 Azerbaijan

(14 - 11) (14 - 9)

29.4.2023. 11:30 Attendance: 50 Palace of Culture and Sports

Referees: Philippe Linster (LUX) / Alain Rauchs (LUX)

0/1

1 miss

Shot distribution by player

1/1

0/3

1/1

2 post 3 miss. 1 block 2/3 lob

3/3

1/1

3/6

1/1

1/1

1 E.			24 R	. Mura	adov	_	TOTAL						
1	nadyar						2/14		0/2				
2/14		0/2				1	9/17	2/3	0/1				
9/17	2/3	0/1					0/4						
0/4			L				0/1						

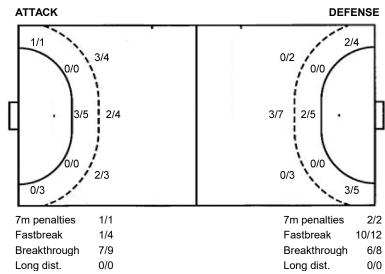
0/1

1/1

1/1

1/1

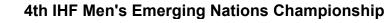
Shots by position



Shooting statistics

Position	Goals	Sav.	Miss.	Post	Blk.	Total	%
Back (9m)	7	2	1	0	1	11	64
Line (6m)	3	1	0	1	0	5	60
Wing	1	2	1	0	0	4	25
7m penalties	1	0	0	0	0	1	100
Fastbreak	1	3	0	0	0	4	25
Breakthrough	7	0	1	1	0	9	78
Total	20	8	3	2	1	34	59

#	Jersey number	Tot.	Total shooting	6m	6m (line) shooting	9m	9m shooting	Wng	Wing shooting	FB	Fastbreak sh.	7m	7m penalty sh.	
Brk.	Breakthrough sh.	LD	Long distance sh.	As.	Assists	PC	Pass clear chance	E7	Eearned 7m pen.	TF	Technical faults	St.	Steals	
2m	2m punishments	C7.	Commited 7m	E2	Eearned 2m pun.	YC.	Yellow cards	R/B	Red/Blue cards	Blk.	Blocks	S	Starting Line-up	
	Handball statistics and livescore by Toma-soft ltd (www.toma-soft.hr)													







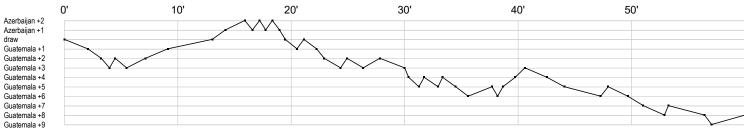
Match Team Statistics Match No. 14

Guatemala 28 - 20 Azerbaijan

(14 - 11) (14 - 9)

29.4.2023. 11:30 Attendance: 50 Palace of Culture and Sports

Referees: Philippe Linster (LUX) / Alain Rauchs (LUX)



Guatemala

2 Marroquin																								tt
3 Flores Manzo	t	b	р	f		b	g					ba			2				р		Э	t		
5 Herrera																		11	f					
6 Baltazar	f a	ba	f																t	e			g	
9 Estrada	g b	g	i			g		g		f		g g			g	bp	bg		fa					f
10 Martinez E	p gg	ft	t b				а	g	а				a	g		2			р	f g	g			
12 Garcia							rs	\$	r	1	r	s r	r		r	r r								
13 Soto	ba	f	f f										а	g	р	t	x g		рg	b		g		
17 Cetino					t	g			g	bg	f		t g		t	f	t			р			b	
18 Flores					g	a a	g		t	р		а		f	а						f		g	
19 Gonzalez																								
24 Blanco		C.	2	f			f	ba	t b	f	iр	g											t a	р
38 Molina	s r	r sr		r r	r	r r										r			s r	s		r		S S
45 Garcia																								f

Azerbaijan

1 Mammadyarov r r r r	S SSS	n n n n n	sr s rr rtr	rsr rs r	rssrrrs rrs t
4 Musayev V g t	р	f bt			
7 Sarkhanov E	ei	g	t		c ftp
8 Guliyev E t t t	a p g	f t	ft g	f p g	a t
11 Nazaraliyev S p a	g f p	g g t	t	t ig tgt	f tt f
13 Eyyublu E					
18 Mehdiyev A f	t f			g	
19 Ismayilov R	×2		2		p g ap
22 Ismayilov J t	g g	a t	g a	a gaf	
24 Muradov R					
77 Aliyev R	fg			f	t c f
99 Arikhov S		g	9		t2 g t t

In game	g Goal scored	f Missed shot	a Assist	t Technical faults	b Steal		
2 2min suspension	e Eearned 7m	c Commited 7m	y Yellow card	r Red Card	k Blue card		
i Eearned 2min.	x Block	4 4min suspension	p Pass for clear chance	s Saved shot	r Received goal		
Handball statistics and livescore by Toma-soft ltd (www.toma-soft.hr)							