

Group B, 3. round



Match Team Statistics Match No. 10

# Cyprus 24 - 21 Australia

(11 - 11) (13 - 10)

27.4.2023. 14:30 Attendance: 63 Palace of Culture and Sports

Referees: Danielo Bozhinovski (MKD) / Viktor Nachevski (MKD)

## **Cyprus**

Players					Goa	ls / sh	ots					A	ttac	k			Def.		Pe	nal	ties	ТР
# Surname and name	S	Tot.	%	9m	6m	Wing	7m	FB	Brk.	LD	As.	PC	E7	E2	TF	St.	<b>C7</b>	Blk	YC	2m	R	ij 'P
1 ORFANOS Christos																						
2 PETROU Antonis																						
3 TARTIOS Christos		3/4	75			2/3		1/1								1						49:14
5 HADJIPETROU Christoforos	S	0/3	0			0/2		0/1														10:02
6 MARKIDES Theodoros																						
7 PARASKEVA Loucas		3/5	60	3/4	0/1							1	1	1	3					1		13:03
9 TIKKAS Stefanos	S	2/4	50		2/4										2	1						59:21
10 MELISSAS Stephanos	S	4/4	100						4/4			3	1	1	7	1		1				60:00
11 HADJIANTONIS Leonidas																						
12 PPOUMOS Georgios	S										1											59:01
20 GEORGIADIS Marios		1/1	100	1/1																		9:33
	S	1/2	50	0/1					1/1			1	1		3	1		1				39:46
33 KRITIKOS Georgios Ioannis	S	2/7	29			2/6		0/1				1	1	1	1							60:00
37 CHARALAMBOUS Alexandros	S	8/12	67	2/5			4/5	1/1	1/1		6	5	1		7	1						60:00
Team / bench																						
UKUPNO		24/42	57	6/11	2/5	4/11	4/5	2/4	6/6	0/0	7	11	5	3	23	5	0	2	0	1	0	)

	Goalkeepers	Saves / shots								
#.	Surname and name	Tot.	%	9m	6m	Wing	7m	FB	Brk.	LD
1	ORFANOS Christos									
12	PPOUMOS Georgios	11/32	34	6/10	3/6	0/1		1/6	0/8	1/1
	TOTAL	11/32	34	6/10	3/6	0/1	0/0	1/6	0/8	1/1

Coach: Andreas Andreou

Number of attacks: 63, Efficiency: 38%, Average Duration: 28.63 seconds

#### Attack by type of defense

	Shots	9m	6m	Wing	TF	E7	E2
On def. 6-0	16/29	6/11	2/5	3/8	23	5	3
On def. 4-2	2/4	0/0	0/0	1/3	0	0	0
Fastbreak	2/4				0	0	0

## Attack with superiority / minority / goalkeeper out

		Atta	Reaction				
	Att.	Eff.	Shots	TF	FB	LD	Tot.
6 on 6 (GK out)	2	0%	0/0	2	0/0	0/1	0/1
6 on 6	57	39%	22/37	20			
6 on 5	4	50%	2/3	1			

Player superiority / GK out counted at the end of attack (in case it changes during attack)

## Defense by type

	Total	9m	6m	Wing	Stl.	<b>C7</b>	2m
Def. 6-0	13/27	4/14	3/6	0/0	2	0	0
Def. 3-3	2/4	0/1	0/1	0/0	3	0	1
Fastbreak	5/6				0	0	0

# Defense with superiority / minority / goalkeeper out

		Atta	Reaction				
	Att.	Eff.	Shots	TF	FB	LD	Tot.
6 on 6	59	34%	20/36	23			
5 on 6	3	33%	1/2	1			
6 on 5	2	0%	0/1	1			

Numbers show attacking numbers of oponnent. Lower efficiency of oponnent means better defense of this team



Group B, 3. round



Match Team Statistics Match No. 10

# Cyprus 24 - 21 Australia

(11 - 11) (13 - 10)

27.4.2023. 14:30 Attendance: 63

Palace of Culture and Sports

Referees: Danielo Bozhinovski (MKD) / Viktor Nachevski (MKD)

# Shot distribution by player

2 A. Petrou			3 C. Tartios					
						2		
				1/1				
-				1 post				

artios		5 C. Hadjipetrou					
	2/2						
			0/1				
			1 post 1	miss.			

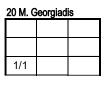
6 T. Markides							

7 L. Paraskeva							
		2/2					
	0/2						
	1/1						

9 S. Tikkas							
1/1		1/1					
0/1		0/1					

10 S. N	10 S. Melissas						
2/2		2/2					

11 L. Hadjiantonis										





33 G. K	33 G. Kritikos											
0/1												
0/1		1/1										
2 post 1	miss. 1/1	lob										

37 A. Charalambous										
		0/1								
5/5	0/1	3/4								
1 post										

TOTAL												
1/1		5/5										
0/2	0/2	0/2										
9/11	1/2	7/8										
5 post 3	miss. 1/1	lob										

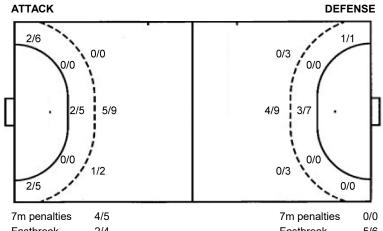
## Saves distribution goalkeepers

<u>1 C. O</u>	1 C. Orfanos											
l												
<b>-</b>												
l												

12 G.	Ppoun	nos
0/2		1/3
1/1	3/3	1/1
1/9	3/3	1/10

	1/3
3/3	1/1
3/3	1/10

# Shots by position



7m penalties	4/5
Fastbreak	2/4
Breakthrough	6/6
Long dist.	0/0

0/0
5/6
8/9
0/1

# **Shooting statistics**

Position	Goals	Sav.	Miss.	Post	Blk.	Total	%
Back (9m)	6	3	1	1	0	11	55
Line (6m)	2	3	0	0	0	5	40
Wing	4	3	1	3	0	11	36
7m penalties	4	1	0	0	0	5	80
Fastbreak	2	0	1	1	0	4	50
Breakthrough	6	0	0	0	0	6	100
Total	24	10	3	5	0	42	57

#	Jersey number	Tot.	Total shooting	6m	6m (line) shooting	9m	9m shooting	Wng	Wing shooting	FB	Fastbreak sh.	7m	7m penalty sh.
Brk	. Breakthrough sh.	LD	Long distance sh.	As.	Assists	PC	Pass clear chance	E7	Eearned 7m pen.	TF	Technical faults	St.	Steals
2m	2m punishments	C7.	Commited 7m	E2	Eearned 2m pun.	YC.	Yellow cards	R/B	Red/Blue cards	Blk.	Blocks	S	Starting Line-up



Group B, 3. round



Match Team Statistics Match No. 10

Cyprus 24 - 21 Australia

(11 - 11)(13 - 10)

27.4.2023. 14:30 Attendance: 63 Palace of Culture and Sports

Referees: Danielo Bozhinovski (MKD) / Viktor Nachevski (MKD)

#### **Australia**

	Players			Goals / shots									Attack							Penalties				TP
#	Surname and name	S	Tot.	%	9m	6m	Wing	7m	FB	Brk.	LD	As.	PC	<b>E7</b>	E2	TF	St.	C7	Blk	YC	2m	R	В	IP
1		S										1												57:42
3		S	1/1	100						1/1			1			2								18:32
4	LANGENBERG Hamish Liam	S	2/2	100					2/2								1	1						54:32
5	FALLAH Christopher Abraham																							3:24
6	PROKIC Pavle	S	1/2	50			1/1		0/1								1	1			1			40:10
7	ANDERSON Timothy Ryan	S	5/8	63	2/4					3/3	0/1	4				7	1	1		1	1			54:43
8	GAHAN Caleb Wilson		2/9	22	1/8					1/1		4	3			8	2	1			1			45:02
9	MEAGHER Rohan Andrew																							
10	LAUTZ Thiemo																							28:23
12	REID Daniel Mackenzie																							0:12
		S	0/3	0	0/1	0/2										4		1						34:05
15	GILLESPIE Adam Aubrey John		1/1	100						1/1														3:39
17	PENA GONZALEZ Alejandro		3/5	60	1/2					2/3					1									22:27
19	WARRENER Karl Blandford	S	6/8	75		3/5			3/3							4	2							57:09
	Team / bench				•																			
	UKUPNO		21/39	54	4/15	3/7	1/1	0/0	5/6	8/9	0/1	9	4	0	1	25	7	5	0	1	3	0	0	

	Goalkeepers				Sa	ives / s	hots			
#.	Surname and name	Tot.	%	9m	6m	Wing	7m	FB	Brk.	LD
1	MCCOURT Bjoern Svineng	10/33	30	3/9	3/5	3/7	1/4	0/2	0/6	
12	REID Daniel Mackenzie	0/1	0				0/1			
	TOTAL	10/34	29	3/9	3/5	3/7	1/5	1/2	0/6	0/0

Coach: Taip Ramadani

Number of attacks: 64, Efficiency: 33%, Average Duration: 27.94 seconds

#### Attack by type of defense

	Shots	9m	6m	Wing	TF	E7	E2
On def. 6-0	13/27	4/14	3/6	0/0	16	0	0
On def. 3-3	2/4	0/1	0/1	0/0	9	0	1
Fastbreak	5/6				0	0	0

#### Attack with superiority / minority / goalkeeper out

	Attack				Reaction		
	Att.	Eff.	Shots	TF	FB	LD	Tot.
6 on 6	59	34%	20/36	23			
5 on 6	3	33%	1/2	1			
6 on 5	2	0%	0/1	1			

Player superiority / GK out counted at the end of attack (in case it changes during attack)

## Defense by type

	Total	9m	6m	Wing	Stl.	<b>C7</b>	2m
Def. 6-0	16/29	6/11	2/5	3/8	7	5	3
Def. 4-2	2/4	0/0	0/0	1/3	0	0	0
Fastbreak	2/4				0	0	0

# Defense with superiority / minority / goalkeeper out

	Attack				Reaction		
	Att.	Eff.	Shots	TF	FB	LD	Tot.
6 on 6 (GK out)	2	0%	0/0	2	0/0	0/1	0/1
6 on 6	57	39%	22/37	20			
6 on 5	4	50%	2/3	1			

Numbers show attacking numbers of oponnent. Lower efficiency of oponnent means better defense of this team



Group B, 3. round



Match Team Statistics Match No. 10

# Cyprus 24 - 21 Australia

(11 - 11) (13 - 10)

27.4.2023. 14:30 Attendance: 63

Palace of Culture and Sports

Referees: Danielo Bozhinovski (MKD) / Viktor Nachevski (MKD)

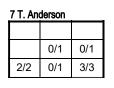
## Shot distribution by player

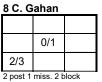
3 J. Crook				
		1/1		

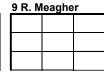
4 H. Langenberg				
4/4		4/4		
1/1		1/1		

í	5 C. Fallah					


6 P. Prokic					
	0/1				
		1/1			








10 T. Lautz					





17 A. Pena Gonzalez						
	1/1					
	0/1	2/2				
1 miss.						

19 K. Warrener				
2/2		1/2		
3/3				
1 post	•			

TOTAL										
2/2		2/3								
0/1	0/3	0/1								
8/9	0/3	9/10								

3 post 2 miss. 2 block

## Saves distribution goalkeepers

1 B. Mccourt									
0/1		0/5							
2/2	2/2	2/2							
2/10	1/2	1/8							

12 D. Reid										
<b>-</b>										
0/1										

TOTAL									
0/1		0/5							
2/2	2/2	2/2							
2/11	1/2	1/8							

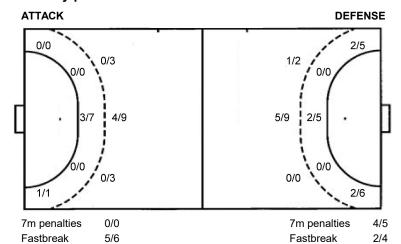
# Shots by position

Breakthrough

Long dist.

8/9

0/1



# Shooting statistics Position Goals

Position	Goals	Sav.	Miss.	Post	Blk.	Total	%
Back (9m)	4	6	1	2	2	15	27
Line (6m)	3	3	0	1	0	7	43 100
Wing	1			0	0		
7m penalties	0	0	0	0	0	0	0
Fastbreak	5	1	0	0	0	6	83
Breakthrough	8	0	1	0	0	9	89
Total	21	10	2	3	2	38	55

#	Jersey number	Tot.	Total shooting	6m	6m (line) shooting	9m	9m shooting	Wng	Wing shooting	FB	Fastbreak sh.	7m	7m penalty sh.
Brk.	Breakthrough sh.	LD	Long distance sh.	As.	Assists	PC	Pass clear chance	E7	Eearned 7m pen.	TF	Technical faults	St.	Steals
2m	2m punishments	C7.	Commited 7m	E2	Eearned 2m pun.	YC.	Yellow cards	R/B	Red/Blue cards	Blk.	Blocks	S	Starting Line-up
								4					

6/6

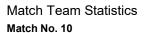
0/0

Breakthrough

Long dist.



Group B, 3. round

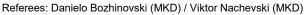


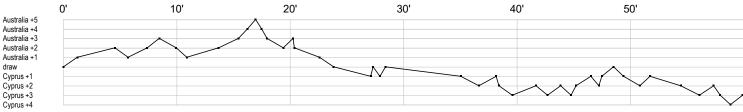
# Cyprus 24 - 21 Australia

(11 - 11)(13 - 10)

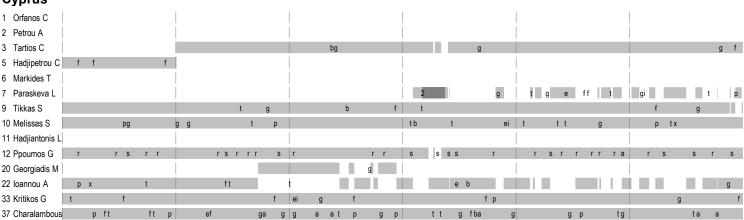
27.4.2023. 14:30 Attendance: 63

Palace of Culture and Sports





## **Cyprus**



#### **Australia**



a Assist Yellow card

Technical faults

**b** Steal

Block