

Group D, 2. round



26.4.2023. 19:00

Match Team Statistics Match No. 8

# Bulgaria 23 - 19 Nigeria

(13 - 11)(10 - 8)

Attendance: 250

Palace of Culture and Sports

Referees: Khasan Ismoilov (UZB) / Khusan Ismoilov (UZB)

### Bulgaria

|    | Players                  |   |       |     |       | Goa | ls / sh | ots |     |      |     |     | A  | tac       | K  |    |     | Def.      |     | Pe | nal | ties | \$ | TP    |
|----|--------------------------|---|-------|-----|-------|-----|---------|-----|-----|------|-----|-----|----|-----------|----|----|-----|-----------|-----|----|-----|------|----|-------|
| #  | Surname and name         | S | Tot.  | %   | 9m    | 6m  | Wing    | 7m  | FB  | Brk. | LD  | As. | PC | <b>E7</b> | E2 | TF | St. | <b>C7</b> | Blk | YC | 2m  | R    | В  | IP    |
| 3  | POPOV Yordan             |   | 1/2   | 50  | 1/2   |     |         |     |     |      |     | 1   |    |           |    | 2  |     |           |     |    | 1   |      |    | 21:19 |
| 4  | YORGOV Vladislav         |   | 4/6   | 67  | 1/1   |     | 2/3     |     | 1/2 |      |     |     |    |           |    |    |     | 1         |     |    |     |      |    | 12:27 |
| 7  | PETKOV Ivo               |   | 0/2   | 0   | 0/1   |     | 0/1     |     |     |      |     |     |    |           |    | 2  |     |           |     |    |     | 1    |    | 36:15 |
| 8  | STANCHEV Preslav         | S | 0/2   | 0   | 0/1   |     |         |     | 0/1 |      |     |     |    |           |    |    | 1   | 1         |     |    |     |      |    | 23:34 |
| 10 | PETKOV Petko             |   |       |     |       |     |         |     |     |      |     | 1   |    |           |    | 1  | 1   |           | 1   |    | 1   |      |    | 31:31 |
| 11 | GENOV Nikolay            | S | 0/3   | 0   | 0/3   |     |         |     |     |      |     |     | 1  | 1         |    | 3  |     |           |     |    | 1   |      |    | 23:57 |
| 12 | DIMITROV Stefan          |   |       |     |       |     |         |     |     |      |     |     |    |           |    |    |     |           |     |    |     |      |    | 0:38  |
| 16 | PETROV Nikolay           | S |       |     |       |     |         |     |     |      |     | 1   |    |           |    | 1  |     |           |     |    |     |      |    | 55:55 |
| 19 | DIMITROV Svetlin         | S | 5/9   | 56  | 0/1   |     | 0/1     | 2/3 | 3/3 | 0/1  |     | 3   | 1  |           |    | 4  | 1   | 1         |     |    |     |      |    | 50:48 |
| 42 | KALCHEV Todor            |   |       |     |       |     |         |     |     |      |     |     |    |           |    |    |     |           |     |    |     |      |    |       |
| 44 | SIMEONOV Bozhidar        | S | 1/1   | 100 |       | 1/1 |         |     |     |      |     |     |    | 1         |    |    |     |           |     |    | 1   |      |    | 47:29 |
| 77 | IVANOV Mihael Krasimirov |   | 7/9   | 78  | 6/8   | 1/1 |         |     |     |      |     | 1   |    | 1         | 1  | 1  | 1   |           |     |    | 1   |      |    | 25:50 |
| 87 | YAKUBOV Dzhoshkun        | S | 3/4   | 75  | 1/2   | 1/1 |         | 1/1 |     |      |     | 1   |    | 1         | 2  | 2  |     | 3         | 1   |    | 2   |      |    | 46:08 |
| 99 | VASILEV Kristian         | S | 2/8   | 25  | 2/8   |     |         |     |     |      |     | 1   | 3  |           | 2  | 3  | 1   |           |     |    |     |      |    | 44:09 |
|    | Team / bench             |   |       |     |       |     |         |     |     |      |     |     |    |           |    |    |     |           |     | 1  |     |      |    |       |
|    | UKUPNO                   |   | 23/46 | 50  | 11/27 | 3/3 | 2/5     | 3/4 | 4/6 | 0/1  | 0/0 | 9   | 5  | 4         | 5  | 19 | 5   | 6         | 2   | 1  | 7   | 1    | 0  |       |

|    | Goalkeepers      |       |    | Saves / shots |     |      |     |     |      |     |  |  |  |
|----|------------------|-------|----|---------------|-----|------|-----|-----|------|-----|--|--|--|
| #. | Surname and name | Tot.  | %  | 9m            | 6m  | Wing | 7m  | FB  | Brk. | LD  |  |  |  |
| 12 | DIMITROV Stefan  | 1/2   | 50 |               |     |      | 1/2 |     |      |     |  |  |  |
| 16 | PETROV Nikolay   | 13/30 | 43 | 6/8           | 4/8 | 1/3  | 1/4 | 0/2 | 1/5  |     |  |  |  |
|    | TOTAL            | 14/32 | 44 | 6/8           | 4/8 | 1/3  | 2/6 | 0/2 | 1/5  | 0/0 |  |  |  |

Coach: Iliyan Vasilev

Number of attacks: 61, Efficiency: 38%, Average Duration: 28.72 seconds

#### Attack by type of defense

|             | Shots | 9m   | 6m  | Wing | TF | E7 | E2 |
|-------------|-------|------|-----|------|----|----|----|
| On def. 6-0 | 13/29 | 8/21 | 3/3 | 2/4  | 14 | 4  | 4  |
| On def. 4-2 | 3/7   | 3/6  | 0/0 | 0/1  | 5  | 0  | 1  |
| Fastbreak   | 4/6   |      |     |      | 0  | 0  | 0  |

### Attack with superiority / minority / goalkeeper out

|                 |      | -    |          |    |     |     |      |
|-----------------|------|------|----------|----|-----|-----|------|
|                 |      | Atta | Reaction |    |     |     |      |
|                 | Att. | Eff. | Shots    | TF | FB  | LD  | Tot. |
| 6 on 6 (GK out) | 7    | 57%  | 4/5      | 2  | 0/0 | 1/1 | 1/1  |
| 6 on 5 (GK out) | 1    | 0%   | 0/1      | 0  | 0/0 | 0/0 | 0/0  |
| 6 on 6          | 40   | 33%  | 13/25    | 15 |     |     |      |
| 6 on 5          | 10   | 50%  | 5/8      | 2  |     |     |      |
| 5 on 6          | 2    | 50%  | 1/2      | 0  |     |     |      |
| 4 on 6          | 1    | 0%   | 0/1      | 0  |     |     |      |

Player superiority / GK out counted at the end of attack (in case it changes during attack)

### Defense by type

|           | Total | 9m   | 6m  | Wing | Stl. | <b>C7</b> | 2m |
|-----------|-------|------|-----|------|------|-----------|----|
| Def. 6-0  | 1/1   | 0/0  | 0/0 | 0/0  | 3    | 1         | 2  |
| Def. 5-1  | 0/3   | 0/2  | 0/0 | 0/0  | 0    | 1         | 0  |
| Def. 4-2  | 10/27 | 2/14 | 3/7 | 2/3  | 2    | 4         | 5  |
| Fastbreak | 2/2   |      |     |      | 0    | 0         | 0  |

### Defense with superiority / minority / goalkeeper out

|        |      | Atta | Reaction |    |    |    |      |
|--------|------|------|----------|----|----|----|------|
|        | Att. | Eff. | Shots    | TF | FB | LD | Tot. |
| 6 on 6 | 41   | 29%  | 12/25    | 16 |    |    |      |
| 5 on 6 | 7    | 29%  | 2/4      | 3  |    |    |      |
| 6 on 5 | 11   | 36%  | 4/7      | 4  |    |    |      |
| 5 on 5 | 1    | 0%   | 0/0      | 1  |    |    |      |
| 6 on 4 | 1    | 100% | 1/1      | 0  |    |    |      |

Numbers show attacking numbers of oponnent. Lower efficiency of oponnent means better defense of this team



Group D, 2. round



Match Team Statistics Match No. 8

### Bulgaria 23 - 19 Nigeria

(13 - 11)(10 - 8)

26.4.2023. 19:00 Attendance: 250

Palace of Culture and Sports

Referees: Khasan Ismoilov (UZB) / Khusan Ismoilov (UZB)

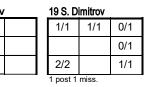
### Shot distribution by player

| 3 Y. Popov |     | 4 V. Y |  |     |
|------------|-----|--------|--|-----|
|            | 1/1 | 1/1    |  | 0/1 |
|            |     | 0/1    |  |     |
|            | 0/1 | 1/1    |  | 2/2 |
|            |     |        |  |     |


| gov |     | 7 I. Petkov |       |  |  |  |  |  |  |
|-----|-----|-------------|-------|--|--|--|--|--|--|
|     | 0/1 |             |       |  |  |  |  |  |  |
|     |     |             |       |  |  |  |  |  |  |
|     | 2/2 |             |       |  |  |  |  |  |  |
|     |     | 1 post 1    | miss. |  |  |  |  |  |  |

| 8 P. Stanchev |  |  |  |  |  |  |  |  |
|---------------|--|--|--|--|--|--|--|--|
|               |  |  |  |  |  |  |  |  |
| 0/1           |  |  |  |  |  |  |  |  |
| 0/1           |  |  |  |  |  |  |  |  |







| 42 T. Kalchev |  |  |  |  |  |  |  |  |
|---------------|--|--|--|--|--|--|--|--|
|               |  |  |  |  |  |  |  |  |
|               |  |  |  |  |  |  |  |  |
|               |  |  |  |  |  |  |  |  |
|               |  |  |  |  |  |  |  |  |
|               |  |  |  |  |  |  |  |  |



| 77 M. Ivanov |     |     |  |  |  |  |  |  |
|--------------|-----|-----|--|--|--|--|--|--|
| 2/2          | 1/1 |     |  |  |  |  |  |  |
|              | 0/1 | 1/1 |  |  |  |  |  |  |
| 1/1          | 1/1 | 1/1 |  |  |  |  |  |  |
| 1 block      |     |     |  |  |  |  |  |  |





| TOTAL       |     |       |  |  |  |  |  |  |  |
|-------------|-----|-------|--|--|--|--|--|--|--|
| 5/5         | 2/2 | 2/4   |  |  |  |  |  |  |  |
| 0/2         | 0/1 | 1/2   |  |  |  |  |  |  |  |
| 6/8 2/2 5/6 |     |       |  |  |  |  |  |  |  |
| 4 + 0       | 4 1 | Jaale |  |  |  |  |  |  |  |

Saves distribution goalkeepers

| 12 S. I | Dimitro | ΟV  |
|---------|---------|-----|
| 0/1     |         |     |
|         |         |     |
|         |         | 1/1 |

| 16 N. | Petrov |     |
|-------|--------|-----|
| 2/2   | 1/1    | 0/3 |
| 3/4   | 2/2    | 2/3 |
| 1/6   | 2/3    | 0/6 |

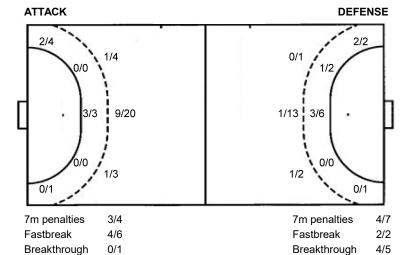
| TOTA | _   |     |
|------|-----|-----|
| 2/3  | 1/1 | 0/3 |
| 3/4  | 2/2 | 2/3 |
| 1/6  | 2/3 | 1/7 |

Long dist.

### Shots by position

Long dist.

0/0



### **Shooting statistics**

| Position     | Goals | Sav. | Miss. | Post | Blk. | Total | %   |
|--------------|-------|------|-------|------|------|-------|-----|
| Back (9m)    | 11    | 4    | 9     | 2    | 1    | 27    | 41  |
| Line (6m)    | 3     | 0    | 0     | 0    | 0    | 3     | 100 |
| Wing         | 2     | 2    | 0     | 1    | 0    | 5     | 40  |
| 7m penalties | 3     | 1    | 0     | 0    | 0    | 4     | 75  |
| Fastbreak    | 4     | 2    | 0     | 0    | 0    | 6     | 67  |
| Breakthrough | 0     | 0    | 0     | 1    | 0    | 1     | 0   |
| Total        | 23    | 9    | 9     | 4    | 1    | 46    | 50  |

| # | Jersey number        | Tot. | Total shooting    | 6m  | 6m (line) shooting | 9m  | 9m shooting       | Wng | Wing shooting   | FB   | Fastbreak sh.    | 7m  | 7m penalty sh.   |
|---|----------------------|------|-------------------|-----|--------------------|-----|-------------------|-----|-----------------|------|------------------|-----|------------------|
| В | rk. Breakthrough sh. | LD   | Long distance sh. | As. | Assists            | PC  | Pass clear chance | E7  | Eearned 7m pen. | TF   | Technical faults | St. | Steals           |
| 2 | n 2m punishments     | C7.  | Commited 7m       | E2  | Eearned 2m pun.    | YC. | Yellow cards      | R/B | Red/Blue cards  | Blk. | Blocks           | S   | Starting Line-up |
|   |                      |      |                   |     |                    |     |                   |     |                 |      |                  |     |                  |

1/1



Group D, 2. round



Match Team Statistics Match No. 8

### Bulgaria 23 - 19 Nigeria

(13 - 11) (10 - 8)

26.4.2023. 19:00 Attendance: 250

Palace of Culture and Sports

Referees: Khasan Ismoilov (UZB) / Khusan Ismoilov (UZB)

### Nigeria

| Players                            |   |       |    |      | Goa | ls / sh | ots |     |      |     |     | A  | ttac | k  |    |     | Def.      |     | Pe | nal | ties | , | TP    |
|------------------------------------|---|-------|----|------|-----|---------|-----|-----|------|-----|-----|----|------|----|----|-----|-----------|-----|----|-----|------|---|-------|
| # Surname and name                 | S | Tot.  | %  | 9m   | 6m  | Wing    | 7m  | FB  | Brk. | LD  | As. | РС | E7   | E2 | TF | St. | <b>C7</b> | Blk | YC | 2m  | R    | В | IF    |
| 2 YUSUF Faruk                      | S | 6/12  | 50 | 2/6  |     |         | 2/4 | 1/1 |      | 1/1 | 1   |    | 1    | 4  | 7  | 1   |           | 1   |    |     |      |   | 60:00 |
| 3 SALAMI Hakeem Damilare           | S | 4/5   | 80 |      | 1/1 | 2/2     | 0/1 | 1/1 |      |     |     |    |      | 1  | 3  | 2   | 1         |     |    |     |      |   | 46:02 |
| 4 ALIYU Aminu                      |   |       |    |      |     |         |     |     |      |     |     | 1  |      |    | 1  | 1   | 1         |     |    | 1   |      |   | 6:48  |
| 5 AMUSAN Oluwaseun Adeniji         | S | 0/1   | 0  |      |     | 0/1     |     |     |      |     |     |    | 1    |    | 2  |     |           |     |    |     |      |   | 49:05 |
| 6 KUTI James Akorede               | S | 2/6   | 33 | 0/1  | 2/5 |         |     |     |      |     |     |    | 1    | 1  |    | 1   |           |     |    |     |      |   | 32:42 |
| 10 DIKKO Ibrahim                   | S | 4/6   | 67 | 0/2  |     |         | 2/2 |     | 2/2  |     | 1   | 1  | 3    | 2  | 6  |     |           |     |    |     |      |   | 60:00 |
| 22 YUSUF Solomon                   |   |       |    |      |     |         |     |     |      |     |     |    |      |    |    |     | 1         |     |    |     |      |   | 13:58 |
| 30 AGADA Anthony Ngbede            |   |       |    |      |     |         |     |     |      |     |     |    |      |    |    |     |           |     |    | 2   |      |   | 21:47 |
| 40 KINGSLEY IFENNA Okubuike        | S | 0/6   | 0  | 0/6  |     |         |     |     |      |     | 1   |    |      |    | 2  | 1   | 1         |     |    |     |      |   | 38:09 |
| 55 ADAMOLUGBE Oladunjoye Babatunde | S |       |    |      |     |         |     |     |      |     | 1   |    |      |    |    |     |           |     |    |     |      |   | 60:00 |
| 83 ANI Obinna                      |   | 3/6   | 50 | 0/1  | 1/2 |         |     |     | 2/3  |     |     |    | 1    |    | 3  |     |           |     |    | 1   |      |   | 28:39 |
| 99 BELLO Daniel                    |   |       |    |      |     |         |     |     |      |     |     |    |      |    |    |     |           |     |    |     | 1    |   | 2:50  |
| Team / bench                       |   |       |    |      |     |         |     |     |      |     |     |    |      |    |    |     |           |     |    |     |      |   |       |
| UKUPNO                             |   | 19/42 | 45 | 2/16 | 4/8 | 2/3     | 4/7 | 2/2 | 4/5  | 1/1 | 4   | 2  | 7    | 8  | 24 | 6   | 4         | 1   | 0  | 4   | 1    | 0 |       |

|    | Goalkeepers                     |      |    |      | Sa  | ives / s | hots |     |      |     |
|----|---------------------------------|------|----|------|-----|----------|------|-----|------|-----|
| #. | Surname and name                | Tot. | %  | 9m   | 6m  | Wing     | 7m   | FB  | Brk. | LD  |
| 55 | ADAMOLUGBE Oladunjoye Babatunde | 9/32 | 28 | 4/15 | 0/3 | 2/4      | 1/4  | 2/6 |      |     |
|    | TOTAL                           | 9/32 | 28 | 4/15 | 0/3 | 2/4      | 1/4  | 2/6 | 0/0  | 0/0 |

Coach: Solomon Martins Yola

Number of attacks: 61, Efficiency: 31%, Average Duration: 30.23 seconds

#### Attack by type of defense

|             | Shots | 9m   | 6m  | Wing | TF | E7 | E2 |
|-------------|-------|------|-----|------|----|----|----|
| On def. 6-0 | 1/1   | 0/0  | 0/0 | 0/0  | 8  | 2  | 3  |
| On def. 5-1 | 0/3   | 0/2  | 0/0 | 0/0  | 1  | 1  | 0  |
| On def. 4-2 | 10/27 | 2/14 | 3/7 | 2/3  | 15 | 4  | 5  |
| Fastbreak   | 2/2   |      |     |      | 0  | 0  | 0  |

### Attack with superiority / minority / goalkeeper out

|        |      | Atta | ick   |    | R  | eactio | n    |
|--------|------|------|-------|----|----|--------|------|
|        | Att. | Eff. | Shots | TF | FB | LD     | Tot. |
| 6 on 6 | 41   | 29%  | 12/25 | 16 |    |        |      |
| 5 on 6 | 7    | 29%  | 2/4   | 3  |    |        |      |
| 6 on 5 | 11   | 36%  | 4/7   | 4  |    |        |      |
| 5 on 5 | 1    | 0%   | 0/0   | 1  |    |        |      |
| 6 on 4 | 1    | 100% | 1/1   | 0  |    |        |      |

Player superiority / GK out counted at the end of attack (in case it changes during attack)

#### Defense by type

|           | Total | 9m   | 6m  | Wing | Stl. | <b>C7</b> | 2m |
|-----------|-------|------|-----|------|------|-----------|----|
| Def. 6-0  | 13/29 | 8/21 | 3/3 | 2/4  | 4    | 4         | 3  |
| Def. 4-2  | 3/7   | 3/6  | 0/0 | 0/1  | 2    | 0         | 1  |
| Fastbreak | 4/6   |      |     |      | 0    | 0         | 0  |

#### Defense with superiority / minority / goalkeeper out

|                 |      | Atta | Reaction |    |     |     |      |
|-----------------|------|------|----------|----|-----|-----|------|
|                 | Att. | Eff. | Shots    | TF | FB  | LD  | Tot. |
| 6 on 6 (GK out) | 7    | 57%  | 4/5      | 2  | 0/0 | 1/1 | 1/1  |
| 6 on 5 (GK out) | 1    | 0%   | 0/1      | 0  | 0/0 | 0/0 | 0/0  |
| 6 on 6          | 40   | 33%  | 13/25    | 15 |     |     |      |
| 6 on 5          | 10   | 50%  | 5/8      | 2  |     |     |      |
| 5 on 6          | 2    | 50%  | 1/2      | 0  |     |     |      |
| 4 on 6          | 1    | 0%   | 0/1      | 0  |     |     |      |

Numbers show attacking numbers of oponnent. Lower efficiency of oponnent means better defense of this team



Group D, 2. round



Match Team Statistics Match No. 8

# Bulgaria 23 - 19 Nigeria

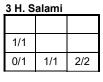
(13 - 11) (10 - 8)

26.4.2023. 19:00 Attendance: 250 Palace of Culture and Sports

Referees: Khasan Ismoilov (UZB) / Khusan Ismoilov (UZB)

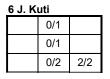
### Shot distribution by player

| 2 F. Y   | usuf  |     |
|----------|-------|-----|
|          |       | 3/3 |
|          | 1/1   | 1/2 |
| 1/1      |       | 0/1 |
| 3 micc ' | hlock |     |



| 4 A | 4 A. Aliyu |  |  |  |
|-----|------------|--|--|--|
|     |            |  |  |  |
|     |            |  |  |  |
|     |            |  |  |  |


| 5 O. Amusan |     |  |  |
|-------------|-----|--|--|
|             |     |  |  |
|             | 0/1 |  |  |
|             |     |  |  |



| 10 I. Dikko |  |     |  |
|-------------|--|-----|--|
| 1/1         |  |     |  |
| 0/1         |  | 0/1 |  |
| 2/2         |  | 1/1 |  |

| <br>22 S. Yusuf |  |  |  |  |
|-----------------|--|--|--|--|
|                 |  |  |  |  |
|                 |  |  |  |  |
|                 |  |  |  |  |
|                 |  |  |  |  |
|                 |  |  |  |  |
|                 |  |  |  |  |

| 30 A. Agada |  |  |  |  |
|-------------|--|--|--|--|
|             |  |  |  |  |
|             |  |  |  |  |
|             |  |  |  |  |



| 83 O. Ani |  |     |  |
|-----------|--|-----|--|
| 0/1       |  |     |  |
| 0/1       |  |     |  |
| 2/2       |  | 1/1 |  |
| 1 miss.   |  |     |  |

| 99 D. Bello |  |  |  |
|-------------|--|--|--|
|             |  |  |  |
|             |  |  |  |
|             |  |  |  |
|             |  |  |  |

| TOTA | L        |     |
|------|----------|-----|
| 1/3  | 0/1      | 3/3 |
| 1/4  | 1/3      | 1/3 |
| 5/6  | 1/3      | 6/7 |
| 7 (  | Mala ala |     |

7 miss. 2 block

#### Saves distribution goalkeepers

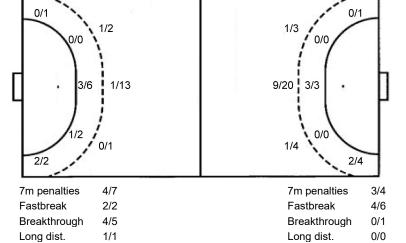
55 O. Adamolugbe TO

| 0/5 | 0/2 | 2/4 |
|-----|-----|-----|
| 2/2 | 1/1 | 1/2 |
| 2/8 | 0/2 | 1/6 |

| TOTAL |     |     |  |  |
|-------|-----|-----|--|--|
| 0/5   | 0/2 | 2/4 |  |  |
| 2/2   | 1/1 | 1/2 |  |  |
| 2/8   | 0/2 | 1/6 |  |  |

### Shots by position

# ATTACK DEFENSE



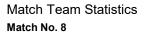
### **Shooting statistics**

| Position     | Goals | Sav. | Miss. | Post | Blk. | Total | %   |
|--------------|-------|------|-------|------|------|-------|-----|
| Back (9m)    | 2     | 6    | 6     | 0    | 2    | 16    | 13  |
| Line (6m)    | 4     | 4    | 0     | 0    | 0    | 8     | 50  |
| Wing         | 2     | 1    | 0     | 0    | 0    | 3     | 67  |
| 7m penalties | 4     | 2    | 1     | 0    | 0    | 7     | 57  |
| Fastbreak    | 2     | 0    | 0     | 0    | 0    | 2     | 100 |
| Breakthrough | 4     | 1    | 0     | 0    | 0    | 5     | 80  |
| Total        | 18    | 14   | 7     | 0    | 2    | 41    | 44  |



26.4.2023. 19:00

Group D, 2. round

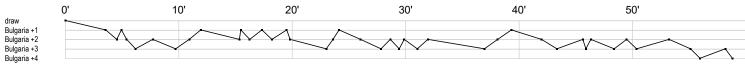


# Bulgaria 23 - 19 Nigeria


(13 - 11)(10 - 8)

Attendance: 250 Palace of Culture and Sports


Referees: Khasan Ismoilov (UZB) / Khusan Ismoilov (UZB)



#### Bulgaria



#### Nigeria



Block