

Group D, 1. round



Match Team Statistics Match No. 4

Azerbaijan 19 - 30 Bulgaria

(9 - 14) (10 - 16)

25.4.2023. 19:00 Attendance: 488

Palace of Culture and Sports

Referees: Ante Mikelic (CRO) / Petar Paradina (CRO)

Azerbaijan

	Players					Goa	ls / sh	ots					A	ttac	k			Def.	i	Pe	enal	ties	>	TP
#	Surname and name	S	Tot.	%	9m	6m	Wing	7m	FB	Brk.	LD	As.	PC	E7	E2	TF	St.	C7	Blk	YC	2m	R	В	IP
1	MAMMADYAROV Elshad	S										1				1								59:45
4	MUSAYEV Vusal															1								7:18
7	SARKHANOV Emil															2								26:57
8	GULIYEV Elkin		6/10	60	5/9					1/1		1				4								46:23
11	NAZARALIYEV Sabir	S	4/5	80	2/3					2/2			1	1		3		1			1			59:45
13	EYYUBLU Emil	S	0/1	0			0/1									2								26:10
18	MEHDIYEV Amin	S	1/1	100		1/1									1	1								30:20
19	ISMAYILOV Ruslan	S	1/3	33	1/3							1			1	4								46:20
22	ISMAYILOV Javid	S	3/9	33	3/8				0/1							5								56:08
	MURADOV Raul																							
77	ALIYEV Royal	S	4/5	80			2/3	1/1	1/1			1					1							60:00
99	ARIKHOV Sadig																							0:09
	Team / bench																							
	UKUPNO		19/34	56	11/23	1/1	2/4	1/1	1/2	3/3	0/0	4	1	1	2	23	1	1	0	0	1	0	0	

	Goalkeepers	Saves / shots									
#	Surname and name	Tot.	%	9m	6m	Wing	7m	FB	Brk.	LD	
	1 MAMMADYAROV Elshad	10/39	26	6/19	1/3	3/6		0/7	0/4		
2	4 MURADOV Raul	0/1	0				0/1				
	TOTAL	10/40	25	6/19	1/3	3/6	0/1	0/7	0/4	0/0	

Coach: Nasser Salimi

Number of attacks: 54, Efficiency: 35%, Average Duration: 38.17 seconds

Attack by type of defense

	Shots	9m	6m	Wing	TF	E7	E2
On def. 6-0	17/31	11/23	1/1	2/4	23	1	2
Fastbreak	1/2				0	0	0

Attack with superiority / minority / goalkeeper out

		Atta	Reaction				
	Att.	Eff.	Shots	TF	FB	LD	Tot.
6 on 6	48	38%	18/28	20			
6 on 5	5	20%	1/3	2			
5 on 6	1	0%	0/0	1			

Player superiority / GK out counted at the end of attack (in case it changes during attack)

Defense by type

	Total	9m	6m	Wing	Stl.	C7	2m
Def. 6-0	21/35	13/22	2/3	2/5	1	1	1
Fastbreak	7/7				0	0	0

Defense with superiority / minority / goalkeeper out

		Atta	Reaction				
	Att.	Eff.	Shots	TF	FB	LD	Tot.
6 on 6	50	54%	27/39	11			
5 on 6	4	50%	2/3	1			
6 on 5	1	100%	1/1	0			

Numbers show attacking numbers of oponnent. Lower efficiency of oponnent means better defense of this team



Group D, 1. round



Match Team Statistics Match No. 4

Azerbaijan 19 - 30 Bulgaria

(9 - 14) (10 - 16)

25.4.2023. 19:00 Attendance: 488

Palace of Culture and Sports

Referees: Ante Mikelic (CRO) / Petar Paradina (CRO)

Shot distribution by player

4 V. Musayev	7 E. Sarkhanov				

8 E. Guliyev								
1/1		2/2						
	0/1							
1/1		2/2						
3 miss.								

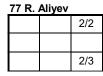
11 S. Nazaraliyev								
		1/1						
0/1								
		2/2						
1/1 lob								

13 E. Eyyublu								
0/1								

18 A. Mehdiyev								

19 R. Ismayilov									
		1/1							
	0/1								
1 mico									

22 J. Isı	mayilov	
		1/2
		2/2
1 miss. 4	block	

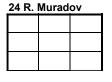


9	99 S. Arikhov									
ĺ										
L										

TOTA	L	
2/2		7/8
0/1	0/2	
1/2		8/9
5 miss. 4	block 1/	1 lob

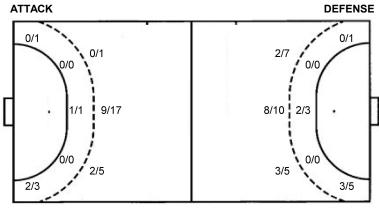
Saves distribution goalkeepers

1 E. Mamn	nadyar	ov
0/5	1/2	0/6
1/2	1/1	2/2
1/7	1/2	3/11

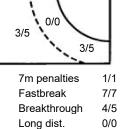


TOTAL	L	-
0/5	1/2	0/6
1/2	1/1	2/2
1/7	1/2	3/11

Shots by position



7m penalties	1/1
Fastbreak	1/2
Breakthrough	3/3
Long dist.	0/0



Shooting statistics

Position	Goals	Sav.	Miss.	Post	Blk.	Total	%
Back (9m)	11	4	4	0	4	23	48
Line (6m)	1	0	0	0	0	1	100
Wing	2	2	0	0	0	4	50
7m penalties	1	0	0	0	0	1	100
Fastbreak	1	0	1	0	0	2	50
Breakthrough	3	0	0	0	0	3	100
Total	19	6	5	0	4	34	56



Group D, 1. round



Match Team Statistics Match No. 4

Azerbaijan 19 - 30 Bulgaria

(9 - 14) (10 - 16)

25.4.2023. 19:00 Attendance: 488 Palace of Culture and Sports

Referees: Ante Mikelic (CRO) / Petar Paradina (CRO)

Bulgaria

	Players					Goa	ls / sh	ots					A	ttac	k			Def.		Pe	nal	ties	s	TP
#	Surname and name	S	Tot.	%	9m	6m	Wing	7m	FB	Brk.	LD	As.	PC	E7	E2	TF	St.	C7	Blk	YC	2m	R	В	IP
3	POPOV Yordan	S	1/1	100	1/1								1			1			1		1			47:41
4	YORGOV Vladislav		3/3	100			1/1		2/2			1												16:36
7	PETKOV Ivo		0/1	0			0/1					1					1							18:41
8	STANCHEV Preslav	S	1/2	50	0/1				1/1							2	1							32:58
10	PETKOV Petko		4/4	100	2/2				1/1	1/1		1	1		1	1	1							25:13
11	GENOV Nikolay	S	2/2	100	1/1				1/1					1		2				1				26:11
12	DIMITROV Stefan																							11:51
16	PETROV Nikolay	S										3												44:38
19	DIMITROV Svetlin	S	7/9	78	2/2		2/4	1/1	2/2							1	1				1			43:24
42	KALCHEV Todor		1/2	50	1/2								1			1	1							20:30
44	SIMEONOV Bozhidar		2/3	67		2/3										1								24:37
77	IVANOV Mihael Krasimirov		4/6	67	3/5					1/1						1			3					41:33
87	YAKUBOV Dzhoshkun	S	3/7	43	2/6					1/1		1						1						32:41
99	VASILEV Kristian	S	2/4	50	1/2					1/2		1	1			2	1							33:26
	Team / bench																							
	UKUPNO		30/44	68	13/22	2/3	3/6	1/1	7/7	4/5	0/0	8	4	1	1	12	6	1	4	1	2	0	0	

Goalkeepers				Sa	ves / s	hots			
#. Surname and name	Tot.	%	9m	6m	Wing	7m	FB	Brk.	LD
12 DIMITROV Stefan	2/5	40	1/4		1/1				
16 PETROV Nikolay	4/20	20	3/11	0/1	1/3	0/1	0/1	0/3	
TOTAL	6/25	24	4/15	0/1	2/4	0/1	0/1	0/3	0/0

Coach: Iliyan Vasilev

Number of attacks: 55, Efficiency: 55%, Average Duration: 28.50 seconds

Attack by type of defense

	Shots	9m	6m	Wing	TF	E7	E2
On def. 6-0	21/35	13/22	2/3	2/5	12	1	1
Fastbreak	7/7				0	0	0

Attack with superiority / minority / goalkeeper out

		Atta	Reaction				
	Att.	Eff.	Shots	TF	FB	LD	Tot.
6 on 6	50	54%	27/39	11			
5 on 6	4	50%	2/3	1			
6 on 5	1	100%	1/1	0			

Player superiority / GK out counted at the end of attack (in case it changes during attack)

Defense by type

	Total	9m	6m	Wing	Stl.	C7	2m
Def. 6-0	17/31	11/23	1/1	2/4	6	1	2
Fastbreak	1/2				0	0	0

Defense with superiority / minority / goalkeeper out

	Attack			Reaction			
	Att.	Eff.	Shots	TF	FB	LD	Tot.
6 on 6	48	38%	18/28	20			
6 on 5	5	20%	1/3	2			
5 on 6	1	0%	0/0	1			

Numbers show attacking numbers of oponnent. Lower efficiency of oponnent means better defense of this team



Group D, 1. round



Match Team Statistics Match No. 4

Azerbaijan 19 - 30 Bulgaria

(9 - 14) (10 - 16)

25.4.2023. 19:00 Attendance: 488

Palace of Culture and Sports

Referees: Ante Mikelic (CRO) / Petar Paradina (CRO)

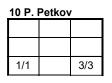
Shot distribution by player

<u>3 Y. P</u>	opov		
		1/1	

4 V. Yorgov		
1/1		
1/1	1/1	
		-

7 I. Petkov		
0/1		

8 P. Stanchev		
		1/1
		0/1



11 N. Genov			
1/1			
1/1			

19 S. Dimitrov				
1/1	1/1			
1/1		0/1		
1/1		1/2		
2/2 loh				

42 T. Kalchev			
	0/1		
		1/1	

44 B. S	44 B. Simeonov			
1/1		1/1		
0/1				

77 M. Ivanov		
1/1		1/1
	0/1	0/1
1/1		1/1

87 D. Yakubov		
		2/2
	0/1	1/2
2 post		

99 K. Vasilev		
1/1		1/1
2 miss.		-

TOTAL				
5/5	1/2 6/6			
1/2	0/1	0/2		
6/7	1/2	8/11		
2 post 2 miss. 2/2 lob				

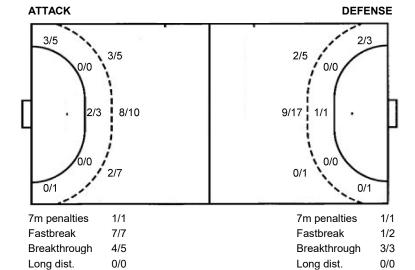
Saves distribution goalkeepers

12 S. Dimitrov			
	1/1		
		1/2	

16 N. Petrov			
0/2		1/6	
1/1	1/1		
1/2		0/7	

TOTAL				
0/2		1/8		
1/1	2/2			
1/2		1/9		

Shots by position

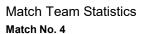


Shooting statistics

Position	Goals	Sav.	Miss.	Post	Blk.	Total	%
Back (9m)	13	6	1	2	0	22	59
Line (6m)	2	1	0	0	0	3	67
Wing	3	3	0	0	0	6	50
7m penalties	1	0	0	0	0	1	100
Fastbreak	7	0	0	0	0	7	100
Breakthrough	4	0	1	0	0	5	80
Total	30	10	2	2	0	44	68



Group D, 1. round

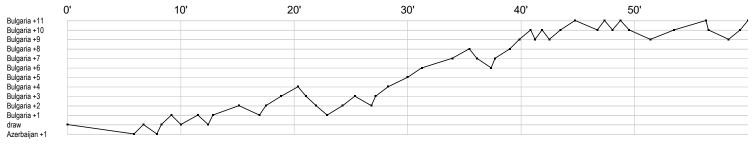


Azerbaijan 19 - 30 Bulgaria


(9 - 14)(10 - 16)

25.4.2023. 19:00 Attendance: 488 Palace of Culture and Sports

Referees: Ante Mikelic (CRO) / Petar Paradina (CRO)



Azerbaijan



Bulgaria



- f Missed shot
- a Assist
- Technical faults
- **b** Steal

- Eearned 2min. Block
- c Commited 7m

- Red Card s Saved shot
- k Blue card