

Final Round, Semifinals



Results Match No. 17

#### Argentina 2 - 0 Uruguay

(20 - 16) (22 - 14)

29.4.2023. 17:40 Attendance: 250 Central Court

Referees: Miguel Aular (VEN) / Pedro Ortega (VEN)

## Argentina

|    | Players                     |      |       |     | Sho  | ooting s | tatisti | cs  |     |      |     |     | Α  | ttac | k  |    |      | De  | fens | e   |    |       |
|----|-----------------------------|------|-------|-----|------|----------|---------|-----|-----|------|-----|-----|----|------|----|----|------|-----|------|-----|----|-------|
| #  | Surname and name            | Pts. | Tot.  | %   | Spn. | InF.     | S9m     | S6m | SDG | Pen. | 1p. | AiF | AO | TF   | E6 | ES | Stl. | BI. | C6   | Su. | RC | GV    |
| 2  | NUNEZ MULLER Francisco      |      |       |     |      |          |         |     |     |      |     |     |    |      |    |    |      |     |      |     |    | 0,00  |
| 5  | SPOSITO Santino             | 14   | 7/13  | 54  | 0/1  | 7/11     |         | 0/1 |     |      |     |     | 1  |      |    |    |      |     |      |     |    | 8,50  |
| 6  | VIDONDO Santiago            | 2    | 1/1   | 100 | 1/1  |          |         |     |     |      |     |     |    |      |    |    | 2    |     |      | 1   |    | 5,00  |
| 7  | PEREZ BAPTISTA Jorge Nahuel | 8    | 4/7   | 57  | 4/5  |          |         |     |     | 0/1  | 0/1 | 1   |    |      |    |    |      |     |      | 1   |    | 4,00  |
| 9  | MORAS Lucas Andres          | 8    | 4/4   | 100 |      | 3/3      |         |     |     | 1/1  |     |     | 2  |      |    |    |      |     |      |     |    | 9,00  |
| 10 | MILLET Nicolas Ezequiel     |      |       |     |      |          |         |     |     |      |     |     |    |      |    |    |      | 1   |      | 1   |    | 0,00  |
| 12 | VELLA Nicolas               |      |       |     |      |          |         |     |     |      |     |     |    | 1    |    |    |      |     |      |     |    | -2,00 |
| 13 | GUILLAMON Joaquin Tobias    |      |       |     |      |          |         |     |     |      |     |     |    |      |    |    |      | 1   |      |     |    | 1,00  |
| 15 | CORONEL Lucas Matias        | 6    | 3/5   | 60  |      |          |         | 3/5 |     |      |     | 5   | 1  | 1    |    |    |      |     |      |     |    | 11,75 |
| 17 | GUTIERREZ Matias Nicolas    | 4    | 2/3   | 67  | 1/1  |          |         | 1/2 |     |      |     | 4   | 1  |      | 2  |    |      |     |      |     |    | 15,25 |
|    | Team / officials            |      |       |     |      |          |         |     |     |      |     |     |    |      |    |    |      |     |      |     |    |       |
|    | TOTAL                       | 42   | 21/33 | 64  | 6/8  | 10/14    | 0/0     | 4/8 | 0/0 | 1/2  | 0/1 | 10  | 5  | 2    | 2  | 0  | 2    | 2   | 0    | 3   | 0  |       |

|    | Goalkeepers      |      | Saves Statistics |      |      |     |     |     |      |     |       |
|----|------------------|------|------------------|------|------|-----|-----|-----|------|-----|-------|
| #  | Surname and name | Tot. | %                | Spn. | InF. | S9m | S6m | SDG | Pen. | 1p. | GKV   |
| 12 | VELLA Nicolas    | 7/22 | 32               | 5/15 | 2/5  |     | 0/2 |     |      |     | 16,50 |
|    | UKUPNO           | 7/22 | 32               | 5/15 | 2/5  | 0/0 | 0/2 | 0/0 | 0/0  | 0/0 |       |

Coach: Sebastian Ferraro

## Attack (Only regular time)

|                | Total sh. | Spinshots | In-flight | Spec. 9m | Spec. 6m | TF | Ern.7m | Ern. Su. |
|----------------|-----------|-----------|-----------|----------|----------|----|--------|----------|
| On defence 3-0 | 20/30     | 6/8       | 10/14     | 0/0      | 4/8      | 2  | 2      | 0        |

## Saves (Only regular time)

|             | Total | Spinshots | In-flight | Spec. 9m | Spec. 6m | Stl. | Cmt.6m | Su. |
|-------------|-------|-----------|-----------|----------|----------|------|--------|-----|
| Defense 3-0 | 15/30 | 10/21     | 3/6       | 0/0      | 2/3      | 2    | 0      | 3   |

### **Shooting statistics**

| Position     | Goals | Saves | Missed | Post | Blocked | Total | %  |
|--------------|-------|-------|--------|------|---------|-------|----|
| Spec. 9m     | 0     | 0     | 0      | 0    | 0       | 0     | 0  |
| · •          | U     |       | U      | U    | U       | U     |    |
| Spec. 6m     | 4     | 2     | 1      | 1    | 0       | 8     | 50 |
| In-Flight    | 10    | 2     | 0      | 2    | 0       | 14    | 71 |
| 6m penalties | 1     | 1     | 0      | 0    | 0       | 2     | 50 |
| Spec. DG     | 0     | 0     | 0      | 0    | 0       | 0     | 0  |
| One-pointers | 0     | 1     | 0      | 0    | 0       | 1     | 0  |
| Spinshot     | 6     | 0     | 2      | 0    | 0       | 8     | 75 |
| Total        | 21    | 6     | 3      | 3    | 0       | 33    | 64 |

Spn. Spinshot In-flight S6m Specialist 6m Shirt number InF. S9m Specialist 9m SDG Spec. Direct Goal Pen Penalty (6m) AiF Assists for in-flight AO E6 Earned 6m ES Other assists TF Technical Faults Stl. Steals Blocked shots Suspensions 1p. One-pointer BI. Su. RC Commited 6m Earned Susp. Direct Red Card

Points - (Spinshot L/R/LD Misses) - (Spinshot C Misses) \* 1.25 - (InFlight L/R/LD Misses) - (InFlight C Misses) \* 1.25 - (Spec 6m C Misses) \* 1.75 - (Spec 6m L/R Misses) \* 1.5 - (Spec 9m Misses) \* 1.75 - (Spec 9m Misses) \* 1.75 - (One Pointer L/R/LD Misses) \* 1.75 - (One Pointer C Misses) \* 2 + (Assists InFlight) \* 2 + (Other Assists) - (Techincal F.) \* 2 + Steals \* 2 + (Blocked Shots) + (Earned Susp.) + (Earned 6m) \* 2 - (Suspensions) - (Committed 6m) \* 2 (SpinShot L/R/LD Saves) \* 3.5 + (SpinShot Saves C) \* 4 + (InFlight L/R/LD Saves) \* 3.5 + (SpinShot Saves C) \* 4 + (InFlight L/R/LD Saves) \* 3.5 + (SpinShot Saves C) \* 4 + (InFlight L/R/LD Saves) \* 3.5 + (SpinShot Saves C) \* 4 + (Spec 6m L/R Saves) \* 4.5 + (Spec 6m C Saves) \* 5 + (SpinShot Saves) \* 5 - (Receieved Goals) \* 0.5 + Player GV



Final Round, Semifinals

Results Match No. 17

#### **Argentina** 2 - 0 **Uruguay**

(20 - 16) (22 - 14)

29.4.2023. 17:40 Attendance: 250 Central Court

Referees: Miguel Aular (VEN) / Pedro Ortega (VEN)

## Shot distribution by player

| 2 F. Nu | Nunez Muller 5 S. Sposito |  |  |     |     | )   |
|---------|---------------------------|--|--|-----|-----|-----|
|         |                           |  |  | 4/4 |     |     |
|         |                           |  |  |     | 0/2 | 1/2 |
|         |                           |  |  | 1/1 | 1/1 |     |
|         |                           |  |  | 2   |     |     |

| 6 S. Vidondo |     |  |  |  |  |  |
|--------------|-----|--|--|--|--|--|
|              |     |  |  |  |  |  |
|              | 1/1 |  |  |  |  |  |
|              |     |  |  |  |  |  |

| 7 J. Perez Baptista |     |     |  |  |  |  |  |
|---------------------|-----|-----|--|--|--|--|--|
|                     |     | 1/2 |  |  |  |  |  |
|                     |     |     |  |  |  |  |  |
|                     | 0/1 | 3/3 |  |  |  |  |  |
| 1 miss.             |     |     |  |  |  |  |  |

| 9 L. Moras |     |  |     |   |  |  |  |  |
|------------|-----|--|-----|---|--|--|--|--|
|            |     |  |     |   |  |  |  |  |
|            | 1/1 |  |     |   |  |  |  |  |
|            | 1/1 |  | 2/2 |   |  |  |  |  |
|            |     |  |     | • |  |  |  |  |

| 10 N. | Millet | 13 J. ( |
|-------|--------|---------|
|       |        |         |
|       |        |         |
|       |        |         |
|       |        |         |

|   | 13 J. G | ulliamoi |  |
|---|---------|----------|--|
|   |         |          |  |
| l |         |          |  |
|   |         |          |  |
|   |         |          |  |
|   |         |          |  |

| 15 L. Coronel   |     |  |  |  |  |  |  |  |
|-----------------|-----|--|--|--|--|--|--|--|
| 1/2             | 1/1 |  |  |  |  |  |  |  |
|                 |     |  |  |  |  |  |  |  |
|                 |     |  |  |  |  |  |  |  |
| 1 miss. 1/1 lob |     |  |  |  |  |  |  |  |



| TOTA | L  |
|------|----|
| 5/6  | 1/ |

| 5/6 | 1/1 | 2/3 |
|-----|-----|-----|
| 1/1 | 1/3 | 1/2 |
| 2/2 | 1/2 | 6/6 |

3 post 3 miss. 1/1 lob

### Saves distribution goalkeepers

| 12 N. | 12 N. Vella |     |  |  |  |  |  |  |  |  |
|-------|-------------|-----|--|--|--|--|--|--|--|--|
| 0/1   |             | 0/3 |  |  |  |  |  |  |  |  |
| 3/3   | 1/2         | 1/1 |  |  |  |  |  |  |  |  |
| 1/5   | 1/1         | 0/4 |  |  |  |  |  |  |  |  |

| TOTA | TOTAL |     |  |  |  |  |  |  |  |  |
|------|-------|-----|--|--|--|--|--|--|--|--|
| 0/1  |       | 0/3 |  |  |  |  |  |  |  |  |
| 3/3  | 1/2   | 1/1 |  |  |  |  |  |  |  |  |
| 1/5  | 1/1   | 0/4 |  |  |  |  |  |  |  |  |

## Shots by position

| ATT | TACK                                |                    | DEFEN               | NSE |  |
|-----|-------------------------------------|--------------------|---------------------|-----|--|
|     | Spn 1/2<br>InF: 7/11                |                    | Spn 4/8<br>InF: 1/2 | 8   |  |
|     | Spn 2/3 S9: 0/0<br>InF: 3/3 S6: 4/8 | S9: 0/0<br>S6: 2/3 | Spn 4/8<br>InF: 2/3 |     |  |
|     | Spn 2/2<br>InF: 0/0                 |                    | Spn 2/5<br>InF: 0/1 |     |  |

6m penalties: 1/2 0/0 6m penalties: Long distance: 1/1 Long distance: 0/0 1/2 **Direct Goals:** 0/0 Direct Goals: 0/0 One pointers: 0/0 One pointers:

In-flight Shirt number Spn. Spinshot InF. S9m Specialist 9m S6m Specialist 6m SDG Spec. Direct Goal Pen Penalty (6m) AiF Assists for in-flight AO Other assists TF Technical Faults Steals Blocked shots 1p. One-pointer Stl. BI. Su. Suspensions C6 E6 Earned 6m ES RC Commited 6m Earned Susp. Direct Red Card

Points - (Spinshot L/R/LD Misses) - (Spinshot C Misses) \* 1.25 - (InFlight L/R/LD Misses) - (InFlight C Misses) \* 1.25 - (Spec 6m C Misses) \* 1.75 - (Spec 6m L/R Misses) \* 1.5 - (Spec 9m Misses) \* 1.75 - (One Pointer L/R/LD Misses) \* 1.75 - (One Pointer C Misses) \* 2 + (Assists InFlight) \* 2 + (Other Assists) - (Techincal F.) \* 2 + Steals \* 2 + (Blocked Shots) + (Earned Susp.) + (Earned 6m) \* 2 - (Suspensions) - (Committed 6m) \* 2 - (Spinshot L/R/LD Saves) \* 3.5 + (Spinshot Saves C) \* 4 + (InFlight L/R/LD Saves) \* 3.5 + (Spinshot Saves C) \* 4 + (InFlight L/R/LD Saves) \* 3.5 + (Spinshot Saves C) \* 4 + (Spec 6m L/R Saves) \* 4.5 + (Spec 6m C Saves) \* 5 + (Spec 9m Saves) \* 2 + (Spec 9m Saves) \* 3 +



Final Round, Semifinals



Results Match No. 17 Argentina 2 - 0 **Uruguay** 

(20 - 16) (22 - 14)

29.4.2023. 17:40 Attendance: 250 Central Court

Referees: Miguel Aular (VEN) / Pedro Ortega (VEN)

## Uruguay

|    | Players                         |      | Shooting statistics |     |       |      | Attack |     |     |      | Defense |     |    |    |    |    |      |     |    |     |    |       |
|----|---------------------------------|------|---------------------|-----|-------|------|--------|-----|-----|------|---------|-----|----|----|----|----|------|-----|----|-----|----|-------|
| #  | Surname and name                | Pts. | Tot.                | %   | Spn.  | InF. | S9m    | S6m | SDG | Pen. | 1p.     | AiF | AO | TF | E6 | ES | Stl. | BI. | C6 | Su. | RC | GV    |
| 1  | COSTA CRISTOFORO Luciano        |      |                     |     |       |      |        |     |     |      |         |     | 1  |    |    |    |      |     |    |     |    | 1,00  |
| 4  | PEREZ VALDEZ Rodrigo Damian     | 6    | 3/8                 | 38  | 2/5   | 1/3  |        |     |     |      |         |     | 2  |    |    |    | 2    |     | 1  |     |    | 4,75  |
| 6  | URBINA FALERO Joaquin           | 6    | 3/7                 | 43  | 2/5   | 1/2  |        |     |     |      |         | 1   | 2  |    |    |    |      | 1   |    |     |    | 7,00  |
| 7  | RODRIGUEZ MAYADO Santiago       | 12   | 6/11                | 55  | 5/9   |      |        | 1/2 |     |      |         | 2   | 2  | 2  |    | 2  |      |     |    |     |    | 9,50  |
| 9  | SANTIAGO GARATEGUY Mauricio     |      |                     |     |       |      |        |     |     |      |         |     |    |    |    |    |      |     |    |     |    | 0,00  |
| 13 | BARRETO RODRIGUEZ Nahuel        |      |                     |     |       |      |        |     |     |      |         |     |    |    |    |    |      |     |    |     |    | 0,00  |
| 15 | CEDRES COSTAS Tiago Hernan      |      |                     |     |       |      |        |     |     |      |         |     |    | 1  |    |    |      |     | 1  |     |    | -4,00 |
| 19 | GALLO Mauricio                  | 4    | 2/3                 | 67  | 1/2   | 1/1  |        |     |     |      |         |     | 1  |    |    |    |      |     |    |     |    | 3,75  |
| 36 | SEQUEIRA SARAVIA Fernando Ariel |      |                     |     |       |      |        |     |     |      |         |     | 1  |    |    |    |      |     |    | 1   |    | 0,00  |
| 44 | SAGASTI TRIAS Sebastian         | 2    | 1/1                 | 100 |       |      |        | 1/1 |     |      |         |     |    | 1  |    |    |      |     |    |     |    | 0,00  |
|    | Team / officials                |      |                     |     |       |      |        |     |     |      |         |     |    |    |    |    | ,    |     |    |     |    |       |
|    | TOTAL                           | 30   | 15/30               | 50  | 10/21 | 3/6  | 0/0    | 2/3 | 0/0 | 0/0  | 0/0     | 3   | 9  | 4  | 0  | 2  | 2    | 1   | 2  | 1   | 0  |       |

|    | Goalkeepers                     |      |    |      | Sav  | ves Stat | istics |     |      |     |      |
|----|---------------------------------|------|----|------|------|----------|--------|-----|------|-----|------|
| #  | Surname and name                | Tot. | %  | Spn. | InF. | S9m      | S6m    | SDG | Pen. | 1p. | GKV  |
| 1  | COSTA CRISTOFORO Luciano        | 2/5  | 40 | 0/1  | 1/2  |          | 1/2    |     |      |     | 7,50 |
| 36 | SEQUEIRA SARAVIA Fernando Ariel | 4/21 | 19 | 0/4  | 1/10 |          | 1/4    |     | 1/2  | 1/1 | 7,00 |
|    | UKUPNO                          | 6/26 | 23 | 0/5  | 2/12 | 0/0      | 2/6    | 0/0 | 1/2  | 1/1 |      |

Coach: Gaston Pedro Balletto Martinez

## Attack (Only regular time)

|                | Total sh. | Spinshots | In-flight | Spec. 9m | Spec. 6m | TF | Ern.7m | Ern. Su. |
|----------------|-----------|-----------|-----------|----------|----------|----|--------|----------|
| On defence 3-0 | 15/30     | 10/21     | 3/6       | 0/0      | 2/3      | 4  | 0      | 2        |

## Saves (Only regular time)

|             | Total | Spinshots | In-flight | Spec. 9m | Spec. 6m | Stl. | Cmt.6m | Su. |
|-------------|-------|-----------|-----------|----------|----------|------|--------|-----|
| Defense 3-0 | 20/30 | 6/8       | 10/14     | 0/0      | 4/8      | 2    | 2      | 1   |

### **Shooting statistics**

| Position     | Goals | Saves | Missed | Post | Blocked | Total | %  |
|--------------|-------|-------|--------|------|---------|-------|----|
| Spec. 9m     | 0     | 0     | 0      | 0    | 0       | 0     | 0  |
| Spec. 6m     | 2     | 0     | 0      | 0    | 1       | 3     | 67 |
| In-Flight    | 3     | 2     | 1      | 0    | 0       | 6     | 50 |
| 6m penalties | 0     | 0     | 0      | 0    | 0       | 0     | 0  |
| Spec. DG     | 0     | 0     | 0      | 0    | 0       | 0     | 0  |
| One-pointers | 0     | 0     | 0      | 0    | 0       | 0     | 0  |
| Spinshot     | 10    | 5     | 3      | 1    | 2       | 21    | 48 |
| Total        | 15    | 7     | 4      | 1    | 3       | 30    | 50 |

Spn. Spinshot In-flight Shirt number InF. S9m Specialist 9m S6m Specialist 6m SDG Spec. Direct Goal Pen Penalty (6m) AiF Assists for in-flight AO E6 Earned 6m ES Other assists TF Technical Faults Stl. Steals Blocked shots Suspensions 1p. One-pointer BI. Su. RC Commited 6m Earned Susp. Direct Red Card

Points - (Spinshot L/R/LD Misses) - (Spinshot C Misses) \* 1.25 - (InFlight L/R/LD Misses) - (InFlight C Misses) \* 1.25 - (Spec 6m C Misses) \* 1.75 - (Spec 6m L/R Misses) \* 1.5 - (Spec 9m Misses) \* 1.75 - (Spec 9m Misses) \* 1.75 - (One Pointer L/R/LD Misses) \* 1.75 - (One Pointer C Misses) \* 2 + (Assists InFlight) \* 2 + (Other Assists) - (Techincal F.) \* 2 + Steals \* 2 + (Blocked Shots) + (Earned Susp.) + (Earned 6m) \* 2 - (Suspensions) - (Committed 6m) \* 2 (SpinShot L/R/LD Saves) \* 3.5 + (SpinShot Saves C) \* 4 + (InFlight L/R/LD Saves) \* 3.5 + (SpinShot Saves C) \* 4 + (InFlight L/R/LD Saves) \* 3.5 + (SpinShot Saves C) \* 4 + (InFlight L/R/LD Saves) \* 3.5 + (SpinShot Saves C) \* 4 + (Spec 6m L/R Saves) \* 4.5 + (Spec 6m C Saves) \* 5 + (SpinShot Saves) \* 5 - (Receieved Goals) \* 0.5 + Player GV

GKV=



Final Round, Semifinals



Results Match No. 17

#### **Argentina** 2 - 0 Uruguay

(20 - 16)(22 - 14)

29.4.2023. 17:40 Attendance: 250 Central Court

Referees: Miguel Aular (VEN) / Pedro Ortega (VEN)

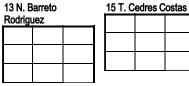
### Shot distribution by player

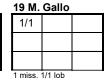
| 4 R. | 4 R. Perez Valdez |     |     |  |  |  |  |  |  |
|------|-------------------|-----|-----|--|--|--|--|--|--|
|      |                   |     | 1/1 |  |  |  |  |  |  |
|      |                   | 1/2 |     |  |  |  |  |  |  |
| 0/   | 1                 |     | 1/1 |  |  |  |  |  |  |
| 2 mi | 2 miss. 1 block 1 |     |     |  |  |  |  |  |  |

| 6 J. Urbina Falero |                 |     |  |  |  |  |  |  |
|--------------------|-----------------|-----|--|--|--|--|--|--|
|                    |                 |     |  |  |  |  |  |  |
| 0/2                |                 | 0/1 |  |  |  |  |  |  |
|                    |                 | 2/2 |  |  |  |  |  |  |
| 1 miss.            | 1 miss. 1/1 lob |     |  |  |  |  |  |  |

| 7 S. Rodriguez<br>Mayado |     |     |
|--------------------------|-----|-----|
|                          |     | 2/2 |
| 0/1                      |     |     |
| 3/3                      | 0/1 | 1/1 |
| 1 post 2 block           |     |     |

| Garateguy |  |  |  |
|-----------|--|--|--|
|           |  |  |  |
|           |  |  |  |
|           |  |  |  |





| 36 F. Sequeira Saravia |  |  |  |
|------------------------|--|--|--|
|                        |  |  |  |
|                        |  |  |  |
|                        |  |  |  |



| TOTAL |     |     |
|-------|-----|-----|
| 1/1   |     | 3/3 |
| 0/3   | 1/2 | 0/1 |
| 4/5   | 0/1 | 4/4 |

1 post 4 miss. 3 block2/2 lob

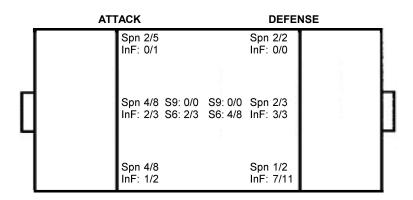
## Saves distribution goalkeepers

| 1 L. Costa Cristoforo |  |     |
|-----------------------|--|-----|
| 1/2                   |  | 0/1 |
|                       |  | 1/1 |
|                       |  |     |

| 36 F. Sequeira Saravia |     |     |
|------------------------|-----|-----|
| 0/4                    | 0/1 | 1/2 |
| 0/1                    | 2/2 | 0/1 |
| 0/2                    | 1/2 | 0/6 |

| TOTAL |     |     |
|-------|-----|-----|
| 1/6   | 0/1 | 1/3 |
| 0/1   | 2/2 | 1/2 |
| 0/2   | 1/2 | 0/6 |

## Shots by position



0/0 6m penalties: 6m penalties: 1/2 Long distance: 0/0 Long distance: 1/1 Direct Goals: 0/0 Direct Goals: 1/2 One pointers: 0/0 One pointers: 0/0

Shirt number Spn. Spinshot InF. In-fliaht S9m Specialist 9m S6m Specialist 6m SDG Spec. Direct Goal Pen Penalty (6m) AiF Assists for in-flight AO TF Technical Faults Steals Blocked shots 1p. One-pointer Other assists Stl. BI. Su. Suspensions C6 E6 ES RC Commited 6m Earned 6m Earned Susp. Direct Red Card

Points - (Spinshot L/R/LD Misses) - (Spinshot C Misses) \* 1.25 - (InFlight L/R/LD Misses) - (InFlight C Misses) \* 1.25 - (Spec 6m C Misses) \* 1.75 - (Spec 6m L/R Misses) \* 1.5 - (Spec 9m Misses) \* 1.75 - (One Pointer L/R/LD Misses) \* 1.75 - (One Pointer C Misses) \* 2 + (Assists InFlight) \* 2 + (Other Assists) - (Techincal F.) \* 2 + Steals \* 2 + (Blocked Shots) + (Earned Susp.) + (Earned 6m) \* 2 - (Suspensions) - (Committed 6m) \* 2 - (Spinshot L/R/LD Saves) \* 3.5 + (Spinshot Saves C) \* 4 + (InFlight L/R/LD Saves) \* 3.5 + (Spinshot Saves C) \* 4 + (InFlight L/R/LD Saves) \* 3.5 + (Spinshot Saves C) \* 4 + (Spec 6m L/R Saves) \* 4.5 + (Spec 6m C Saves) \* 5 + (Spec 9m Saves) \* 2 + (Spec 9m Saves) \* 3 +