

Placement Match 3-4



Match Team Statistics Match No. 41

Bulgaria 47 - 31 Great Britain

(26 - 17) (21 - 14)

16.6.2019. 18:00 Attendance: 100 Tbilisi Sport Palace

Referees: Christian Hannes (GER) / David Hannes (GER)

Bulgaria

Players					Goa	als / sh	ots					Atta	ıck			Def.		F	ena	alties		TP
# Surname and name	S	Tot.	%	9m	6m	Wing	7m	FB	Brk.	LD	As.	E7	E2	TF	St.	C7	Blk	YC	2m	RC E	С	IP
1 KOSTOV Ivaylo	S																					41:53
3 DASKALOV Velimir																						5:06
4 YORGOV Vladislav		0/3	0			0/3					2				1							7:22
6 ATANASOV Georgi	S	12/14	86	7/9					5/5		4	2		3		1						46:37
7 GROZEV Dimitar		3/4	75			1/2		2/2														13:34
8 VASILEV Kristian	S	9/11	82	5/7				2/2	2/2		6				2				1			54:34
9 PETKOV Petko		1/2	50	1/1	0/1																	5:26
10 NAYDENOV Galin	S	5/7	71		4/6			1/1				1	1	1	1	1						52:00
11 SAVOV Kiril		1/1	100		1/1									1								8:00
16 DIMITROV Stefan																						18:07
18 DIMITROV Svetlin	S	8/11	73	1/1		5/7	1/2	1/1			1			1		3			2			52:38
24 YUSNYU Tanser	S	1/1	100	1/1							1			1	1		2					46:26
42 KALCHEV Todor		1/2	50	1/2							1			1								13:23
55 BALCHEV Branimir	S	6/9	67	3/6			2/2	1/1			2	1		2	2	2		1	1			54:54
Team / bench																						
UKUPNO		47/65	72	19/27	5/8	6/12	3/4	7/7	7/7	0/0	17	4	1	10	7	7	2	1	4	0	0	

	Goalkeepers		Saves / shots									
#. Surna	me and name	Tot.	%	9m	6m	Wing	7m	FB	Brk.	LD		
1 KOST	OV Ivaylo	10/32	31	5/13	0/3	2/5	1/4	0/1	2/6			
16 DIMIT	ROV Stefan	6/15	40	4/5	2/3	0/4	0/2		0/1			
TOTA	L	16/47	34	9/18	2/6	2/9	1/6	0/1	2/7	0/0		

Coach: Nikola Karastoyanov

Number of attacks: 70, Efficiency: 67%, Average Duration: 22,7 seconds

Attack by type of defense

	Shots	9m	6m	Wing	TF	E7	E2
On def. 6-0	24/35	8/12	5/7	5/10	8	4	1
On def. 5-1	6/11	5/8	0/1	0/1	1	0	0
On def. 4-2	7/8	6/7	0/0	1/1	1	0	0
Fastbreak	7/7				0	0	0

Attack with goalkeeper out

		Atta	ıck	Reaction			
	Att.	Eff.	Shots	TF	FB	LD	Tot.
GK in	70	67%	47/65	10	1/2	0/0	1/2

GK out attack is counted if one part or whole attack was GK out

Attack with player superiority/minority

			- ,		- ,			
		Atta	ick	•	Reaction FB LD 0/0 0/0 0/0 0/0 0/0 1/2 0/0 0/0 0/0 0/0 0/0 0/0 0/0 0/0 0/0 0		on	
	Att.	Eff.	Shots	TF	FB	LD	Tot.	
Superiority +2	2	100%	2/2	0	0/0	0/0	0/0	
Superiority +1	3	67%	2/2	1	0/0	0/0	0/0	
Normal	41	68%	28/42	5	1/2	0/0	1/2	
Minority -1	7	43%	3/4	1	0/0	0/0	0/0	

Player superiority counted at the end of attack (in case it changes during attack)

Defense by type

•	<i>-</i> .						
	Total	9m	6m	Wing	Stl.	C7	2m
Def. 6-0	23/44	9/23	3/6	6/9	5	7	3
Def. 5-1	2/2	0/0	1/1	1/1	2	0	1
Def. 4-2	0/1	0/0	0/0	0/0	0	0	0
Fastbreak	1/2				0	0	0

Defense with opponent goalkeeper out

		Atta	ick	Reaction			
	Att.	Eff.	Shots	TF	FB	LD	Tot.
GK in	69	45%	31/55	20	7/7	0/0	7/7

Defense with player superiority/minority

		Atta	ack		R	Reaction FB LD 0/0 0/0 4/4 0/0 0/0 0/0 0/0 0/0 0/0 0/0	
	Att.	Eff.	Shots	TF	FB	LD	Tot.
Minority -1	7	86%	6/7	2	0/0	0/0	0/0
Normal	42	36%	15/33	11	4/4	0/0	4/4
Superiority +1	2	100%	2/2	0	0/0	0/0	0/0
Superiority +2	2	100%	2/2	0	0/0	0/0	0/0



Placement Match 3-4



Match Team Statistics Match No. 41

Bulgaria 47 - 31 Great Britain

(26 - 17) (21 - 14)

16.6.2019. 18:00 Attendance: 100 Tbilisi Sport Palace

Referees: Christian Hannes (GER) / David Hannes (GER)

Shot distribution by player

3 V. Daska	alov		4 V. Y	orgov	
			4 + 0		

rgov	
	1

G. Atanasov				7 D. G	roz
2/2	2/2	1/1			
3/4		1/2			
l/1		2/2		1/1	

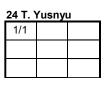
D. G	rozev			8 K. V	asilev		
		1/1		1/1			
		0/1				•	
l/1		1/1		6/6			
1 block 1/1 lob							

<u> 9 P. P</u>	9 P. Petkov										
		1/1									
1 post	•										

<u>10 G. N</u>	aydenov	<u> </u>
0/1		0/1
3/3	1/1	1/1
-		

11 K. Savov									
1/1									





42 T. K	42 T. Kalchev									
	0/1									
1/1										

55 B. B	alchev	
		0/1
5/5		1/1
1 post 1	block	

TOTA	L	
4/4	3/3	3/3
3/6	0/2	3/8
19/19	1/1	5/5
3 post 3	miss. 2 b	lock 6/6

Saves distribution goalkeepers

1 I. Kostov 0/4 1/6 3/4 1/1 2/3 1/1 1/10 1/2

16 S. I	Dimitro	οv
0/4		
2/3		2/2
1/3	1/1	0/1

TOTA	L	
1/10		0/4
5/7	1/1	4/5
2/13	2/2	1/3

Shots by position

ATTACK DEFENSE 5/10 5/8 6/8 1/4 11/15 5/14 3/4 2/5 3/5 5/6

7m penalties	3/4	7m penalties
Fastbreak	7/7	Fastbreak
Breakthrough	7/7	Breakthrough
Long dist.	0/0	Long dist.

Shooting statistics

Position	Goals	Sav.	Miss.	Post	Blk.	Total	%
Back (9m)	19	5	0	1	2	27	70
Line (6m)	5	2	0	1	0	8	63
Wing	6	2	3	1	0	12	50
7m penalties	3	1	0	0	0	4	75
Fastbreak	7	0	0	0	0	7	100
Breakthrough	7	0	0	0	0	7	100
Total	47	10	3	3	2	65	72

1/2 5/7 0/0



Placement Match 3-4



Match Team Statistics Match No. 41

Bulgaria 47 - 31 Great Britain

(26 - 17) (21 - 14)

16.6.2019. 18:00 Attendance: 100 Tbilisi Sport Palace

Referees: Christian Hannes (GER) / David Hannes (GER)

Great Britain

Players					Goa	ıls / sh	ots					Atta	ck			Def.		F	ena	Ities	ТР
# Surname and name	S	Tot.	%	9m	6m	Wing	7m	FB	Brk.	LD	As.	E7	E2	TF	St.	C7	Blk	YC	2m	RC B	ਤੋਂ 'P
1 INSOU Owen	S																				25:13
2 MORLEY Harry		2/3	67			2/3															9:53
3 HOWARD Benjamin																					9:40
4 THOMAS Ryan																					4:34
5 PRICE Jordan William														1		1					18:28
6 WHITE Christopher	S	3/12	25	2/11					1/1		4	4	1	4							60:00
8 VENABLES Tobias		0/1	0	0/1										1							11:15
12 MCCLELLAND Craig																					33:16
13 EDGAR Sebastian	S	8/10	80			2/2	5/6		1/2		1			1							47:44
14 GREEN Nathanael		2/3	67	0/1					2/2		1			2							24:38
15 TYLER Ollie	S	3/3	100		2/2			1/1						3	1	1			1		34:18
18 PAULIN Samuel	S	2/4	50		2/3				0/1		1			1			1				35:28
19 DA SILVA Joshua	S	8/11	73	7/10					1/1		4	1		5			1				55:26
20 NEGRETE LINDSAY Brian	S	3/8	38		0/2	3/5		0/1			1	2	2	2		2					50:07
Team / bench				•	•	•			•												
UKUPNO		31/55	56	9/23	4/7	7/10	5/6	1/2	5/7	0/0	12	7	3	20	1	4	2	0	1	0	0

Goalkeepers		Saves / shots									
#. Surname and name	Tot.	%	9m	6m	Wing	7m	FB	Brk.	LD		
1 INSOU Owen	4/28	14	2/11	2/4	0/2	0/2	0/3	0/6			
12 MCCLELLAND Craig	6/29	21	3/13	0/3	2/6	1/2	0/4	0/1			
TOTAL	10/57	18	5/24	2/7	2/8	1/4	0/7	0/7	0/0		

Coach: Ricardo Vasconcelos

Number of attacks: 69, Efficiency: 45%, Average Duration: 29,0 seconds

Attack by type of defense

	Shots	9m	6m	Wing	TF	E7	E2
On def. 6-0	23/44	9/23	3/6	6/9	19	7	3
On def. 5-1	2/2	0/0	1/1	1/1	1	0	0
On def. 4-2	0/1	0/0	0/0	0/0	0	0	0
Fastbreak	1/2				0	0	0

Attack with goalkeeper out

	Attack				Reaction		
	Att.	Eff.	Shots	TF	FB	LD	Tot.
GK in	69	45%	31/55	20	7/7	0/0	7/7

GK out attack is counted if one part or whole attack was GK out

Attack with player superiority/minority

		Attack				Reaction		
	Att.	Eff.	Shots	TF	FB	LD	Tot.	
Superiority +1	7	86%	6/7	2	0/0	0/0	0/0	
Normal	42	36%	15/33	11	4/4	0/0	4/4	
Minority -1	2	100%	2/2	0	0/0	0/0	0/0	
Minority -2	2	100%	2/2	0	0/0	0/0	0/0	

Player superiority counted at the end of attack (in case it changes during attack)

Defense by type

•	• •						
	Total	9m	6m	Wing	Stl.	C7	2m
Def. 6-0	24/35	8/12	5/7	5/10	1	4	1
Def. 5-1	6/11	5/8	0/1	0/1	0	0	0
Def. 4-2	7/8	6/7	0/0	1/1	0	0	0
Fastbreak	7/7				0	0	0

Defense with opponent goalkeeper out

	Attack				Reaction		
	Att.	Eff.	Shots	TF	FB	LD	Tot.
GK in	70	67%	47/65	10	1/2	0/0	1/2

Defense with player superiority/minority

	Attack				Reaction		
	Att.	Eff.	Shots	TF	FB	LD	Tot.
Minority -2	2	100%	2/2	0	0/0	0/0	0/0
Minority -1	3	67%	2/2	1	0/0	0/0	0/0
Normal	41	68%	28/42	5	1/2	0/0	1/2
Superiority +1	7	43%	3/4	1	0/0	0/0	0/0



Placement Match 3-4



Match Team Statistics Match No. 41

Bulgaria 47 - 31 Great Britain

(26 - 17) (21 - 14)

16.6.2019. 18:00 Attendance: 100 Tbilisi Sport Palace

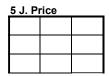
Referees: Christian Hannes (GER) / David Hannes (GER)

Shot distribution by player

lorley	
	1/1
	1/1
	lorley

3 B. Howard						

4 R. Thomas					

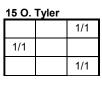


6 C. W	/hite	
1/2		1/1
0/2		0/3
1/2		
1 nost 1	mice	

8 T. Venables					
0/1					

13 S. Edgar						
3/3						
1/1						
4/4	0/1	0/1				

14 N. Green				
2/2				
1 block				



18 S. Paulin			
	0/1		
2/2	0/1		

19 J. Da	a Silva	
3/3		1/1
		1/2
3/3		
1 nost 1	hlock	

	<u> 20 B. N</u>	egrete L	indsay	
	0/2			
	1/1			
1 post 2 miss. 2/2 lob				

le L	inusay	 IUIA	<u> </u>	
		9/10		4/4
		2/7	0/1	1/5
		11/13	0/2	2/3
. 2/2	lob	3 post 3	miss. 2 b	lock 2/2

Saves distribution goalkeepers

1 O. Insou

1	0/3	0/3	0/2
	2/3		2/4
	0/7		0/3

12 C. McClelland					
	0/1		0/1		
	1/3	2/2	3/4		
	0/12	0/1	0/2		

TOTAL				
0/4	0/3	0/3		
3/6	2/2	5/8		
0/19	0/1	0/5		

Shots by position

ATTACK

Fastbreak

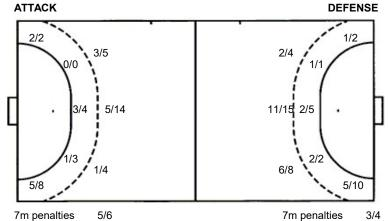
Long dist.

Breakthrough

1/2

5/7

0/0



Shooting statistics

Position	Goals	Sav.	Miss.	Post	Blk.	Total	%
Back (9m)	9	9	1	2	2	23	39
Line (6m)	4	2	0	1	0	7	57
Wing	7	2	1	0	0	10	70
7m penalties	5	1	0	0	0	6	83
Fastbreak	1	0	1	0	0	2	50
Breakthrough	5	2	0	0	0	7	71
Total	31	16	3	3	2	55	56

6m (line) shooting 9m **E7**

Fastbreak

Long dist.

Breakthrough

9m shooting Eearned 7m pen. Red cards

7/7 7/7

0/0

Wng. Wing shooting TF Technical Faults Blue cards

St.

7m penalty sh. Fastbreak sh. Steals Blocks