

Placement Match 9-12



Match Team Statistics Match No. 32

Ireland 38 - 39 India

(14 - 19) (18 - 13) (SO: 6 - 7)

15.6.2019. 12:00 Attendance: 64 Tbilisi Sport Palace

Referees: Thiago Da Silva (BRA) / Daniel Magalhaes (BRA)

Ireland

Players						ls / sh						Atta	ck			Def.		F	ena	Ities	ТР
# Surname and name	S	Tot.	%	9m	6m	Wing	7m	FB	Brk.	LD	As.	E7	E2	TF	St.	C7	Blk	YC	2m	RC BC	; 'r
6 VANDUYVENOORDE Blake	S	2/6	33			0/2	0/1	2/3													55:53
8 THIEL Colm		7/8	88	4/4					3/4		4			1		2			2		31:46
10 KULESH Alex	S	2/4	50		1/2		0/1		1/1			1	1	1	1	1					60:00
11 O'REILLY Christopher	S	2/4	50	1/1			1/2	0/1			1			5		3		1			33:52
19 KROHN GRACE Joshua	S	13/21	62	6/13			2/2	1/1	4/5		4			3		2					45:45
20 BAUER Tobias													1			1					0:55
22 D´ARCY Sean		0/3	0			0/2	0/1														18:01
33 BONAGUIDI Pontus	S																				58:16
35 D´ARCY Axel		6/8	75	0/1	0/1		3/3		3/3		2		1	2		3			1		27:38
	S	1/1	100						1/1		1						2	1	2		40:36
40 THOMPSON Konstantinos	S	5/10	50	0/1	0/1	2/4	1/1	1/2	1/1					1	2			1			47:18
42 O'REILLY Sean																					
Team / bench				•	•																
UKUPNO		38/65	58	11/20	1/4	2/8	7/11	4/7	13/15	0/0	12	1	3	13	3	12	2	3	5	0)

Goalkeepers Saves / shots										
#.	Surname and name	Tot.	%	9m	6m	Wing	7m	FB	Brk.	LD
33	BONAGUIDI Pontus	18/53	34	4/8	1/5	4/7	5/19	0/4	4/10	
42	O'REILLY Sean	0/1	0				0/1			
	TOTAL	18/54	33	4/8	1/5	4/7	5/20	0/4	4/10	0/0

Coach: Roman Abramenko

Number of attacks: 76, Efficiency: 50%, Average Duration: 20,0 seconds

Attack by type of defense

	Shots	9m	6m	Wing	TF	E7	E2
On def. 6-0	21/38	11/19	1/4	1/6	9	1	3
On def. 5-1	1/3	0/1	0/0	0/1	1	0	0
On def. 4-2	4/5	0/0	0/0	1/1	3	0	0
On def. press.	1/1	0/0	0/0	0/0	0	0	0
Fastbreak	4/7				0	0	0

Attack with goalkeeper out

		Atta	Reaction				
	Att.	Eff.	Shots	TF	FB	LD	Tot.
GK out (7 on 6)	1	100%	1/1	0	1/1	0/0	1/1
GK out pl. minority	3	0%	0/0	3	0/0	0/0	0/0
GK in	72	51%	37/64	10	3/3	2/2	5/5

GK out attack is counted if one part or whole attack was GK out

Attack with player superiority/minority

		Atta	Reaction				
	Att.	Eff.	Shots	TF	FB	LD	Tot.
Superiority +1	13	31%	4/7	3	0/0	0/0	0/0
Normal	44	61%	27/44	5	4/4	1/1	5/5
Minority -1	15	40%	6/11	3	0/0	1/1	1/1
Minority -2	2	50%	1/2	1	0/0	0/0	0/0

Player superiority counted at the end of attack (in case it changes during attack)

Defense by type

	Total	9m	6m	Wing	Stl.	C7	2m
Def. 6-0	18/37	5/12	4/5	3/7	2	12	4
Def. 4-2	0/1	0/0	0/0	0/0	1	0	1
Def. press.	0/0	0/0	0/0	0/0	0	0	0
Fastbreak	4/4				0	0	0

Defense with opponent goalkeeper out

		Atta	Reaction				
	Att.	Eff.	Shots	TF	FB	LD	Tot.
GK in	75	52%	39/66	16	4/7	0/0	4/7

Defense with player superiority/minority

		Atta	Reaction				
	Att.	Eff.	Shots	TF	FB	LD	Tot.
Minority -2	2	50%	1/2	1	0/0	0/0	0/0
Minority -1	13	69%	9/13	1	0/0	0/0	0/0
Normal	47	49%	23/39	11	4/7	0/0	4/7
Superiority +1	11	55%	6/10	3	0/0	0/0	0/0



Placement Match 9-12



Match Team Statistics Match No. 32

Ireland 38 - 39 India

(14 - 19) (18 - 13) (SO: 6 - 7)

15.6.2019. 12:00 Attendance: 64 Tbilisi Sport Palace

Referees: Thiago Da Silva (BRA) / Daniel Magalhaes (BRA)

Shot distribution by player

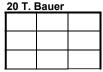
6 B. VanDuyvenoorde							
1/1	0/1						
1/1							
1 post 2 miss.							

8 C. Thiel						
0/1		1/1				
	1/1	5/5				

10 A. Kulesh							
0/1							
2/2							
1 post							

11 C. O'Reilly							
		0/1					
1/2		1/1					

19 J. Krohn Grace			
3/3	1/2	1/1	
1/1		3/4	
2/3		2/2	
2 nost 3 miss			



 22 S. D´Arcy			
	0/1		
0/1			
4			

35 A. D'Arcy			
0/2			
3/3	2/2	1/1	

39 E. Geoghegan		
1/1		

40 K. Thompson			
	1/1	1/1	
0/1		1/1	
1/1			
3 post 1 miss. 1/1 lob			

TOTAL				
4/5	2/5	2/2		
2/7		5/7		
10/12	3/3	9/9		
7 post 7 miss. 1/1 lob				

Saves distribution goalkeepers

33 P. Bonaguidi

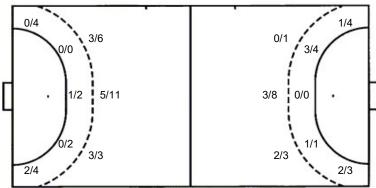
 	ag	a.a.
1/3	0/3	1/4
6/8	1/2	4/5
2/19	1/1	1/10

42 S. O'Reilly			
_			
		0/1	

TOTAL				
1/3	0/3	1/4		
6/8	1/2	4/5		
2/19	1/1	1/11		

Shots by position

ATTACK DEFENSE



7m penalties	7/11
Fastbreak	4/7
Breakthrough	13/15
Long dist.	0/0

7m penalties	15/22
Fastbreak	4/4
Breakthrough	6/14
Long dist.	2/2

Shooting statistics

Position	Goals	Sav.	Miss.	Post	Blk.	Total	%
Back (9m)	11	3	3	3	0	20	55
Line (6m)	1	3	0	0	0	4	25
Wing	2	2	2	2	0	8	25
7m penalties	7	2	0	2	0	11	64
Fastbreak	4	1	2	0	0	7	57
Breakthrough	13	2	0	0	0	15	87
Total	38	13	7	7	0	65	58



Placement Match 9-12



Match Team Statistics Match No. 32

Ireland 38 - 39 India

(14 - 19) (18 - 13) (SO: 6 - 7)

15.6.2019. 12:00 Attendance: 64 Tbilisi Sport Palace

Referees: Thiago Da Silva (BRA) / Daniel Magalhaes (BRA)

India

Players					Goa	ıls / sh	ots					Atta	ck			Def.		Р	ena	Ities		TP
# Surname and name	S	Tot.	%	9m	6m	Wing	7m	FB	Brk.	LD	As.	E7	E2	TF	St.	C7	Blk	YC	2m	RC E	С	IF
1 LUCKY	S																					46:21
2 BHUPENDER		1/4	25				1/3		0/1													12:23
3 SINGH Naveen	S	10/16	63	1/3			8/10		1/3		2	5	4	4							**	54:53
4 HAPPY	S	2/3	67	1/2				1/1			1		1	1		1		1	2			30:05
5 ANKIT	S	7/9	78	1/1		2/3	0/1	2/2	1/1	1/1					2							58:34
6 ASHWANI		2/2	100		1/1		1/1					1		1					1			33:22
7 PATEL Kailash	S	1/4	25			1/4								1								43:26
8 TRIPATHI Manish Kumar																						
9 NAIN Ashok		4/5	80	1/2			3/3				2								1			9:00
10 TINKU	S	4/8	50		2/2			1/1	0/4	1/1	2	3		6	1							58:19
11 SINGH Jasmeet																						
13 SHUBHAM		3/4	75		1/2		2/2					1		1								24:28
15 SINGH Devinder	S	5/11	45	1/4			0/2		4/5			2		2					1			35:30
16 DINESH																						13:39
Team / bench																						
UKUPNO		39/66	59	5/12	4/5	3/7	15/22	4/4	6/14	2/2	7	12	5	16	3	1	0	1	5	0	0	

	Goalkeepers Saves / shots									
#.	Surname and name	Tot.	%	9m	6m	Wing	7m	FB	Brk.	LD
1	LUCKY	9/36	25	2/12	3/4	1/3	0/1	1/5	2/11	
16	DINESH	4/15	27	1/2		1/1	2/8		0/4	
	TOTAL	13/51	25	3/14	3/4	2/4	2/9	1/5	2/15	0/0

Coach: Shivaji Sindhu

Number of attacks: 75, Efficiency: 52%, Average Duration: 59,7 seconds

Attack by type of defense

	Shots	9m	6m	Wing	TF	E 7	E2
On def. 6-0	18/37	5/12	4/5	3/7	15	12	4
On def. 4-2	0/1	0/0	0/0	0/0	1	0	1
On def. press.	0/0	0/0	0/0	0/0	0	0	0
Fastbreak	4/4				0	0	0

Attack with goalkeeper out

		Atta	Reaction				
	Att.	Eff.	Shots	TF	FB	LD	Tot.
GK in	75	52%	39/66	16	4/7	0/0	4/7

GK out attack is counted if one part or whole attack was GK out

Attack with player superiority/minority

		Atta	Reaction				
	Att.	Eff.	Shots	TF	FB	LD	Tot.
Superiority +2	2	50%	1/2	1	0/0	0/0	0/0
Superiority +1	13	69%	9/13	1	0/0	0/0	0/0
Normal	47	49%	23/39	11	4/7	0/0	4/7
Minority -1	11	55%	6/10	3	0/0	0/0	0/0

Player superiority counted at the end of attack (in case it changes during attack)

Defense by type

	Total	9m	6m	Wing	Stl.	C7	2m	
Def. 6-0	21/38	11/19	1/4	1/6	3	1	4	
Def. 5-1	1/3	0/1	0/0	0/1	0	0	1	
Def. 4-2	4/5	0/0	0/0	1/1	0	0	0	
Def. press.	1/1	0/0	0/0	0/0	0	0	0	
Fastbreak	4/7				0	0	0	

Defense with opponent goalkeeper out

		Atta	Reaction				
	Att.	Eff.	Shots	TF	FB	LD	Tot.
GK out (7 on 6)	1	100%	1/1	0	1/1	0/0	1/1
GK in	72	51%	37/64	10	3/3	2/2	5/5

Defense with player superiority/minority

		Atta	Reaction				
	Att.	Eff.	Shots	TF	FB	LD	Tot.
Minority -1	13	31%	4/7	3	0/0	0/0	0/0
Normal	44	61%	27/44	5	4/4	1/1	5/5
Superiority +1	15	40%	6/11	3	0/0	1/1	1/1
Superiority +2	2	50%	1/2	1	0/0	0/0	0/0



Placement Match 9-12



Match Team Statistics Match No. 32

Ireland 38 - 39 India

(14 - 19) (18 - 13) (SO: 6 - 7)

15.6.2019. 12:00 Attendance: 64 Tbilisi Sport Palace

Referees: Thiago Da Silva (BRA) / Daniel Magalhaes (BRA)

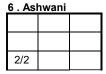
Shot distribution by player

2 Bhupender							
1/1							
0/1							
2 ====							

N. Singh							
1/1		0/1					
1/3		1/1					
3/3		4/4					
post 1	miss. 1 b	lock					

4 . Ha	рру	
		1/1
		1/1
1 miss.		

5 . Ankit							
	1/1	1/1					
	1/1						
3/3		1/1					
1 miss. 0/1 lob							



7 K. Patel					
0/1	1/1				
		0/1			
0/1					

8 M. Inpathi					
	8 M. In	8 M. Inpathi			

9 A. Nain					
1/1		3/3			
1 block					



11 J. Singh				

13 . Shubham				
		0/1		
3/3				

15 D. Singh					
1/1					
0/2	0/1	0/1			
4/4	0/1	0/1			

	TOTAL				
	2/3	3/3	3/4		
	2/8	1/2	1/5		
	17/19	0/1	10/11		
•	3 nost 4 miss 2 block 0/1				

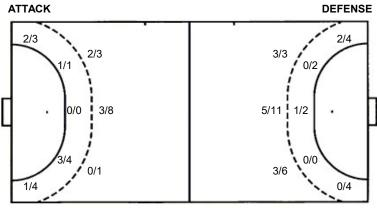
Saves distribution goalkeepers

1. Lucky 0/2 1/5 2/4 4/5 1/4 1/10 0/6

16 . Dinesh					
	1/1				
1/2		1/3			
1/2	0/3	0/3			

TOTAL					
1/5	3/5	0/2			
5/7		2/7			
2/12	0/3	0/9			

Shots by position



7m penalties	15/22	7m penalties	7/1
Fastbreak	4/4	Fastbreak	4/
Breakthrough	6/14	Breakthrough	13/1
Long dist.	2/2	Long dist.	0/0

Shooting statistics

Position	Goals	Sav.	Miss.	Post	Blk.	Total	%
Back (9m)	5	4	1	0	2	12	42
Line (6m)	4	1	0	0	0	5	80
Wing	3	4	0	0	0	7	43
7m penalties	15	5	1	1	0	22	68
Fastbreak	4	0	0	0	0	4	100
Breakthrough	6	4	2	2	0	14	43
Total	37	18	4	3	2	64	58