

Group A



Match Team Statistics Match No. 20

Great Britain 28 - 23 P.R. China

(12 - 12) (16 - 11)

12.6.2019. 12:00 Attendance: 50 Tbilisi Sport Palace

Referees: Mads Hermann (DEN) / Jesper Madsen (DEN)

Great Britain

Players					Goa	ls / sh	ots					Atta	ck			Def.		F	ena	alties	;	TP
# Surname and name	S	Tot.	%	9m	6m	Wing	7m	FB	Brk.	LD	As.	E7	E2	TF	St.	C7	Blk	YC	2m	RC	ВС	IP
1 INSOU Owen	S																					55:26
2 MORLEY Harry		0/1	0				0/1															0:58
3 HOWARD Benjamin																						
4 THOMAS Ryan																						
	S	0/1	0					0/1						1		1	1					37:02
6 WHITE Christopher	S	4/6	67	3/4	1/1		0/1				1	1	1									60:00
8 VENABLES Tobias																						
12 MCCLELLAND Craig																						
13 EDGAR Sebastian	S	12/15	80	1/2		4/5	4/4	3/4			3			1								60:00
14 GREEN Nathanael		4/6	67	2/4		1/1			1/1					6								27:04
15 TYLER Ollie	S	3/4	75		3/4							1	2	1		1	1		2			60:00
18 PAULIN Samuel																	1					
19 DA SILVA Joshua	S	3/5	60	2/3		0/1			1/1		5	2	1	1	1	1						60:00
20 NEGRETE LINDSAY Brian	S	2/5	40		1/1	1/3	0/1				2	3	2	4	1				1			59:30
Team / bench					•	•		•														
UKUPNO		28/43	65	8/13	5/6	6/10	4/7	3/5	2/2	0/0	11	7	6	14	2	3	3	0	3	0	0	

Goalkeepers		Saves / shots									
#. Surname and name	Tot.	%	9m	6m	Wing	7m	FB	Brk.	LD		
1 INSOU Owen	11/34	32	7/13	0/5	3/7	1/3	0/2	0/4			
12 MCCLELLAND Craig											
TOTAL	11/34	32	7/13	0/5	3/7	1/3	0/2	0/4	0/0		

Coach: Ricardo Vasconcelos

Number of attacks: 53, Efficiency: 53%, Average Duration: 35,5 seconds

Attack by type of defense

	Shots	9m	6m	Wing	TF	E 7	E2
On def. 6-0	14/23	4/9	2/3	6/9	11	6	6
On def. 5-1	6/7	4/4	2/2	0/1	2	1	0
On def. 4-2	1/1	0/0	1/1	0/0	1	0	0
Fastbreak	3/5				0	0	0

Attack with goalkeeper out

		Atta	ıck		Reaction			
	Att.	Eff.	Shots	TF	FB	LD	Tot.	
GK out pl. minority	1	0%	0/0	1	0/0	0/0	0/0	
GK in	52	54%	28/43	13	2/2	0/2	2/4	

GK out attack is counted if one part or whole attack was GK out

Attack with player superiority/minority

		Atta	ick		Reaction			
	Att.	Eff.	Shots	TF	FB	LD	Tot.	
Superiority +2	2	50%	1/2	0	0/0	0/0	0/0	
Superiority +1	13	69%	9/13	2	0/0	0/0	0/0	
Normal	33	48%	16/24	11	2/2	0/1	2/3	
Minority -1	4	50%	2/3	1	0/0	0/1	0/1	

Player superiority counted at the end of attack (in case it changes during attack)

Defense by type

	Total	9m	6m	Wing	Stl.	C7	2m
Def. 6-0	5/9	1/4	2/2	0/1	2	2	1
Def. 5-1	14/27	5/16	3/3	4/6	0	1	2
Fastbreak	2/2				0	0	0

Defense with opponent goalkeeper out

		Atta	ack		Reaction			
	Att.	Eff.	Shots	TF	FB	LD	Tot.	
GK in	53	43%	23/43	15	3/5	0/0	3/5	

Defense with player superiority/minority

		Atta	ick		Reaction				
	Att.	Eff.	Shots	TF	FB	LD	Tot.		
Minority -1	5	80%	4/6	0	0/0	0/0	0/0		
Normal	35	43%	15/28	10	2/4	0/0	2/4		
Superiority +1	11	27%	3/6	5	1/1	0/0	1/1		
Superiority +2	2	50%	1/3	0	0/0	0/0	0/0		



Group A



Match Team Statistics Match No. 20

Great Britain 28 - 23 P.R. China

(12 - 12) (16 - 11)

12.6.2019. 12:00 Attendance: 50 Tbilisi Sport Palace

Referees: Mads Hermann (DEN) / Jesper Madsen (DEN)

Shot distribution by player

<u>2 H. N</u>	/lorley		3 B. H	<u>oward</u>	
1 post		-			

<u>В. Н</u>	loward		<u>4 R. T</u>	hon

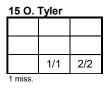
1 R. T	homas	5	5 J. F
			0/1

. Price	6 C. W	/hite		
1				1/2
			2/3	1/1

8 T. Venables			

13 S. Edgar			
2/2			
2/2		1/1	
0/1	2/3	5/5	
1 miss			

14 N.	Green	
		0/1
		2/2
1/1		1/1
1 miss		



18 S. Paulin			

19 J. Da Silva				
	0/1			
1/1		0/1		
1/1		1/1		

20 B. Negrete Lindsay				
1/1	0/1			
0/1		1/1		
1 post				

TOTA	L			
3/3	0/2	0/1		
3/5		5/7		
2/3	5/7	10/10		
2 post 3 miss.				

Saves distribution goalkeepers

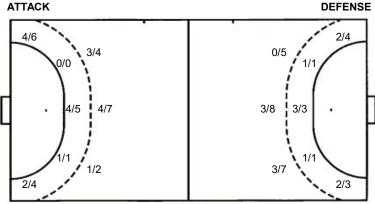
1 O. Insou				
	2/2	0/1		
0/5	1/2	0/3		
1/6	5/6	2/7		

McCle	lland
	McCle

TOTAL				
	2/2	0/1		
0/5	1/2	0/3		
1/6	5/6	2/7		

Shots by position

ATTACK



7m penalties	4/7	7m penalties
Fastbreak	3/5	Fastbreak
Breakthrough	2/2	Breakthrough
Long dist.	0/0	Long dist.

Shooting statistics

Position	Goals	Sav.	Miss.	Post	Blk.	Total	%
Back (9m)	8	3	2	0	0	13	62
Line (6m)	5	0	1	0	0	6	83
Wing	6	3	0	1	0	10	60
7m penalties	4	2	0	1	0	7	57
Fastbreak	3	2	0	0	0	5	60
Breakthrough	2	0	0	0	0	2	100
Total	28	10	3	2	0	43	65

2/3 2/2 4/4 0/2



Group A



Match Team Statistics Match No. 20

Great Britain 28 - 23 P.R. China

(12 - 12) (16 - 11)

12.6.2019. 12:00 Attendance: 50 Tbilisi Sport Palace

Referees: Mads Hermann (DEN) / Jesper Madsen (DEN)

P.R. China

Players					Goa	ıls / sh	ots					Atta	ıck			Def.		Р	ena	Ities	,	TP
# Surname and name	S	Tot.	%	9m	6m	Wing	7m	FB	Brk.	LD	As.	E7	E2	TF	St.	C7	Blk	YC	2m	RC I	ВС	IP
1 HE Xinian																						8:58
3 WANG Penghao																						
5 HE Zheng	S	1/2	50			1/2								1		3			2			60:00
7 ZHAO Wenxuan		1/1	100		1/1									1					1			25:40
8 XIE Qinglong	S	4/4	100		4/4							1	1	2						1		27:56
10 LI Zhaopeng	S	4/7	57	2/5			2/2				4			4					1			39:00
11 GUO Shiwei		1/2	50	0/1					1/1													6:24
12 WANG Quan	S	0/1	0							0/1												51:02
13 WANG Yu																						
	S	6/11	55	3/8		1/1		1/1	1/1		2			6		3						60:00
22 HUANG Peijie		4/7	57			2/4	0/1		2/2		1	1				1						53:37
	S	1/6	17	1/6										1								34:06
97 ZHANG Jianjie		0/1	0							0/1	1	1	2						1			26:13
98 CHEN Xu	S	1/1	100					1/1			1								1			27:04
Team / bench																		1	1			
UKUPNO		23/43	53	6/20	5/5	4/7	2/3	2/2	4/4	0/2	9	3	3	15	0	7	0	1	7	1	0	

	Goalkeepers				Sa	aves/s	hots			
#.	Surname and name	Tot.	%	9m	6m	Wing	7m	FB	Brk.	LD
1	HE Xinian	1/4	25	0/1	0/2	1/1				
12	WANG Quan	9/34	26	3/10	0/3	2/8	2/6	2/5	0/2	
	TOTAL	10/38	26	3/11	0/5	3/9	2/6	2/5	0/2	0/0

Coach: Xinchen Zhu

Number of attacks: 53, Efficiency: 43%, Average Duration: 32,3 seconds

Attack by type of defense

	Shots	9m	6m	Wing	TF	E7	E2
On def. 6-0	5/9	1/4	2/2	0/1	5	2	1
On def. 5-1	14/27	5/16	3/3	4/6	10	1	2
Fastbreak	2/2				0	0	0

Attack with goalkeeper out

		Atta	Reaction				
	Att.	Eff.	Shots	TF	FB	LD	Tot.
GK in	53	43%	23/43	15	3/5	0/0	3/5

GK out attack is counted if one part or whole attack was GK out

Attack with player superiority/minority

		Atta	Reaction				
	Att.	Eff.	Shots	TF	FB	LD	Tot.
Superiority +1	5	80%	4/6	0	0/0	0/0	0/0
Normal	35	43%	15/28	10	2/4	0/0	2/4
Minority -1	11	27%	3/6	5	1/1	0/0	1/1
Minority -2	2	50%	1/3	0	0/0	0/0	0/0

Player superiority counted at the end of attack (in case it changes during attack)

Defense by type

•	.						
	Total	9m	6m	Wing	Stl.	C7	2m
Def. 6-0	14/23	4/9	2/3	6/9	0	6	6
Def. 5-1	6/7	4/4	2/2	0/1	0	1	1
Def. 4-2	1/1	0/0	1/1	0/0	0	0	0
Fastbreak	3/5				0	0	0

Defense with opponent goalkeeper out

		Reaction					
	Att.	Eff.	Shots	TF	FB	LD	Tot.
GK out (7 on 6)	0	0%	0/0	0	0/0	0/0	0/0
GK in	52	54%	28/43	13	2/2	0/2	2/4

Defense with player superiority/minority

		Atta	Reaction				
	Att.	Eff.	Shots	TF	FB	LD	Tot.
Minority -2	2	50%	1/2	0	0/0	0/0	0/0
Minority -1	13	69%	9/13	2	0/0	0/0	0/0
Normal	33	48%	16/24	11	2/2	0/1	2/3
Superiority +1	4	50%	2/3	1	0/0	0/1	0/1



Group A



Match Team Statistics Match No. 20

Great Britain 28 - 23 P.R. China

12.6.2019. 12:00 Attendance: 50

(12 - 12) (16 - 11)

Tbilisi Sport Palace

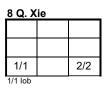
Referees: Mads Hermann (DEN) / Jesper Madsen (DEN)


Shot distribution by player

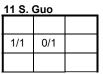
3 P. Wang						

5 Z. He							
	0/1						
1/1							

7 W. Zhao							
	1/1						

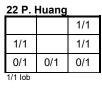


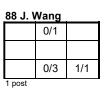




<u>13 Y. Wang</u>									

18 S. Li				
2/2	1/1			
2/2		1/1		
2 post 1 miss. 2 block				







98 X. Chen				
1/1				

TOTAL				
0/2 1/1				
5/5	1/2	3/3		
5/6	1/6	5/7		
3 post 1 miss. 4 block 2/2				

Saves distribution goalkeepers

1 X. He					
		1/2			
	0/2				

12 Q. Wang					
0/3	2/2	1/1			
2/5		1/5			
1/3	2/5	0/10			

TOTAL				
0/3	2/2 1/1			
2/5		2/7		
1/3	2/7	0/10		

Shots by position

ATTACK DEFENSE 2/3 2/4 1/2 3/7 3/3 3/8 4/7 4/5 0/5

7m penalties	2/3	7m penalties	4/7
Fastbreak	2/2	Fastbreak	3/5
Breakthrough	4/4	Breakthrough	2/2
Long dist.	0/2	Long dist.	0/0

Shooting statistics

Position	Goals	Sav.	Miss.	Post	Blk.	Total	%
Back (9m)	6	7	1	3	3	20	30
Line (6m)	5	0	0	0	0	5	100
Wing	4	3	0	0	0	7	57
7m penalties	2	1	0	0	0	3	67
Fastbreak	2	0	0	0	0	2	100
Breakthrough	4	0	0	0	0	4	100
Total	23	11	1	3	3	41	56