

Group B



Match Team Statistics Match No. 16

United States of 44 - 10 Malta America

10.6.2019. 16:00 Attendance: 91 Tbilisi Sport Palace

(24 - 8) (20 - 2)

Referees: Andjelina Kazanegra (MNE) / Jelena Mitrovic (MNE)

United States of America

| Players | | | | | Goa | als / sh | ots | | | | | Atta | ck | | | Def | | F | ena | alties | | TP |
|----------------------|---|-------|-----|-------|-----|----------|-----|------|------|-----|-----|-----------|----|----|-----|-----|-----|----|-----|--------|----|-------|
| # Surname and name | S | Tot. | % | 9m | 6m | Wing | 7m | FB | Brk. | LD | As. | E7 | E2 | TF | St. | C7 | Blk | YC | 2m | RC E | 3C | IP |
| 3 LEE Michael | S | 3/5 | 60 | | | 3/5 | | | | | | | | | 1 | | | | | | | 30:00 |
| 4 BINDERIS Alexander | | 2/2 | 100 | | 2/2 | | | | | | 1 | 1 | 1 | 1 | | | 1 | | | | | 29:49 |
| 7 ZIMBER Sean | S | 5/5 | 100 | 3/3 | | | | | 2/2 | | 5 | | | 2 | | | | | | | | 26:21 |
| 8 INAHARA Greg | S | 4/5 | 80 | 1/1 | | 1/1 | 0/1 | 2/2 | | | 6 | 1 | 1 | | 2 | | | | 1 | | | 58:06 |
| 10 REED Ty | S | 10/13 | 77 | | 1/1 | 5/7 | 2/3 | 2/2 | | | | | | 1 | 1 | 1 | | | | | | 56:37 |
| 11 FOFANA Aboubakar | S | 4/7 | 57 | 4/4 | 0/1 | 0/1 | | 0/1 | | | 5 | | | 2 | | | | 1 | 1 | | | 45:15 |
| 12 INGRAM Rene | | | | | | | | | | | | | | | | | | | | | | |
| 13 SKURUPA Paul | | 3/4 | 75 | 3/4 | | | | | | | | | | | | | | | | | | 2:00 |
| 14 HUETER Ian | | | | | | | | | | | 1 | | | | | | 1 | | | | | 13:34 |
| 15 WEEHLER Sebastian | | 0/1 | 0 | 0/1 | | | | | | | 3 | | | | | 1 | | | 1 | | | 26:37 |
| 17 DONLIN Andrew | S | 7/8 | 88 | 1/2 | 4/4 | | | 1/1 | 1/1 | | 2 | | | | 1 | 1 | 1 | | 1 | | | 46:26 |
| 18 HUETER Patrick | | | | | | | | | | | | 2 | | | | | 1 | | | | | 13:10 |
| 19 BENGOZI Asaf | | 6/9 | 67 | | | 2/4 | | 4/5 | | | 1 | | | | | | | | | | | 30:00 |
| 99 ROBINSON Nicolas | S | | | | | | | | | | 2 | | | 1 | | | | | | | | 42:05 |
| Team / bench | | | | | | | | | | | | | | | | | | | | | | • |
| UKUPNO | | 44/59 | 75 | 12/15 | 7/8 | 11/18 | 2/4 | 9/11 | 3/3 | 0/0 | 26 | 4 | 2 | 7 | 5 | 3 | 4 | 1 | 4 | 0 | 0 | |

| Goalkeepers | | Saves / shots | | | | | | | | | |
|---------------------|-------|---------------|-------|-----|------|-----|-----|------|-----|--|--|
| #. Surname and name | Tot. | % | 9m | 6m | Wing | 7m | FB | Brk. | ΓD | | |
| 12 INGRAM Rene | | | | | | | | | | | |
| 99 ROBINSON Nicolas | 20/29 | 69 | 10/12 | 2/3 | 5/7 | 0/3 | 1/1 | 1/2 | 1/1 | | |
| TOTAL | 20/29 | 69 | 10/12 | 2/3 | 5/7 | 0/3 | 1/1 | 1/2 | 1/1 | | |

Coach: Robert Hedin

Number of attacks: 64, Efficiency: 69%, Average Duration: 18,1 seconds

Attack by type of defense

| | Shots | 9m | 6m | Wing | TF | E7 | E2 |
|-------------|-------|-------|-----|-------|----|----|----|
| On def. 6-0 | 33/44 | 12/15 | 7/8 | 11/18 | 7 | 4 | 2 |
| Fastbreak | 9/11 | | | | 0 | 0 | 0 |

Attack with goalkeeper out

| | | Atta | Reaction | | | | |
|---------------------|------|------|----------|----|-----|-----|------|
| | Att. | Eff. | Shots | TF | FB | LD | Tot. |
| GK out (7 on 6) | 2 | 100% | 2/2 | 0 | 0/0 | 0/0 | 0/0 |
| GK out pl. minority | 3 | 100% | 3/3 | 0 | 0/0 | 0/0 | 0/0 |
| GK in | 59 | 66% | 39/54 | 7 | 0/1 | 1/2 | 1/3 |

GK out attack is counted if one part or whole attack was GK out

Attack with player superiority/minority

| | | Atta | Reaction | | | | |
|----------------|------|------|----------|----|-----|-----|------|
| | Att. | Eff. | Shots | TF | FB | LD | Tot. |
| Superiority +1 | 4 | 50% | 2/4 | 1 | 0/0 | 0/0 | 0/0 |
| Normal | 52 | 67% | 35/47 | 6 | 0/0 | 1/2 | 1/2 |
| Minority -1 | 8 | 88% | 7/8 | 0 | 0/1 | 0/0 | 0/1 |

Player superiority counted at the end of attack (in case it changes during attack)

Defense by type

| | Total | 9m | 6m | Wing | Stl. | C 7 | 2m |
|-----------|-------|------|-----|------|------|------------|----|
| Def. 6-0 | 4/17 | 2/13 | 1/2 | 1/2 | 4 | 0 | 1 |
| Def. 5-1 | 1/20 | 0/10 | 0/2 | 1/6 | 1 | 3 | 3 |
| Def. 4-2 | 1/3 | 0/1 | 0/0 | 0/1 | 0 | 0 | 0 |
| Fastbreak | 0/1 | | | | 0 | 0 | 0 |

Defense with opponent goalkeeper out

| | | Reaction | | | | | |
|-------|------|----------|-------|----|------|-----|------|
| | Att. | Eff. | Shots | TF | FB | LD | Tot. |
| GK in | 65 | 15% | 10/46 | 20 | 9/11 | 0/0 | 9/11 |

Defense with player superiority/minority

| | | Atta | Reaction | | | | |
|----------------|------|------|----------|----|-----|-----|------|
| | Att. | Eff. | Shots | TF | FB | LD | Tot. |
| Minority -1 | 10 | 20% | 2/5 | 5 | 1/1 | 0/0 | 1/1 |
| Normal | 52 | 15% | 8/38 | 15 | 7/9 | 0/0 | 7/9 |
| Superiority +1 | 3 | 0% | 0/3 | 0 | 1/1 | 0/0 | 1/1 |



Group B



Match Team Statistics Match No. 16

United States of 44 - 10 Malta **America**

Attendance: 91 Tbilisi Sport Palace

10.6.2019. 16:00

Referees: Andjelina Kazanegra (MNE) / Jelena Mitrovic (MNE)

Shot distribution by player

| 3 M. Lee | | | | | | | | |
|----------|-----|-----|--|--|--|--|--|--|
| | | | | | | | | |
| 0/1 | 1/1 | | | | | | | |
| 1/1 | | 1/1 | | | | | | |
| 1 miss. | | | | | | | | |

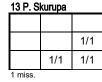
| 7 S. Zimber | | | | | | |
|-------------|--|-----|--|--|--|--|
| | | 1/1 | | | | |
| | | 2/2 | | | | |
| 1/1 | | 1/1 | | | | |
| | | | | | | |

| 3 | 8 G. Inahara | | | | | | |
|---|--------------|--|--|--|--|--|--|
| Ī | 1/1 | | | | | | |
| Ī | 2/3 | | | | | | |
| | 1/1 | | | | | | |

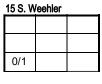
(24 - 8) (20 - 2)

| 10 T. Reed | | | | | | | | |
|------------|-----------|-----|--|--|--|--|--|--|
| 2/2 | 2/2 | | | | | | | |
| | | 3/3 | | | | | | |
| 1/2 | | 1/1 | | | | | | |
| 1 post 1 | miss. 1/1 | lob | | | | | | |

| | 11 A. Fotana | | | | | | | | |
|---|--------------|-----|-----|--|--|--|--|--|--|
| | | | | | | | | | |
| | 1/1 | | 2/3 | | | | | | |
| | 1/1 | 0/1 | 0/1 | | | | | | |
| • | | | | | | | | | |



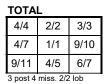
| 14 I. Hueter | | | | | | |
|--------------|--|--|--|--|--|--|
| | | | | | | |
| | | | | | | |
| | | | | | | |



| 17 A. Donlin | | | | | | | |
|--------------|-----|-----|--|--|--|--|--|
| | | 1/1 | | | | | |
| 1/2 | | 1/1 | | | | | |
| 2/2 | 2/2 | | | | | | |

| 18 P. Hueter | | | | | | |
|--------------|--|--|--|--|--|--|
| | | | | | | |
| | | | | | | |
| | | | | | | |

| 19 A. Bengozi | | | | | | |
|------------------------|--|-----|--|--|--|--|
| 1/1 | | 1/1 | | | | |
| | | | | | | |
| 1/1 | | 2/2 | | | | |
| 2 post 1 miss. 1/1 lob | | | | | | |



Saves distribution goalkeepers

| 12 R. Ingram | | | | | | |
|--------------|--|--|--|--|--|--|
| | | | | | | |
| | | | | | | |
| | | | | | | |

| 99 N. Robinson | | | | | | | | | |
|----------------|-----|-----|--|--|--|--|--|--|--|
| | 2/2 | | | | | | | | |
| 2/2 | 4/4 | 4/9 | | | | | | | |
| 3/4 | 3/4 | 2/4 | | | | | | | |

| TOTAL | | | | | | |
|-------|-----|-----|--|--|--|--|
| | 2/2 | | | | | |
| 2/2 | 4/4 | 4/9 | | | | |
| 3/4 | 3/4 | 2/4 | | | | |

Shots by position

ATTACK DEFENSE 6/9 1/6 4/6 5/6 1/15 0/1 3/3 0/3 5/9 1/1

| 7m penalties | 2/4 | 7m penalties |
|--------------|------|--------------|
| Fastbreak | 9/11 | Fastbreak |
| Breakthrough | 3/3 | Breakthrough |
| Long dist. | 0/0 | Long dist. |

Shooting statistics

| Position | Goals | Sav. | Miss. | Post | Blk. | Total | % | |
|--------------|-------|------|-------|------|------|-------|-----|--|
| Back (9m) | 12 | 2 | 1 | 0 | 0 | 15 | 80 | |
| Line (6m) | 7 | 1 | 0 | 0 | 0 | 8 | 88 | |
| Wing | 11 | 3 | 1 | 3 | 0 | 18 | 61 | |
| 7m penalties | 2 | 1 | 1 0 | | 0 | 4 | 50 | |
| Fastbreak | 9 | 1 | 1 | 0 | 0 | 11 | 82 | |
| Breakthrough | 3 | 0 | 0 | 0 | 0 | 3 | 100 | |
| Total | 44 | 8 | 4 | 3 | 0 | 59 | 75 | |

Assists

Yellow cards

3/3

0/1

1/3 1/2



Group B



Match Team Statistics Match No. 16

United States of 44 - 10 Malta America

10.6.2019. 16:00 Attendance: 91 Tbilisi Sport Palace

(24 - 8)(20 - 2)

Referees: Andjelina Kazanegra (MNE) / Jelena Mitrovic (MNE)

Malta

| Players | | Goals / shots | | | | | Attack | | | | | Def. | | Penalties | | | | TP | | | | |
|------------------------|---|---------------|-----|------|-----|------|--------|-----|------|-----|-----|-----------|----|-----------|-----|-----------|-----|----|----|------|-----|-------|
| # Surname and name | S | Tot. | % | 9m | 6m | Wing | 7m | FB | Brk. | LD | As. | E7 | E2 | TF | St. | C7 | Blk | YC | 2m | RC B | С | IP |
| 1 CARUANA Jean Paul | | | | | | | | | | | | | | | | | | | | | 1 | 21:31 |
| 2 DAVID Fenech | | 1/1 | 100 | | | | | | 1/1 | | | 1 | 1 | 1 | | | | | | | T | |
| 3 AZZOPARDI Matthias | S | 0/2 | 0 | 0/1 | | 0/1 | | | | | 1 | | | 3 | | | | | | | - (| 60:00 |
| 4 CARUANA Matthias | | 0/2 | 0 | 0/1 | | 0/1 | | | | | | | 1 | 1 | | 2 | | | | | Π. | 17:18 |
| 5 HARRISON Liam | S | 5/13 | 38 | 1/7 | 0/1 | | 3/3 | | 0/1 | 1/1 | | 1 | 1 | 3 | | 1 | | | 1 | | - (| 60:00 |
| 8 CIAPPARA Raoul | | 0/4 | 0 | 0/3 | | 0/1 | | | | | | | | 2 | | | | | | | | |
| 9 NAUDI Peter | | | | | | | | | | | | | | | | | | | | | | |
| | S | 1/5 | 20 | 1/4 | | | | | 0/1 | | 2 | | | 2 | | | | | | | - | 60:00 |
| 11 SEIFRET Jacques | S | 0/6 | 0 | 0/6 | | | | | | | | | | 5 | | | | | | | T | 60:00 |
| 12 GALEA Reece Hendrix | S | 0/1 | 0 | | | | | | | 0/1 | | | | | | | | | | | T: | 25:37 |
| 13 SCICLUNA Jeremy | S | 2/8 | 25 | 0/1 | | 2/6 | | 0/1 | | | | | | 2 | | | | | | | 1 | 60:00 |
| 16 GAUCI Daniel | | | | | | | | | | | | | | | | | | | | | Τ. | 12:52 |
| 17 FENECH Jeremy | S | 1/4 | 25 | 0/1 | 1/3 | | | | | | | 1 | 1 | 1 | | 1 | | | 1 | | 7 | 42:42 |
| Team / bench | | | | | | | | | | | | | | | | | | | | | Ī | |
| UKUPNO | | 10/46 | 22 | 2/24 | 1/4 | 2/9 | 3/3 | 0/1 | 1/3 | 1/2 | 3 | 3 | 4 | 20 | 0 | 4 | 0 | 0 | 2 | 0 | 0 | |

| | Goalkeepers | | | | Sa | ves / s | hots | | | |
|----|---------------------|------|----|------|-----|---------|------|------|------|-----|
| #. | Surname and name | Tot. | % | 9m | 6m | Wing | 7m | FB | Brk. | LD |
| 1 | CARUANA Jean Paul | 5/18 | 28 | 2/4 | 1/4 | 2/7 | 0/1 | 0/2 | | |
| 12 | GALEA Reece Hendrix | 2/24 | 8 | 0/8 | 0/4 | 1/5 | | 1/4 | 0/3 | |
| 16 | GAUCI Daniel | 1/10 | 10 | 0/2 | | 0/2 | 1/2 | 0/4 | | |
| | TOTAL | 8/52 | 15 | 2/14 | 1/8 | 3/14 | 1/3 | 2/10 | 0/3 | 0/0 |

Coach: Joseph Tanti

Number of attacks: 65, Efficiency: 15%, Average Duration: 37,6 seconds

Attack by type of defense

| | Shots | 9m | 6m | Wing | TF | E7 | E2 |
|-------------|-------|------|-----|------|----|----|----|
| On def. 6-0 | 4/17 | 2/13 | 1/2 | 1/2 | 9 | 0 | 1 |
| On def. 5-1 | 1/20 | 0/10 | 0/2 | 1/6 | 9 | 3 | 3 |
| On def. 4-2 | 1/3 | 0/1 | 0/0 | 0/1 | 2 | 0 | 0 |
| Fastbreak | 0/1 | | | | 0 | 0 | 0 |

Attack with goalkeeper out

| | Attack | | | | Reaction | | |
|-------|--------------------|-----|-------|----|----------|-----|------|
| | Att. Eff. Shots TF | | | | FB | LD | Tot. |
| GK in | 65 | 15% | 10/46 | 20 | 9/11 | 0/0 | 9/11 |

GK out attack is counted if one part or whole attack was GK out

Attack with player superiority/minority

| | | Atta | Reaction | | | | |
|----------------|------|------|----------|----|-----|-----|------|
| | Att. | Eff. | Shots | TF | FB | LD | Tot. |
| Superiority +1 | 10 | 20% | 2/5 | 5 | 1/1 | 0/0 | 1/1 |
| Normal | 52 | 15% | 8/38 | 15 | 7/9 | 0/0 | 7/9 |
| Minority -1 | 3 | 0% | 0/3 | 0 | 1/1 | 0/0 | 1/1 |

Player superiority counted at the end of attack (in case it changes during attack)

Defense by type

| | Total | 9m | 6m | Wing | Stl. | C7 | 2m |
|-----------|-------|-------|-----|-------|------|-----------|----|
| Def. 6-0 | 33/44 | 12/15 | 7/8 | 11/18 | 0 | 4 | 2 |
| Fastbreak | 9/11 | | | | 0 | 0 | 0 |

Defense with opponent goalkeeper out

| | | Atta | Reaction | | | | |
|-------------------|----------------|------|----------|----|-----|-----|------|
| | Att. | Eff. | Shots | TF | FB | LD | Tot. |
| GK out (7 on 6) | 2 | 100% | 2/2 | 0 | 0/0 | 0/0 | 0/0 |
| GK out pl. super. | 3 | 100% | 3/3 | 0 | 0/0 | 0/0 | 0/0 |
| GK in | 59 66% 39/54 7 | | | | 0/1 | 1/2 | 1/3 |

Defense with player superiority/minority

| | Attack | | | | Reaction | | | |
|----------------|--------|------|-------|----|----------|-----|------|--|
| | Att. | Eff. | Shots | TF | FB | LD | Tot. | |
| Minority -1 | 4 | 50% | 2/4 | 1 | 0/0 | 0/0 | 0/0 | |
| Normal | 52 | 67% | 35/47 | 6 | 0/0 | 1/2 | 1/2 | |
| Superiority +1 | 8 | 88% | 7/8 | 0 | 0/1 | 0/0 | 0/1 | |



Group B



1/1

Match Team Statistics Match No. 16

United States of 44 - 10 Malta **America**

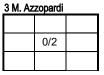
10.6.2019. 16:00 Attendance: 91 Tbilisi Sport Palace

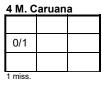
(24 - 8)(20 - 2)

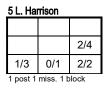
Referees: Andjelina Kazanegra (MNE) / Jelena Mitrovic (MNE)

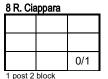
Shot distribution by player

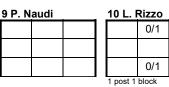
| 2 F. David | | | | | | |
|------------|--|-----|--|--|--|--|
| | | | | | | |
| | | 1/1 | | | | |
| | | | | | | |






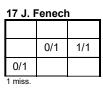






| 11 J. Seifret | | | | | |
|---------------|-----|-----|--|--|--|
| | 0/1 | | | | |
| | | | | | |
| | | 0/1 | | | |
| 1 mino | • | | | | |





| TOTAL | | | | | | |
|--------------------------------|-----|-----|--|--|--|--|
| | 0/2 | | | | | |
| 0/2 | 0/3 | 5/9 | | | | |
| 1/4 | 1/4 | 2/4 | | | | |
| 3 post 9 miss. 4 block 1/1 lob | | | | | | |

Saves distribution goalkeepers

| 1 J. Caruana | | | | | | |
|--------------|-----|-----|--|--|--|--|
| 0/2 | 0/2 | 0/1 | | | | |
| 2/3 | | 0/4 | | | | |
| 2/3 | 1/2 | 0/1 | | | | |

| 12 R. Galea | | | | | | | |
|-------------|-----|-----|------|--|--|--|--|
| | 0/1 | | 0/2 | | | | |
| | 0/2 | 0/1 | 1/4 | | | | |
| | 0/7 | 0/2 | 1/4 | | | | |
| | | | -, . | | | | |

| 16 D. Gauci | | | | | |
|-------------|-----|-----|--|--|--|
| 0/1 | | | | | |
| 1/2 | | 0/2 | | | |
| 0/1 | 0/1 | 0/2 | | | |

| TOTAL | | | | | | |
|-------|-----|------|--|--|--|--|
| 0/4 | 0/2 | 0/3 | | | | |
| 3/7 | 0/1 | 1/10 | | | | |
| 2/11 | 1/5 | 1/7 | | | | |

Shots by position

ATTACK DEFENSE 1/1 5/9 0/3 3/3 0/1 1/15 5/6 4/4

| 7m penalties | 3/3 | 7m penalties | 2/4 | | |
|--------------|-----|--------------|------|--|--|
| Fastbreak | 0/1 | Fastbreak | 9/11 | | |
| Breakthrough | 1/3 | Breakthrough | 3/3 | | |
| Long dist. | 1/2 | Long dist. | 0/0 | | |
| | | | | | |

Shooting statistics

| Position | Goals | Sav. | Miss. | Post | Blk. | Total | % |
|--------------|-------|------|-------|------|------|-------|-----|
| Back (9m) | 2 | 10 | 6 | 2 | 4 | 24 | 8 |
| Line (6m) | 1 | 2 | 1 | 0 | 0 | 4 | 25 |
| Wing | 2 | 5 | 2 | 0 | 0 | 9 | 22 |
| 7m penalties | 3 | 0 | 0 | 0 | 0 | 3 | 100 |
| Fastbreak | 0 | 1 | 0 | 0 | 0 | 1 | 0 |
| Breakthrough | 1 | 1 | 0 | 1 | 0 | 3 | 33 |
| Total | 9 | 19 | 9 | 3 | 4 | 44 | 20 |

Assists