

Group A



Match Team Statistics Match No. 1

Colombia 25 - 28 China

(10 - 10) (15 - 18)

8.6.2019. 10:00 Attendance: 150 Tbilisi Sport Palace

Referees: Konstantin Ershov (RUS) / Anton Pavliukov (RUS)

Colombia

Players					Goa	ıls / sh	ots					Atta	ck			Def.		F	ena	Ilties		TP
# Surname and name	S	Tot.	%	9m	6m	Wing	7m	FB	Brk.	LD	As.	E7	E2	TF	St.	C7	Blk	YC	2m	RC E	С	IF
1 VILLA ARANGO Julian Alberto	S																					59:48
3 GONZALEZ CASTANO Daniel Esteban	S	0/1	0						0/1					2								38:59
4 ROMERO DIAZ William	S	0/2	0			0/2								1								51:01
5 MOSQUERA MAYO Santiago	S	6/11	55	5/9			0/1		1/1		1		1	3		1		1				48:55
6 CAICEDO GOMEZ Anderson														1					1			13:06
7 BERMEJO NUNEZ Sergio Andres	S	3/5	60	1/3			2/2										1					34:25
8 RAMIREZ ESCOBAR Juan Pablo		5/5	100		1/1				4/4		1	2	2	1								38:39
9 RESTREPO LAMIRAULT Sebastian	S	10/15	67	2/5	1/1		1/1	1/1	5/7		2		2	3	1	1	1					46:10
10 HURTADO VERGARA Jesus		0/2	0		0/2							1	3			1	1		1			35:52
11 CARDONA RESTREPO Cristian Esteban		1/4	25			1/4																30:00
13 ALVAREZ ARANGO Carlos Daniel	S											1				3	2	1	2			22:53
14 GARCIA JIMENEZ David Mauricio																						
15 BEDOYA RIVERA Santiago																						
16 LOPEZ VELEZ Santiago																						0:12
Team / bench														2								
UKUPNO		25/45	56	8/17	2/4	1/6	3/4	1/1	10/13	0/0	4	4	8	13	1	6	5	2	4	0	0	

	Goalkeepers			Saves / shots								
#.	Surname and name	Tot.	%	9m	6m	Wing	7m	FB	Brk.	LD		
1	VILLA ARANGO Julian Alberto	8/35	23	5/18	0/2	2/4	0/3	0/1	1/7			
16	LOPEZ VELEZ Santiago	0/1	0				0/1					
	TOTAL	8/36	22	5/18	0/2	2/4	0/4	0/1	1/7	0/0		

Coach: Fernando Gonzalez Gutierrez

Number of attacks: 56, Efficiency: 45%, Average Duration: 32,3 seconds

Attack by type of defense

	Shots	9m	6m	Wing	TF	E7	E2
On def. 6-0	18/37	8/17	1/3	1/6	12	4	7
On def. 5-1	2/2	0/0	1/1	0/0	0	0	1
On def. 4-2	1/1	0/0	0/0	0/0	1	0	0
Fastbreak	1/1				0	0	0

Attack with goalkeeper out

	Attack				Reaction			
	Att.	Eff.	Shots	TF	FB	LD	Tot.	
GK in	56	45%	25/45	13	1/1	0/0	1/1	

GK out attack is counted if one part or whole attack was GK out

Attack with player superiority/minority

		Atta	ack		Reaction			
	Att.	Eff.	Shots	TF	FB	LD	Tot.	
Superiority +2	1	0%	0/0	1	0/0	0/0	0/0	
Superiority +1	20	65%	13/20	2	1/1	0/0	1/1	
Normal	21	29%	6/17	6	0/0	0/0	0/0	
Minority -1	8	38%	3/4	2	0/0	0/0	0/0	

Player superiority counted at the end of attack (in case it changes during attack)

Defense by type

	- 7 1 · ·						
	Total	9m	6m	Wing	Stl.	C7	2m
Def. 6-0	13/23	8/17	0/0	1/2	0	2	0
Def. 5-1	2/4	1/3	1/1	0/0	0	1	2
Def. 4-2	8/12	4/6	1/1	1/2	1	3	2
Fastbreak	1/1				0	0	0

Defense with opponent goalkeeper out

	Attack				Reaction			
	Att.	Eff.	Shots	TF	FB	LD	Tot.	
GK in	57	49%	28/45	12	1/1	0/0	1/1	

Defense with player superiority/minority

		-							
		Atta	ack		Reaction				
	Att.	Eff.	Shots	TF	FB	LD	Tot.		
Minority -1	11	45%	5/7	2	0/0	0/0	0/0		
Normal	22	45%	10/16	6	0/0	0/0	0/0		
Superiority +1	16	63%	10/16	1	1/1	0/0	1/1		
Superiority +2	2	0%	0/0	2	0/0	0/0	0/0		



Group A



Match Team Statistics Match No. 1

Colombia 25 - 28 China

(10 - 10) (15 - 18)

8.6.2019. 10:00 Attendance: 150 Tbilisi Sport Palace

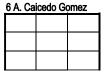
Referees: Konstantin Ershov (RUS) / Anton Pavliukov (RUS)

Shot distribution by player

3 D. Gonzalez Castano							
0/1							
l							

4 W. Ro	4 W. Romero Diaz						
0/1	0/1						

5 S. Mo	5 S. Mosquera Mayo						
1/1							
1/1							
3/3		1/1					
1 post 3	miss. 1 b	lock					



7 S. Be	7 S. Bermejo Nunez					
1/2		1/1				
1/1						
1 post						

3/3
1/1

<u>9 S. Re</u>	strepo L	.amiraul
0/3		0/1
		2/2
4/4		4/4
0/1 lob		

10 J. Hurtado Vergara								
0/1	0/1							



13 C. Alvarez Arango								

14 D. Garcia Jimenez							

15 S. B	edoya R	ivera
_		

TOTAL								
1/5		0/1						
3/5	0/2	7/8						
8/8		6/6						
4 post 4	miss. 1 b	lock 0/1						

Saves distribution goalkeepers

1 J. Villa Arango

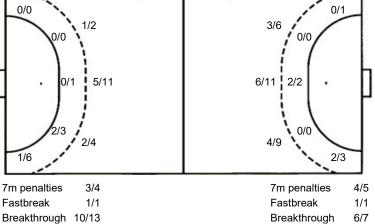
1/1		0/2
3/4	2/2	2/5
0/12		0/8

16 S. I	Lopez	Velez
		0/1

TOTAL									
1/1		0/3							
3/4	2/2	2/5							
0/12		0/8							

Shots by position

ATTACK DEFENSE 0/0



Shooting statistics

Position	Goals	Sav.	Miss.	Post	Blk.	Total	%
Back (9m)	8	4	3	1	1	17	47
Line (6m)	2 2		0	0	0	4	50
Wing	1	2	1	2	0	6	17
7m penalties	3	0	0	1	0	4	75
Fastbreak	1	0	0	0	0	1	100
Breakthrough	10	3	0	0	0	13	77
Total	25	11	4	4	1	45	56

Long dist.

0/0

Long dist.

0/0



Group A



Match Team Statistics Match No. 1

Colombia 25 - 28 China

(10 - 10) (15 - 18)

8.6.2019. 10:00 Attendance: 150 Tbilisi Sport Palace

Referees: Konstantin Ershov (RUS) / Anton Pavliukov (RUS)

China

Players			Goals / shots			Goals / shots Attack Def.					P		TP									
# Surname and name	S	Tot.	%	9m	6m	Wing	7m	FB	Brk.	LD	As.	E7	E2	TF	St.	C7	Blk	YC	2m	RC E	C	IF
1 HE Xinian																						38:50
3 WANG Penghao																						
5 HE Zheng	S	2/4	50	0/1		2/3																60:00
7 ZHAO Wenxuan												1							2			13:47
8 XIE Qinglong		1/1	100		1/1						1	1	1	4			1		2			46:33
10 LI Zhaopeng	S	8/10	80	5/7	1/1				2/2		2					2						48:19
11 GUO Shiwei	S	2/5	40	2/4					0/1		1			1								16:23
12 WANG Quan	S																					21:10
13 WANG Yu																						
18 LI Shuang	S	4/8	50	1/5					3/3			2	1	3		1		1	2			56:45
22 HUANG Peijie	S	5/7	71			0/1	4/5	1/1			1			2		1		1	1			60:00
44 WANG Xiaoqi																						
88 WANG Juncheng	S	6/10	60	5/9					1/1		1	1	1						1			36:34
98 CHEN Xu											1	1		2					1			21:39
Team / bench																						
UKUPNO		28/45	62	13/26	2/2	2/4	4/5	1/1	6/7	0/0	7	6	3	12	0	4	1	2	9	0	0	

	Goalkeepers Saves / shots									
#.	Surname and name	Tot.	%	9m	6m	Wing	7m	FB	Brk.	LD
1	HE Xinian	6/25	24	1/6	2/3	1/2	0/3	0/1	2/10	
12	WANG Quan	5/11	45	3/6	0/1	1/1			1/3	
	TOTAL	11/36	31	4/12	2/4	2/3	0/3	0/1	3/13	0/0

Coach: Xinchen Zhu

Number of attacks: 57, Efficiency: 49%, Average Duration: 31,5 seconds

Attack by type of defense

	Shots	9m	6m	Wing	TF	E7	E2
On def. 6-0	13/23	8/17	0/0	1/2	10	2	0
On def. 5-1	2/4	1/3	1/1	0/0	0	1	1
On def. 4-2	8/12	4/6	1/1	1/2	2	3	2
Fastbreak	1/1				0	0	0

Attack with goalkeeper out

	Attack				Reaction		
	Att. Eff. Shots TF			FB	LD	Tot.	
GK in	57	49%	28/45	12	1/1	0/0	1/1

GK out attack is counted if one part or whole attack was GK out

Attack with player superiority/minority

		Attack				Reaction		
	Att.	Att. Eff. Shots TF			FB	LD	Tot.	
Superiority +1	11	45%	5/7	2	0/0	0/0	0/0	
Normal	22	45%	10/16	6	0/0	0/0	0/0	
Minority -1	16	63%	10/16	1	1/1	0/0	1/1	
Minority -2	2	0%	0/0	2	0/0	0/0	0/0	

Player superiority counted at the end of attack (in case it changes during attack)

Defense by type

•	• •						
	Total	9m	6m	Wing	Stl.	C7	2m
Def. 6-0	18/37	8/17	1/3	1/6	0	4	8
Def. 5-1	2/2	0/0	1/1	0/0	0	0	1
Def. 4-2	1/1	0/0	0/0	0/0	0	0	0
Fastbreak	1/1				0	0	0

Defense with opponent goalkeeper out

	Attack				Reaction		
	Att. Eff. Shots TF				FB	LD	Tot.
GK in	56	45%	25/45	13	1/1	0/0	1/1

Defense with player superiority/minority

		Attack				Reaction		
	Att.	Att. Eff. Shots TF			FB	LD	Tot.	
Minority -2	1	0%	0/0	1	0/0	0/0	0/0	
Minority -1	20	65%	13/20	2	1/1	0/0	1/1	
Normal	21	29%	6/17	6	0/0	0/0	0/0	
Superiority +1	8	38%	3/4	2	0/0	0/0	0/0	



Group A



Match Team Statistics Match No. 1

Colombia 25 - 28 China

(10 - 10) (15 - 18)

8.6.2019. 10:00 Attendance: 150 Tbilisi Sport Palace

Referees: Konstantin Ershov (RUS) / Anton Pavliukov (RUS)

Shot distribution by player

3 P. Wang	5 Z. He	7 W. Zhao	8 Q. Xie	10 Z. Li	11 S. Guo	13 Y. Wang
	0/1					
	0/1			2/2	0/1	
	1/1 1/1		1/1	3/3 3/3 1 miss. 1 block	2/2 2 block	
18 S. Li	22 P. Huang	44 X. Wang	88 J. Wang	98 X. Chen	TOTAL	_
	2/2		1/1		0/1 3/3	

10 J. LI							
1/1	0/2	0/1					
2/2		1/1					
1 miss.							





88 J. Wang						
		1/1				
0/1		1/1				
3/3 1/1						
1 miss. 2 block						



TOTAL						
0/1		3/3				
1/4	0/2	3/5				
12/12 8/8						
1 post 3 miss. 5 block 1/1						

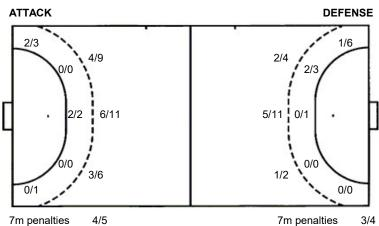
Saves distribution goalkeepers

1 X. He						
		1/1				
1/4	2/2	1/7				
0/6		0/4				

12 Q. Wang					
4/5					
1/1		0/1			
0/2		0/2			

TOTAL						
4/5		1/1				
2/5	2/2	1/8				
0/8		0/6				

Shots by position



7m penalties	4/5	7m penalties	3/4
Fastbreak	1/1	Fastbreak	1/1
Breakthrough	6/7	Breakthrough	10/13
Long dist.	0/0	Long dist.	0/0

Shooting statistics

Position	Goals	Sav.	Miss.	Post	Blk.	Total	%
Back (9m)	13	5	3	0	5	26	50
Line (6m)	2	0	0	0	0	2	100
Wing	2	2	0	0	0	4	50
7m penalties	4	0	0	1	0	5	80
Fastbreak	1	0	0	0	0	1	100
Breakthrough	6	1	0	0	0	7	86
Total	28	8	3	1	5	45	62